1974 CLEVELAND BROWNS



Media Guide

1974 SCHEDULE

PRE-SEASON

DATE		San Sal
DATE	OPPONENT	TIME
Fri., Aug. 2	at Los Angeles Rams	8:00 P.M.
MON., AUG. 12	SAN FRANCISCO 49ERS	8:00 P.M.
Sat., Aug. 17	Baltimore Colts at Tampa	8:00 P.M.
SAT., AUG. 24	WASHINGTON REDSKINS	8:00 P.M.
Sun., Sept. 1	Cincinnati Bengals	
	at Columbus	2:00 P.M.
Sat., Sept. 7	at Detroit Lions	8:00 P.M.

REGULAR SEASON

F	REGULAR SEASON	
Sun., Sept. 15	at Cincinnati Bengals	1:00 P.M.
SUN., SEPT. 22	HOUSTON OILERS	1:00 P.M.
Sun., Sept. 29	at St. Louis Cardinals	1:00 P.M.
SUN., OCT. 6	OAKLAND RAIDERS	1:00 P.M.
SUN., OCT. 13	CINCINNATI BENGALS	1:00 P.M.
Sun., Oct. 20	at Pittsburgh Steelers	1:00 P.M.
SUN., OCT. 27	DENVER BRONCOS	1:00 P.M.
Sun., Nov. 3	at San Diego Chargers	1:00 P.M.
Sun., Nov. 10	at New England Patriots	1:00 P.M.
SUN., NOV. 17	PITTSBURGH STEELERS	1:00 P.M.
SUN., NOV. 24	BUFFALO BILLS	1:00 P.M.
SUN., DEC. 1	SAN FRANCISCO 49ERS	1:00 P.M.
Sat., Dec. 7	at Dallas Cowboys	3:00 P.M.
Sun., Dec. 15	at Houston Oilers	1:00 P.M.
Home Games Are Ca	pitalized All Tin	nes Are Local

HOME FIELD: Cleveland Municipal Stadium (Seating Capacity 79,282)
HOME PRACTICE FIELD: Baldwin-Wallace College, Berea, Ohio
CLUB COLORS: Brown, Orange and White
TRAINING CAMP: Hiram College, Hiram, Ohio 44234 (23d Year)
TRAINING CAMP PHONE No.: 216-569-3232

CLEVELAND BROWNS FOOTBALL CLUB

Tower B, Cleveland Stadium, Cleveland, Ohio 44114 Phone: 216-696-5555

PRESS INFORMATION—All requests should be directed to NATE WALLACK: Public Relations Director, Cleveland Browns, Cleveland Stadium, Cleveland, Ohio 44114

ORGANIZATIONAL ROSTER

OFFICERS

ARTHUR B. MODELL	.President & Treasurer
HAROLD SAUERBREI	Vice-President
RICHARD S. COLE	Vice-President
ROBERT D. GRIES	Vice-President
BOB NUSSBAUMER	Vice-President
NATE WALLACK	
JAMES H. BERICK	Secretary
ROBERT E. FRISCH	Assistant Secretary

ADMINISTRATIVE STAFF
ARTHUR B. MODELL
BOB NUSSBAUMER
NATE WALLACKVice-President & Director of Public Relations
ED UHASPublicity Manager & Assistant to President
BEN FLIEGERBusiness Manager
GORDON HELMSController
JIM SULLIVANTicket Supervisor
BILL BREIT, HARRY RATKATicket Department
ED GREULICH
JOHN MINCOProgram Manager
STELLA LUCIOW Bookkeeper
BERNIE HAIRSTONOffice Assistant
JEANNE CULLITON, MARY DAVIS, JOYCE DILELLO.
NOREEN MENCKE, WANDA ROUSH, SHIRLEY
SEITZ, JAN SIEGEL, BLANCHE TAYERLESecretaries
Appropriate the second property of the second secon

COACHING STAFF

NICK SKORICH Head Coach
FORREST GREGGCoach, Offensive Line
DALE LINDSEYCoach, Linebackers
RICHIE McCABE Defensive Coordinator
DICK MODZELEWSKICoach, Defensive Line
FRAN POLSFOOTCoach, Receivers
AL TABOR Coach, Offensive Backs & Specialty Teams
DICK WOODOffensive Coordinator
ED ULINSKIFilm Coordinator
LEO MURPHYTrainer
BILL TESSENDORF
MORRIE KONO Equipment Consultant
CHARLES CUSICK Equipment Manager
BOB GLENN Equipment Aide
JOHN ITTU Coaching Films
DR. VIC IPPOLITOTeam Physician
DR. MALCOLM BRAHMSOrthopedic Consultant
DR. WALGOLM BRAHMSOrthopeuic Consultant
DR. LEONARD G. GREENBAUMOsteopathic Physician
DR. EDWARD ROBBINSTeam Dentist

SCOOTING AND RECROTTING
MIKE NIXON Director, College Scouting
DICK EVANS
PAUL BIXLER, BLANTON COLLIER, FRITZ HEISLER,
BILL LONG, "SARGE" MacKENZIE, AL SATTER-
FIELDArea Scouts
JIM HOUSTON, RON SNIDOWSpecial Assignments

CONTENTS

AFC Central Div. Schedule 83	Cincinnati Bengals 66
All-America Conf. (Scores) 77	Colors, Browns' Inside Front
All-America Conf. (Standings) 71	
All-Time Browns' Roster 86-87	Dallas Cowboys 70
All-Time Browns' Scoring	Denver Broncos 68
(Ind.) 91	Draft Choices for 1974 59
Assistant Coaches7-11	Draft Choices (First,
Attendance Data84-85	1950-1974) 59
Biographics	Former Browns' Players 86-87
Biographies: Players	
Bixler, Paul	Game Resumes
Collier, Blanton 13	(1973 Season)
Cusick, Charles 11	Game Scores (1946-1973) 77-82
Evans, Dick	Hotels 65
Gregg, Forrest 7	Houston Oilers 66
Heisler, Fritz 13	Landary 1072 Barrers 60 61
Houston, Jim 13	Leaders, 1973 Browns60-61
Kono, Morrie	Longest Plays, 1973 59
Lindsey, Dale	New England Patriots 69
Long, Bill	0.11 1.011
MacKenzie, Sarge 14 McCabe, Richie 8	Oakland Raiders 67
Modell, Arthur 3	Opponents for 197466-70
Modzelewski, Dick 9	Pittsburgh Steelers 67
Murphy, Leo	Playoff Cama Scores
Nixon, Mike	Browns 85
Nussbaumer, Bob 7	Players' Numerical Roster. 56
Polsfoot, Fran 9	Pre-Season Scores and
Satterfield, Al	Attendance 90
Sauerbrei, Harold 6	
Skorich, Nick	Records, Browns' Individual97-107
Snidow, Ron	Individual
Tabor, Alva	Records, Browns' Team 107-112
Ulinski, Ed	Retired Uniform
Browns' All-League	Numbers . Inside Back Cover
Selections 92	Review, 1973 Season 62-65
	Roster, 1974 Browns 56-57
Browns' Biggest Days 94 Browns' Future Opponents 96	St. Louis Cardinals 67
Browns' Future Opponents 96 Browns' Colleges 96	San Diego Chargers 68
Browns in Hall of Fame 75	San Francisco 49ers 70
Browns in Pro Bowl 93	Schedule.
Browns' Leaders (1946-1973)	1974 Browns Inside Front
Passing	1974 NFL Back Covers
Receiving	Scores, Browns
Rushing 88	1946-1973
Scoring 88	Season, 1973 in Review 62-65
Browns' Longest Plays 94-95	Standings
Browns' Organizational	(NFL, 1950-1973)71-76
Roster 1	Starting Times
Browns' Records (NFL Only):	(1974)Inside Front
Individual97-107	Statistics, Browns' 1973 . 60-61
Team107-112	The Last Time 95
Browns' 1974 Roster 56-57	Training Camp Inside Front
Browns' 1973 Statistics 60-61	
Browns' W-L vs NFL Teams 83	Won-Lost by Opponents 83
Buffalo Bills 69	Won-Lost in NFL 83

ARTHUR B. MODELL. Owner

Born: June 23, 1925 at Brooklyn, New York

Art Modell, one of the truly activist owners in the National Football League, is in his 14th year at the helm of the Browns. The period of his leadership takes in almost half of the history of the team, and through it the club has been a success on the field and at the box office.



The Cleveland owner seems thrive on challenges. One of the most recent has been to take over manage-ment of Cleveland Stadium. As landlord, he already has started on

started on a start didn't fulfill that ambition in 1973 and finished with a 7-5-2 mark and in third place in the Central Division of the American Football Conference.

Modell, who has had an active role in the negotiations with the Players Association, has been an innovator since taking the reins of the Browns in 1961. A master showman,

he introduced the pre-season doubleheader to Cleveland.

The format was changed in 1973 and two games—on separate dates—were presented to the fans. They were successful enough so that the Browns are doing the same thing in 1974. Charities of the two Cleveland newspapers—The Plain Dealer and The Cleveland Press—will benefit again from these two pre-season games.

Reacting to the changing times is customary for Modell. Back in the spring of 1969 he made one of his biggest switches. That's when he cracked a deadlock among the owners during the meeting on the NFL-AFL merger in

New York City.

Art agreed to shift the Browns, one of the nation's top drawing cards, to what had been the American Football League. This was a daring and almost completely unexpected move and, as expected, met with mixed reaction from the media people and long-time followers.

So the deadlock on which teams should be in which divisions was broken. Once Modell had made his decision, the Pittsburgh Steelers and the Baltimore Colts agreed to go along. The problem of realignment, one that had been the major roadblock in the negotiations, was solved and the remainder of the work on the merger went along smoothly.

Now the AFC has produced the last two Super Bowl champions in the Miami Dolphins. Some of the fine young players, particularly at quarterback, are in the Conference and there certainly are no regrets now about Modell's daring decision.

Modell has been a mover on the Northeastern Ohio scene in many ways other than football but his activity has not been confined to the area scene. Art also has been in an important role in the growth and prosperity of the National Football League. He served as president of the NFL from May of 1967 until March of 1970.

Modell has made Cleveland his home since the purchase of the club. Joining him in community efforts has been the former Patricia Breslin, prominent in her own right as a film and television actress.

Art and Pat were married on July 25, 1969. They have two sons, John, 14, and David, 13, from Mrs. Modell's pre-vious marriage. The Modell family resides in the Cleveland suburb of Shaker Heights.

NICK SKORICH, Head Coach

11th Season with the Browns, 26th in Coaching Born: June 26, 1921 at Bellaire, Ohio Graduated University of Cincinnati, 1943

Nick Skorich entered his fourth season as head coach of the Browns feeling optimistic about the future of the team. Despite the fact that his 1973 squad finished out of the playoffs for the first time since he took over as head coach, Skorich believes that the team can move up again this season.

"The schedule caught up with us in 1973," said the coach. "The switch of games that had us plant the switch of games that had us plant to the said that the of games that had us playing the second game in Cincinnati because of the earlier baseball playoff may have made a difference.

"Also, in the last half of the season we ran into division winners or contenders week after week. And the only game we had at home was the one

with Pittsburgh.

"It's difficult to keep emotionally high each week. This is particularly true for young ball players—and we have a lot of them."

The Browns played six of their first seven games at

home including a victory over Cincinnati. That game was shifted to Cleveland when the Cincinnati Reds made the baseball playoffs and needed the Riverfront Stadium.

It meant that six of the last seven games were in foreign territory. And the road stretch included games against Oakland, Kansas City and Los Angeles as well as the

Bengals, all contenders.

Despite the killing schedule the Browns moved into the second last game against Cincinnati still with a chance for the Central Division title in the American Football Conference or a wild card spot in the playoffs.

Skorich's team ran out of miracles in that game, however. The defense failed to stop the passing of Ken Anderson and the catching of Isaac Curtis and lost by a 34-17 score. Those young ball players mentioned earlier are one reason for the optimism of Skorich.

"This youth should be a real strength of our team over the next few years," declared the coach. "We have so many people with one, two, or three years of pro ball.

"Many of them are just beginning to get the feel of things. They should be so much better this season and that is one of our strengths."

The Browns opened the 1973 season with a victory over Baltimore at home but then were soundly thrashed by the Steelers in Pittsburgh. Skorich regrouped his forces in time to upset the New York Giants who had beaten Cleveland in a pre-season game a few weeks earlier.

The team was 3-1 for the season after beating the Bengals the next weekend but then fell before the Miami

Dolphins, 17-9, in a Monday night game. A victory over Houston and a tie with the San Diego Chargers saw the team at 4-2-1 at the halfway mark of the season. Then came that rugged stretch on the road mentioned by Skorich. Injuries hurt the Browns in 1973 as they had the previous

Rookie Pete Adams seemed to have a starting position clinched at guard until a knee buckled during the exhibition

victory over Atlanta. Knee surgery eventually was required and he was out for the season.

Fullback Bo Scott also saw only occasional action because of a knee problem. Offensive tackle Doug Dieken remained in the lineup but was bothered by a knee injury that required off-season surgery.

The Cleveland attack was not up to par in 1973. Skorich sees several reasons for believing that the club now can

one would be the return to action of Adams. The Southern Cal product is expected to take over the post held by the retired Gene Hickerson.

held by the retired Gene Hickerson.

Another plus for the future is the presence of Greg Pruitt. The little flyer from Oklahoma continued to get better as the 1973 season progressed. He proved he is a running threat from scrimmage and on kick returns and may turn into the biggest crowd pleaser the Browns have had in many years.

Mike Phipps didn't make quite as much progress as heard for in his second full season but Skorich retains full

hoped for in his second full season but Skorich retains full

confidence in the quarterback.

"Mike will be one of the very good ones in football,"
the coach maintained. "He is improving all the time."

"Mike is a threat as a runner. He's learning more about defenses and made good progress in calling his own game. This could be the season when he really blossoms out."

The coach generally was pleased with the work of the defense which did well most of the time even though a heavy burden was placed on it in some games. He believes that Walter Johnson and Jerry Sherk are the "best tandem of tackles in the NFL" and also feels that the linebacking,

with Babich beefing up the middle, is solid.

There will be even more emphasis on youth in the defensive backfield since Ben Davis, a starter most of the season, has been traded to the Detroit Lions.

Cliff Brooks, a Tennessee State product who will be in his third year with the club, is expected to get first crack at the cornerback spot vacated by Davis. The other corner is manned by Clarence Scott rated as one of the best in the conference and a Pro Bowl choice.

Van Green, a rookie from Shaw University, also came for in 1972 as a sefety. And Thom Parden did well at safety.

fast in 1973 as a safety. And Thom Darden did well at safety. Immediately after the season, Skorich also made some

changes on his coaching staff. Some new men were added and there was a switch in duties for others.

On offense, Forrest Gregg, who gained fame as one of the top members of the offensive line of the Green Bay Packers, took over as offensive line coach. After studying films of the Browns, Gregg gave the opinion that the material

was good enough to win.

"My feeling is that we have the talent here," he said.

Dick Wood, former quarterback for the New York Jets and ex-aide with the Oakland Raiders, takes over as coach of the over-all offense. He also will work closely with Phipps.

Fran Polsfoot remained as tutor of the ends and Al Tabor took on added duties as coach of the running backs when John David Crow moved to the San Diego Chargers. Tabor continues as coach of the specialty teams.

Richie McCabe had been defensive backfield coach. He now moves up to coach of the over-all defense. Dick Modzelewski signed a new two-year contract as defensive line

coach and Dale Lindsey, just retired as a player, was hired as coach of the linebackers.

Nick is a low key man who has an excellent knowledge of football. He believes that a team must be in top physical shape and works the Browns hard during training camp and at the practices during the week in preparation for regular season games.

Skorich, who devotes full-time to football most of the year, manages to relax in the off season by gardening and fishing. Wife Teresa and daughters Joanne Marie and Paula Jean often accompany him on those fishing expeditions and also are the Browns biggest fans.

The family lives in the Cleveland suburb of Brecksville

where Paula attends high school. Joanne is in her sophomore year at the University of Notre Dame at South Bend, Ind. Skorich really can appreciate football and the good

life that it has meant after coming up the hard way. Peter, his father who was a coal miner for 35 years, suffered a disabling leg injury when Nick was a high school sophomore. As the second of nine children, the coach took over much of the burden of providing for the family.

His athletic ability enabled him to go to college. He was a guard at Cincinnati at 195 pounds after playing for the Bellaire (Ohio) High School team. Nick was team captain and an All-Ohio performer at Cincinnati and also gained All-America mention. Following three years of Navy duty during which he won a commission, he played for the Steelers through three seasons.

Then came the start of his coaching career. First it was at Pittsburgh Central Catholic High School. Then came the head coaching job at Rensselaer Poly in 1953. From 1954 through 1957, he was line coach for the Steelers.

There were stretches as Green Bay offensive line coach and head of the over-all defense and tutor of the Philadelphia Eagles' running game in 1959 and 1960. In 1961 he became head coach of the Eagles.

A change of owners ended the Philadelphia story after the 1963 season. That winter he had several offers but accepted one from Art Modell to become an assistant to Collier. Skorich coached the defensive line for four years before

heading the over-all defense. When Collier retired after the 1970 season, Skorich was tapped as head coach.

Skorich Coaching Record — NFL

Year	Club	W	L	T	Pct.	Pts.	Opp.
1961	Philadelphia	10	4	0	.714	361	297
1962	Philadelphia	3	10	1	.231	282	356
1963	Philadelphia	2	10	2	.167	242	381
1971	Cleveland	9	5	0	.643	285	273
1972	Cleveland	10	4	0	.714	268	249
1973	Cleveland	7	5	2	.571	234	255
	Totals	41	38	5	.518	1,672	1,811

HAROLD SAUERBREI, General Manager

Born: March 28, 1916 at Berea, Ohio

Harold Sauerbrei, who has been with the Browns since their very beginning, has had a lengthy recuperation from



major surgery performed last November. Sauerbrei covered the team for eight years as a sportswriter for The Cleveland Plain Dealer. Then he joined the front office force and served as publicity director and business manager before taking the reins as general manager. Until his illness, he had seen every

game either as a reporter or as a member of the organization.

When he took over as public rela-tions director before the 1954 season he

succeeded the late Russ Gestner who moved up to business manager. Upon the death of Gestner, Sauerbrei became business manager. Then in 1963 he was appointed general manager and now also serves as one of the team's vice presidents.

A Navy veteran, Sauerbrei began his newspaper career with a weekly paper in Berea after attending Baldwin-Wallace College. In addition to covering the Browns for The Plain

Dealer, he also handled the scholastic beat.

The general manager resides in the Cleveland suburb of Aurora with his wife, Virginia, and three children. An older son, Tom, and three grandchildren live in California.



BOB NUSSBAUMFR

Vice-President-Player Personnel

BIRTHDATE-April 23, 1924 BIRTHPLACE—Oak Park, III. COLLEGE-Michigan SEASONS WITH BROWNS-10

It has been a most busy year for Bob Nussbaumer, Browns' director of player personnel who was promoted to vice-president-player personnel this past winter.

During the lengthy illness of general manager Harold Sauerbrei, Nussbaumer, in addition to his duties, has helped owner Art Modell in the area of player signings and trades. Nussbaumer has served in the NFL as a coach and personnel man for more than two decades and is one of the most respected executives in the league. He spent 12 years as a coach and scout with the Detroit Lions before ioning the Browns in the player-personnel department joining the Browns in the player-personnel department in 1965.

However, he was quickly shifted to the coaching staff as receivers coach, a post he held through the 1971 season when he was appointed director of player personnel, suc-

ceeding Paul Bixler.

Nussbaumer was a three-sport star at Michigan following Nussbaumer was a three-sport star at Michigan following his graduation from Oak Park (III.) High School. As a rookie with the Washington Redskins in 1946, he caught 47 passes. Two years later as a defensive back for the then Chicago Cardinals, he intercepted 12 passes.

Bob and his wife, Marie, have a son, John, and reside in Aurora. John is a student at the University of Michigan Law School. His wife is a columnist for The Ravenna Record.

THE COACHES



FORREST GREGG Coach, Offensive Line

BIRTHDATE-Oct. 18, 1933 BIRTHPLACE—Birthright, Texas COLLEGE-Southern Methodist SEASONS IN COACHING-5 SEASONS WITH BROWNS-1

One of the NFL's all-time great offensive linemen, Forrest Gregg, who starts his first season with the Browns, already believes his charges should be an effective group.

At the time of his appointment in January, he did not hesitate to give his opinions of the Browns' offensive line personnel for whom he had high regard before joining the

A bulwark of the powerful Green Bay Packer teams of the mid-1960's, Gregg was an eight time All-pro during his 15-year career. His final season in 1971 was with Dallas. He earned three Super Bowl rings, twice with Green Bay, once with Dallas.

In 1969 and 1970, his final seasons at Green Bay, he

was a player-coach. He coached at San Diego in 1972 and 1973 before coming to the Browns.

He and his wife, Barbara, have two children — Forrest Jr. and Karen. The family resides in Brecksville.



DALE LINDSEY

Coach, Linebackers

BIRTHDATE-Jan. 18, 1943 BIRTHPLACE-Bedford, Ind. COLLEGE—Western Kentucky SEASONS IN COACHING-1 SEASONS WITH BROWNS-10

Dale Lindsey was once described as a dedicated athlete whose knees couldn't match his intensity as a player through

eight seasons of football with the Browns. His perseverance, devotion to the game, and his football savvy make him a likely candidate for success in coaching, which is the area he always planned to pursue following his retirement as an active player.

Although somewhat small as a middle linebacker by pro standards, Lindsey was a hard-hitting player. He displaced Vince Costello as a regular in 1967 and was in the middle for the Browns through 1972. Last September he was released, joined New Orleans for a brief spell and then returned to Cleveland as linebacker insurance when Billy Andrews required immediate surgery. He was not on the active roster in 1973 active roster in 1973.

Dale, his wife Pam and their three children reside in Berea. Son Blanton was actually named after former Browns' coach Blanton Collier who recruited Lindsey for Kentucky before returning to Cleveland. When Collier left Kentucky, Lindsey enrolled at Western Kentucky.



RICHIE McCABE Defensive Coordinator BIRTHDATE-March 12, 1934 BIRTHPLACE—Pittsburgh, Pa. COLLEGE—Pittsburgh '54 SEASONS IN COACHING-11 SEASONS WITH BROWNS-4

In his fourth season with the Browns, Richie McCabe will assume the responsibilities of defensive coordinator and

will continue to coach the defensive backs.

Under his tutelage, Clarence Scott and Thom Darden have become starting regulars and rookie Van Green made great progress in 1973. With veteran cornerback Ben Davis traded to Detroit, McCabe must come up with a replacement from the youngsters on the roster.

Known as an intense player during his six years as a defensive back in the pro game, Richie brings the same attitude to his coaching. Head coach Nick Skorich first encountered McCabe while coaching at Central Catholic High School in Pittsburgh. Richie was a star performer at the

rival North Catholic School.

A knee injury cut short his playing days after service at Pittsburgh, Washington and Buffalo. He started his coaching career at Carnegie Tech in 1964. Two years later he joined the Buffalo Bills' staff and then transferred to Oakland in 1969.

Richie and his wife, Judith, have a daughter Kelly Kathleen, born in 1970. The family lives in Solon, Ohio.



DICK MODZELEWSKI

Coach, Defensive Line

BIRTHDATE-Feb. 16, 1931 BIRTHPLACE-West Natrona, Pa. COLLEGE—Maryland '53 SEASONS IN COACHING-7 SEASONS WITH BROWNS-10

With defensive tackles Walter Johnson and Jerry Sherk leading the way, the Browns' defensive line continues to display the same strength and stubbornness at yielding ground as did defensive line coach Dick Modzelewski in his

Mo has proved to be an excellent teacher, respected by his pupils as one who has been down in the trenches himself with a good knowledge of what defensive line play

is all about.

Dick joined the Browns for the last three years of his pro career. His performance was a big factor in 1964 as the team went on to the Eastern Conference and NFL titles. Mod-

zelewski had been obtained from the New York Giants.

The Washington Redskins drafted Dick out of Maryland in 1953. Two years later he went to Pittsburgh and a year later it was on to the Giants where he found a home for 11 campaigns. Those were strong New York teams and Dick was a member of the "Fearsome Foursome" defensive line that was so important in keeping the team consistently in contention.

Modzelewski came to Cleveland in a swap for Bobby Crespino, a receiver. When Mo retired after the 1966 season, his consecutive game playing streak was at 180. Brother Ed Modzelewski had preceded him with the Browns as a fullback from 1955 through 1959.

Dick and his wife, Dorothy, have four children: Mark, Laurie, Terrie and Amie. The Modzelewskis make their home in Cleveland Heights.



FRAN POLSFOOT

Coach, Receivers

BIRTHDATE—April 19, 1927 BIRTHPLACE—Montesano, Wash. COLLEGE-Washington State '50 SEASONS IN COACHING-21 SEASONS WITH BROWNS—3

This season marks Fran Polsfoot's 21st year in coaching, 13 of them in the National Football League. During his stints at St. Louis and Houston, he developed such fine receivers as Sonny Randle, Billy Gambrell, Bobby Joe Conrad, Alvin Reed, Charlie Joiner and others.

Many of these players caused Cleveland teams much trouble over the years and now as he starts his third season with the Browns, Polsfoot is developing receivers

that give his former clubs headaches.

Fran was an All-Pacific Coast Conference end himself at Washington State where he also was a top hurdler. He at washington State where he also was a top hurdler. He played three years for the Cardinals and one season at Washington before a knee injury forced his retirement. His first coaching job was at Wisconsin State. He was there from 1954 until 1962 when he joined the Cardinals.

Fran and his wife, Mary, have a 17-year-old daughter, Sally, and 15-year-old son, Tommy. They reside in Broadview Heights. Ohio

Heights, Ohio.



ALVA TABOR, JR.

Coach, Specialty Teams and Running Backs

BIRTHDATE-Oct. 16, 1925 BIRTHPLACE-Savannah, Ga. COLLEGE—Tuskegee Institute '48 SEASONS IN COACHING-22 SEASONS WITH BROWNS-3

In addition to continuing as coach of the specialty units, Al Tabor will also be responsible for directing the running backs in his third season with the Browns.

Tabor is credited with a major share of the success that placekicker Don Cockroft has enjoyed in the past two years. Subscribing to the theory that kickers need someone to watch them and talk to them, Tabor did just that. As a result Cockroft won the Golden Toe Award as the NFL's best kicker in 1972 and had the best field goal percentage in the American Conference in 1973.

During eight years as a coach at Southern University, from 1962 through 1966 and from 1969 through 1971, Tabor taught many players who went on to NFL stardom including Frank Pitts, Rich Jackson, Isiah Robertson, Al Beauchamp and Pete Barnes.

and Pete Barnes.

He also has coached at Texas Southern, Wiley College, Ft. Valley State plus four years of high school coaching in Port Arthur, Texas. In 1967 and 1968, he scouted for the New Orleans Saints.

He and his wife, Ernestine Rounette, have three children. There are the twins: Reginald and Regina, who are 11, and 10-year-old Alvin. The family resides in Elyria.



DICK WOOD Offensive Coordinator

BIRTHDATE-Feb. 29, 1936 BIRTHPLACE-Lanett, Ga. COLLEGE—Auburn SEASONS IN COACHING-7 SEASONS WITH BROWNS-1

Malcolm Richard "Dick" Wood, who with Forrest Gregg and Dale Lindsey starts his first season on the Browns'

and Dale Lindsey starts his first season on the Browns staff, has a very simple explanation of what is his assignment as offensive coordinator.

"My task is simply to devise ways of how our running and passing can master the enemy's defenses," Wood states. An outstanding quarterback at Auburn, where his teams had a 26-3-1 mark in three seasons, Wood had seven years as a quarterback in both the AFL and NFL. He understudied lohnly Units at Baltimore in 1960-61, was a regular at San Johnny Unitas at Baltimore in 1960-61; was a regular at San Diego in 1962 and at the New York Jets in 1963-64. Bad knees hampered him in his final two seasons at Oakland and Miami.

After his retirement, Wood was an assistant at Georgia in 1967-68, then joined the staff of the Oakland Raiders for 1969-70 where he worked with Richie McCabe, currently the Browns' defensive coordinator. At Oakland he is credited with helping the development of Daryle Lamonica and Ken

Stabler.

For the past three seasons Wood was quarterbackreceiver coach at Mississippi. He and his wife, Peggy, are parents of two children, Bart 16 and Rhonda 14. The family lives in Brecksville.



ED ULINSKI Film Coordinator

BIRTHDATE—December 7, 1919 BIRTHPLACE-Pittsburgh, Pa. COLLEGE—Marshall SEASONS WITH BROWNS-21

This is the fourth year for Ulinski as an administrative aide to Coach Nick Skorich. Ed has put together what could be the most extensive film library in pro football.

A tireless worker, Ed expedites the film exchange with

other teams. He is in charge of all of the film work.

Ulinski is one of the original Browns, playing at guard from 1946 through 1949 when the team was in the All-America Conference. He then coached at Santa Clara and Purdue University before rejoining the Browns in 1954. Proving his versatility in the coaching ranks, he served in a number of positions on the staff before moving in as the full time film coordinator.

Ed is married to the former Gerry Kelly. They live in Cleveland Heights with their two children.



LEO MURPHY, Trainer BIRTHDATE—October 24, 1923 BIRTHPLACE-Elmira, N. Y. COLLEGE—Notre Dame SEASONS WITH BROWNS-25

Leo Murphy joined the Browns in 1950, the year the team entered the National Football League. He has been a valuable member of the staff not only because of his medical knowledge but also because of a sparkling sense of humor.

A 1947 graduate of Notre Dame, he worked with the Chi-

cago Rockets and the New York Yankees before arriving on the Browns' scene. He resides in Lyndhurst with his wife Betty. The Murphys have two children and one grandchild.



CHARLES CUSICK, Equipment Mgr.

BIRTHDATE—October 7, 1950 BIRTHPLACE-San Bernardino, Cal. COLLEGE-None SEASONS WITH BROWNS-5

When veteran Browns' equipment manager Morrie Kono requested a part-time consulting post early this year, his aide Charles Cusick was the logical person to succeed him

A likeable and hard-working young man, Cusick comes from an athletic family. His brother Pete is co-captain of the Ohio State Buckeyes. Charley resides in Rocky River with his bride of last December, the former Julie Chrisman.



MORRIE KONO, Equipment Consultant

BIRTHDATE—July 14, 1912 BIRTHPLACE-Cleveland, Ohio COLLEGE—None SEASONS WITH BROWNS-29

An original Cleveland Brown, Morrie Kono last May asked owner Art Modell for limited duties and Modell designated him as the club's equipment consultant who will be with the team during the training camp and regular season periods. Kono is the only person to have attended every practice

session and every game the Browns have played since their formation in 1946. He is a bachelor and resides in Cleveland.

PLAYER PERSONNEL DEPT.



MIKE NIXON

Director of College Scouting BIRTHDATE—November 21, 1911 BIRTHPLACE-Masontown, Pa. COLLEGE-Pittsburgh SEASONS WITH BROWNS-6

With the promotion of Bob Nussbaumer last winter to the post of vice-president-player personnel, Nixon was moved up to the newly created post of director of college scouting. In this position, Nixon will be Nussbaumer's chief aide

in the area of personnel evaluation of the nation's college players and will handle many of the duties formerly held

by Nussbaumer.

A veteran of 24 years in the coaching profession, Nixon has been head coach of both the Pittsburgh Steelers and the Washington Redskins. An All-America performer at Pittsburgh, Mike played professionally for the Brooklyn Dodgers and the Chicago Cardinals.

He and his wife, Thelma, reside in Brecksville, Ohio. They have one daughter who is a stewardess for Pan American Airways.

ican Airways.



DICK EVANS

Director of Pro Scouting BIRTHDATE-May 31, 1918 BIRTHPLACE—Chicago, III. COLLEGE-lowa SEASONS WITH BROWNS-5

Evans returns to the Browns this year for whom he coached from 1960 through 1963. He will be in charge of all pro team scouting, both for trading and game strategy

purposes.

Evans played briefly in the NFL in the early 1940's before entering military service. After coaching in the college ranks from 1946 through 1952, Dick joined the Chicago Cardinals in 1952. After that came coaching stints with the Washington Redskins, Notre Dame, Cleveland and Philadelphia. He scouted and coached for Green Bay in 1969 and 1970, then joined the staff of the New England Patriots.

He and his wife Miriam have three chlidren.



PAUL O. BIXLER

BIRTHDATE—January 25, 1907 BIRTHPLACE-Louisville, Ohio COLLEGE-Mt. Union SEASONS WITH BROWNS-21

Following 18 seasons with the Browns' organization, Bixler asked for more limited duty but still remains very active in the personnel department. His special assignment

active in the personnel department. His special assignment is to comb the Big 10 for talent.

Bixler served as head coach at Ohio State and Colgate before joining the Browns as end coach and scout in 1954. He took over as Player Personnel Director in 1960 and served in that capacity until 1972.

Paul is married to the former Mary Alice Callahan and they reside in Bainbridge. They have six children and 17 grandchildren.

grandchildren.



BLANTON COLLIER

BIRTHDATE—July 2, 1906
BIRTHPLACE—Millersburg, Kentucky
COLLEGE—Georgetown, Ky.
SEASONS WITH BROWNS—21

Blanton Collier, former head coach of the Browns, continues in the important role of scouting the Southeastern Conference. This is a league filled with friends of the genial Kentuckian. In addition he also covers some independent schools in the southeastern part of the country.

As head coach of the Browns, his teams won an NFL title in 1964, four Eastern Conference crowns and three Century Division championships. His request for semi-retirement was granted in 1970 and it was then that he took over the special scouting duties. He and his wife, Mary Forman, reside in Aurora. They have three daughters and six grandchildren.



FRITZ HEISLER

BIRTHDATE—May 18, 1915 BIRTHPLACE—Massillon, Ohio COLLEGE—Miami, Ohio SEASONS WITH BROWNS—29

Fritz Heisler was on Paul Brown's original staff with the Browns. Now as a scout he checks most of the upper Midwest colleges and the Mid-American Conference. He also draws special duty to look over highly regarded collegiate offensive linemen.

Heisler played for Brown at Massillon and then joined the school's coaching staff. He also was with Brown at Ohio State and after a Navy tour became offensive line coach for the newly organized Browns' team in 1946. He held that post through 1970.

Heisler is married to the former Evelyn Anton and they have four sons. The family residence is in Aurora.



JIM HOUSTON

BIRTHDATE—November 3, 1937 BIRTHPLACE—Massillon, Ohio COLLEGE—Ohio State SEASONS WITH BROWNS—15

After 13 impressive seasons with the Browns as a player, Jim Houston continues his association with the club on a part-time scouting basis. He will handle special scouting assignments, both college and pro.



BILL LONG

BIRTHDATE—Sept. 11, 1926 BIRTHPLACE—Lenapah, Okla. COLLEGE—Oklahoma State SEASONS WITH BROWNS—1

Newest member of the Browns' scouting staff is Bill Long who will concentrate on the Rocky Mountain area colleges, including the Big Eight and Western Athletic conferences.

Long played briefly at Pittsburgh in 1949 and 1950 when Mike Nixon was the Steelers' head coach. Following that came 10 years as a high school coach in Oklahoma and

Texas, seven seasons at Austin College and four years at

Oklahoma State.

For the past two years Long was defensive coordinator and kicking coach for the Winnipeg Blue Bombers of the Canadian Football League. With his wife and three children he resides in Stillwater, Okla.



ROBERT "Sarge" MacKENZIE

BIRTHDATE-April 6, 1913 BIRTHPLACE—San Francisco, Cal. COLLEGE-University of San Francisco SEASONS WITH BROWNS-26

A professor of political science at the University of San Francisco, Sarge scouts the West Coast for the Browns. He is a graduate from that school and also has a master's degree from Denver.

He and his wife, Margaret Jean, have 12 children and 10 grandchildren. Their home is in San Francisco.



AL SATTERFIELD

BIRTHDATE—November 28, 1921 BIRTHPLACE—Russellville, Ark. COLLEGE—Vanderbilt SEASONS WITH BROWNS-3

This will be the third season of scouting for Al Satter-

rinis with be the third season of scouting for Al Satterfield, who surveys the important pro territory of the Southwest Conference plus Texas and New Mexico.

Al coached at Virginia Tech, Maryland and Virginia Military until joining the Browns. Satterfield played a year of pro football with the San Francisco 49ers before a knee injury forced him to retire.

He and his wife Bobbie Sue Live in Greenville Texas

He and his wife, Bobbie Sue, live in Greenville, Tex.

They have one daughter.



RON SNIDOW

BIRTHDATE—December 30, 1941 BIRTHPLACE-Newport News, Va. COLLEGE-Oregon SEASONS WITH BROWNS-7

After 10 seasons as a steady performer at defensive end with the Washington Redskins and the Browns, Ron Snidow

retired as an active player.

However, this dependable, high class athlete continues to maintain his association with pro football by working with Cleveland's veteran west coast scout, Sarge MacKenzie.

Former Browns in Pro Football Hall of Fame

Otto Graham, 1965 Paul Brown, 1967 Marion Motley, 1968 Jim Brown, 1971 Lou Groza, 1974

THE PLAYERS



PETE ADAMS — Guard

BIRTHDATE—May 4, 1951
BIRTHPLACE—San Diego, Cal.
HOW ACQUIRED—Draft (1st, 2nd selection in '73)
COLLEGE—Southern California
HIGH SCHOOL—University
(San Diego) H. S.
HEIGHT—6-4
WEIGHT—260
YEARS PRO—1

PRO: Off to a fresh start after encountering several physical problems that wiped out a highly promising rookie season.

Was well on the way last summer to beating out veteran Gene Hickerson for the starting left guard assignment when struck down by a knee injury in the fourth pre-season game . . . while in the hospital for that, Pete developed acute appendicitis requiring emergency surgery.

Worked diligently to regain strength and mobility in his knee but it finally was determined corrective surgery was needed and he was lost for the season . . . "It was a blow for us to lose Pete," said Nick Skorich. "We feel he has a

great future with the Browns."

The second of two first-round picks by Cleveland in 1973, Pete was only the third offensive lineman drafted that early by the Browns . . . choice came from the New York Giants in a 1972 deal for Jack Gregory . . . Cleveland also got a second-round pick and took Greg Pruitt.

John McKay, his coach at the University of Southern California, promises, "Pete will be a super guard for the Browns" . . . played tackle most of his college career, but speed and quickness can be best utilized as a pulling guard

... also is an exceptional blocker.

PERSONAL: Earned All-America and All-Conference honors with the National Champion Trojans . . . UPI Player of the Year on the West Coast in 1972 and accorded honors from Time, Playboy and PAC-8 . . . played in Rose Bowl and Hula Bowl . . . single, lives in San Diego.




ALLEN ALDRIDGE - Defensive End

BIRTHDATE—April 27, 1945
BIRTHPLACE—Eagle Lake, Texas
HOW ACQUIRED—Free Agent
COLLEGE—Prairie View
HIGH SCHOOL—E. H. Henry
(Eagle Lake) H. S.
HEIGHT—6-6
WEIGHT—245
YEARS PRO—3 NFL. 5 Canada

PRO: Signed as a free agent after seven seasons in Canada and NFL . . . with Toronto and Hamilton in Canada, with Houston in 1971 and 1972 . . . was linebacker, defensive end and center in Canada . . . can snap ball on punts and field goal attempts.

PERSONAL: Married Cleotha Williams of Port Arthur, Texas, January 18, 1966 . . . daughter Rhonda (9-18-66) and

son Allen Jr. (5-30-72) . . . resides in Houston.



PRESTON ANDERSON — Cornerback

BIRTHDATE—September 30, 1951 BIRTHPLACE—Bonham, Texas HOW ACQUIRED—Draft (16th in '74) COLLEGE—Rice HIGH SCHOOL-Bonham H. S. HEIGHT—6-1 WEIGHT—183 YEARS PRO-R

Has outstanding speed with reputation as a "sure tackler" . . . captain of Rice and acclaimed by teammates as outstanding defensive back . . . returned an interception for 99-yard touchdown against Georgia Tech, a Rice record . . . that run, scored on his birthday, is his biggest thrill . . . married Mary Ann Marshall of Bonham, Texas, July 28, 1972 1972.



BILLY ANDREWS — Linebacker

BIRTHDATE—June 14, 1945 BIRTHPLACE—Clinton, La. HOW ACQUIRED—Draft (13th in '67) COLLEGE—Southeast Louisiana HIGH SCHOOL-Clinton H. S. HEIGHT—6-1/2 WEIGHT—220 YEARS PRO-8

PRO: Hopes to regain his positions of leadership and competition in 1974 after experiencing first the heights, then

the depths last year.
On the positive side was being named the Browns' defensive captain . . . on the negative side was being moved from his familiar outside job to middle linebacker, losing his starting assignment to Bob Babich, then undergoing back surgery to correct a disc problem.

		INTERCE	PTIONS		
Year	No.	Yds.	Avg.	Long	TD
1970	1	25	25.0	t25	1
1971	3	34	11.3	19	0
1972	1	4	4.0	4	0
Totals	5	63	12.6	t25	1
		KICKOFF	RETURNS		
Year	No.	Yds.	Avg.	Long	TD
1968	1	0	-	-	-
	OPPON	NENTS' FUM	BLES RECOV	ERED	
	Yes	ar	N	0.	
	196		1		
	196		2	1	
	197		- 1		
	197		1	ľ l	
	197	2			
	Totals		6		

"Billy is an integral part of our team," says Nick Skorich. "He has high principles and is the type of man all the players respect and look to."

An alert, intelligent, determined athlete, Billy has five interceptions and six enemy fumble recoveries to his credit the left side for three years before finding his niche across the field.

Believes the back problem began in the spring . . . "Contact in games didn't bother it, just the movement it took to get me to the contact," he said . . . claims pass coverage is his strong suit, but always has been noted for his strong

tackling, too.

Has been as high as 230 pounds as a pro, but usually winds up a season about 215 . . . "Playing pro ball was a

longtime drive of mine, but it seemed kind of doubtful at times that I'd make it," he says. "I was always smaller than the other players. I weighed only 160 when I was given a college scholarship" . . . was named Browns' defensive . . was named Browns' defensive

PERSONAL: Married Kathryn Kell Munson of Clinton,
La., April 24, 1965 . . . two daughters, Bridget Shaune (6-12-69)
and Kathryn Adelle (9-29-70) . . . he and brother operate
2,000-acre beef and dairy farm in Clinton.



BOB BABICH — Linebacker

BIRTHDATE—May 5, 1947 BIRTHPLACE—Youngstown, Ohio HOW ACQUIRED—Trade (see bio.) COLLEGE—Miami, Ohio HIGH SCHOOL—Campbell (O.) H. S. HEIGHT—6-2 WEIGHT—231 YEARS PRO-5

PRO: Acquired by Browns 10 days before the start of the 1973 regular season in the club's most important deal in many years . . . immediately solved a long-standing middle linebacker problem Cleveland had struggled with for nearly a decade.

"He's the big answer to help us against the run," said Nick Skorich at the time of the swap with San Diego. "With Bob in the middle, the rest of the things will fall in place."

They did, too . . . the Browns' defense showed instantaneous improvement and led not only the American Conference, but the entire league, at times in the first half of the season . . . the price was steep, a first-round draft choice in 1974 and a second in 1975, but Skorich said, "He was worth it. We'd been looking year after year in the draft for a middle linebacker and never got one. We felt this was the best way to solve the problem."

Bob, a native of nearby Youngstown, Ohio, said, "It's like going home in several ways. I'm back in Ohio and I'm back in the middle" . . . although drafted No. 1 as a middle linebacker out of Miami of Ohio in 1969, he had been shifted to the outside after several years . . . "I think I wasted my time playing the outside," he said. "I'm better suited playing sideline to sideline. Besides, it's a little dull on the outside."

A heavy hitter with a nose for the ball, Bob made his presence felt on the Browns' side of the scrimmage line throughout the 1973 season . . . he proved a capable pass defender, too, and recorded the Browns' longest interception return of the season in a hard-fought 17-9 loss to Miami . . . ran ball 48 yards.

Defensive end Bob Briggs, reunited with Babich in Cleveland after an association on the San Diego team, said, "He's fantastic. He's hard-nosed, a 110 percent player, and a full-speed hitter. Offensive backs don't drive him, he sends

hem over backwards. He's remarkably strong. He bench presses 435 pounds, he's so massive in his upper body."

Bob was chosen the top defensive player in 1969 College All-Star Game after being All-Mid-American Conference two years and the MAC's Lineman of the Year in 1968 . . . named on several All-America first teams and played in Coaches All-America. North-South and Sonior Boul remains. All-America, North-South, and Senior Bowl games.

Knee injury in a pre-season game against Cleveland cost Bob his rookie year, but surgery corrected the problem . . . had two torn cartilages removed after 1973 season . . . set Charger record with 194 tackles in 1971, an average of 14 per game . . . also led team in 1970 with 173.

"Babich is strong against the running game and plays the passing game well," says Skorich. "He has the size and dimensions you like in a middle linebacker." PERSONAL: Married Teri Compas of Arcadia, Calif. on

June 23, 1973 . . . is employed by BankAmericard during the off-season . . . resides in San Diego but plans to settle in Cleveland area in off-season.

		INTERC	EPTIONS		
Year	No.	Yds.	Avg.	Long	TO
1972	2	9	4.5	9	0
1973	1	48	48.0	48	. 0
Totals	3	57	19.0	48	0
	OPPO	NENTS FUN	ABLES RECOV	ERED	
	Yea 197			lo.	



CARL BARISICH — Defensive Tackle

BIRTHDATE—July 12, 1951
BIRTHPLACE—Jersey City, N. J.
HOW ACQUIRED—Draft (11th in '73)
COLLEGE—Princeton
HIGH SCHOOL—Bergen Catholic
(Oradell, N. J.) H.S.
HEIGHT—6-4
WEIGHT—255
YEARS PRO—2

PRO: Earned a backup role at defensive tackle as one of few Ivy Leaguers ever to qualify with the Browns . . . says, "I realize the Ivy League doesn't have as many good football players as some other leagues, but it all comes down to the man you are, not the team you played for.

"The pros get a lot of athletes out of the smaller schools around the country. I figure my chances should be as good as theirs."

Won all-league honors at Princeton and was named to the prestigious All-East team . . . led Tigers in tackles and quarterback sackings . . . drafted 11th by the Browns for his strength, aggressiveness and intelligence.

Ultimate goal is banking, or the brokerage business, but says, "I've come this far in football, now I'd like to go the last step and make it big in the pros. I'd just like to be a good, solid player, and I'm going to give it all I've got."

PERSONAL: Married Donna Calza on June 15, 1973 . . . worked as a salesman for a trucking firm in Ridgefield, N. J. during the off-season.



JEFFREY BEAMS - Guard

BIRTHDATE—March 23, 1951 BIRTHPLACE—Cleveland, Ohio HOW ACQUIRED—Free Agent COLLEGE—Ohio University HIGH SCHOOL—Xenia (Ohio) H. S. HEIGHT—6-2 WEIGHT—245 YEARS PRO—R

Impressed coaches at rookie day drills last spring with his quickness and strength . . . ambition is to become a minister by continuing studies at Princeton Theological Seminary . . . was first team selection to Mid-American Conference all-star squad and played in the All-Ohio Shrine Bowl . . . is president of Fellowship of Christian Athletes . . . brother Greg plays for Yale while another brother, Mark, attends Dartmouth . . . single, resides in Xenia, Ohio.



HENRY BRANDON - Running Back

BIRTHDATE—August 13, 1949 BIRTHPLACE—Mer Rouge, La. HOW ACQUIRED—Free Agent COLLEGE—Southern U. HIGH SCHOOL-Morehouse (Bastrop, La). H. S. HEIGHT—5-111/2 WEIGHT—211 YEARS PRO-1

PRO: A strong runner who was briefly with the Houston Oilers, he was originally drafted 8th by the Atlanta Falcons in 1972 . . . his college coach at Southern was Al Tabor, currently the Browns' offensive backs and specialty teams coach . . . in ninth grade he wrote a letter outlining his future hope of playing for the Browns.

PERSONAL: Married and two children. . . has ambition of becoming a medical technician . . . resides in Bastrop, La.



BOB BRIGGS — Defensive End

BIRTHDATE—April 28, 1945 BIRTHPLACE—Toledo, Ohio HOW ACQUIRED—Free Agent COLLEGE—Heidelberg HIGH SCHOOL-Brighton (Rochester, N. Y.) H. S. HEIGHT-6-4 WEIGHT-258 YEARS PRO-6

PRO: An incapacitating injury just above the ankle in the Browns' fourth exhibition game spoiled most of the 1973 season for Bob, but he's back for a fresh start.

"If there is a consistent maximum effort man on our team, it's Bob," said Nick Skorich . . . played the entire 1972 season despite a shoulder injury that hampered him much of the time. much of the time.

Defensive line coach Dick Modzelewski says, "Bob has

Detensive line coach DICK Modzelewski says, "Bod has a natural knack of pulling offensive linemen down and getting past them. He uses his hands like clamps and they can't knock him off. He's pretty effective on the rush."

Came to Cleveland as a free agent after acquiring four years pro experience with San Francisco and San Diego . . . originally drafted ninth by the 49ers in 1967, but released after brief trial and signed by Chargers . . . became regular in 1969 and released after 10th game in 1970 . . . provided welcome insurance at both end and tackle on Browns' welcome insurance at both end and tackle on Browns' defensive line in 1971.

	Yea	ar	N	0.	
	196	59		*	
	197	2		2**	
	Totals	5		3	
	11011	urned one fo			
	No.	KICKOFF			
Year	No.			Long	TC
Year 1969		KICKOFF	RETURNS	Long	TC
1969		KICKOFF Yds. 0	RETURNS Avg.	Long —	TC
		KICKOFF Yds. 0	RETURNS Avg.	Long — Long	TO

Had a weight problem at San Diego, but now plays at 258 pounds and says, "I haven't had bread, milk and things like that for so long I don't know what they taste like anymore. I have a good attitude now. This is a team I like being

with.

PERSONAL: All-Ohio Conference selection in college and Athlete of the Year in 1967 . . . married Barbara Allman of Tiffin, Ohio, July 8, 1966 . . . two children: Brian (11-4-67) and Bradwyn (12-19-69) . . . hobbies are golf and billiards . . . resides in San Diego in off-season where he is involved in real estate investments.



CLIFFORD BROOKS — Cornerback

BIRTHDATE—June 21, 1949 BIRTHPLACE—Pineland, Texas HOW ACQUIRED—Draft (2nd in '72) COLLEGE—Tennessee State HIGH SCHOOL—Dunbar (Texas) H. S. HEIGHT-6-1 WEIGHT-190 YEARS PRO-3

PRO: Stepped in for Ben Davis at right cornerback in closing stages of the 1973 campaign and performed well . . . could be on the verge of making a strong bid for a regular

role this season.
"I want to be a regular," he says. "I want to be first in what I do. If I didn't feel that way, I wouldn't be playing football."

Became an outstanding defensive back in college, de-spite being an All-State quarterback in high school and leading his team to a pair of state titles . . . named Associated Press Little All-American his senior year at Tennessee State . . . has exceptional speed and returned an interception 90 vards.

Was team captain his senior year and played in the Blue-Gray Game, Grantland Rice Bowl Game and the Senior

as sophomore was team captain at Tennessee State and as sophomore was teammate of Browns' defensive end Joe Jones . . . married Linda Garcia of Lufkin, Texas, December 18, 1971 . . . son Clifford (2-26-73) . . son Clifford (2-26-73) . . . resides in Lufkin, works as a public relations man for an athletic club.

OPPONENTS'	FUMBLES	RECOVERED	
Year		No.	
1972		1	



EDDIE BROWN — Safety

BIRTHDATE—February 19, 1952 BIRTHPLACE—Jasper, Tenn. HOW ACQUIRED—Draft (8th in '74) COLLEGE—Tennessee HIGH SCHOOL-Marion County (Jasper) H. S. HEIGHT—5-11 WEIGHT—180 YEARS PRO-R

Impressed defensive coaches at rookie week-end with over-all knowledge and speed . . . earned All-American honors last fall . . . has played in Liberty, Bluebonnet, Gator, American and Senior bowl games . . . hometown of Jasper had Eddie Brown Day in January and presented him with a new car . . . studied veterinary medicine at school . . . married to Martha Cooper of Jasper on December 8, 1972.



KEN BROWN - Running Back

BIRTHDATE—November 8, 1945 BIRTHPLACE—Holdenville, Okla. HOW ACQUIRED—Free Agent COLLEGE—None HIGH SCHOOL—Douglas (Oklahoma City) H. S. HEIGHT—5-10 WEIGHT—203 YEARS PRO—5

PRO: Far surpassed all his previous years in the NFL by leading the Browns in rushing carries and ground yardage . . . best game was a team high 93 yards against Cincinnati.

"Ken always was a hard runner, difficult to bring down because of his strong legs and low build," says Nick Skorich . . . had only 44 attempts for 153 yards in three years of infrequent ball-carrying until last season . . . injuries to Bo Scott gave Ken his chance and he responded with 537 yards on 161 carries.

"That was my most satisfying season," says Ken. "It gives you a good feeling knowing the coaches and your teammates have confidence in you."

Never attended college, but prepared for the NFL with three years of minor league ball . . . earned chance with Browns by gaining 796 yards rushing and 436 receiving with the Jersey Jays in the Continental League in 1969.

"You get some things in the minors, but you don't get to the heart of things until you reach the majors," he says. "I had a lot to learn" . . . began by leading Cleveland in kickoff returns his second and third years and admits, "It wasn't until the latter part of the 1972 season that I began to feel comfortable as a rusher. That's when I began to recognize the various defensive sets."

Somewhat short, but built like a boxer, Ken has good power and quickness, and is a strong, dependable blocker.

PERSONAL: Married Davetta Washington of Oklahoma City, March 1, 1972 . . . lives in Oklahoma City.

		RUSH	ING			
Year	Att.	Yds.	Avg.	Long	TD	
1970	1	-8	-8.0	-8	0	
1971	11 47		4.3	17	0	
1972	32	114	3.6	14	2	
1973	161	537	3.3	17	0	
Totals	205	690	3.4	17	2	
		KICKOFF	RETURNS			
Year	No.	Yds.	Avg.	Long	TD	
1970	2	44	22.0	32	0	
1971	15	330	22.0	35	0	
1972	20	473	23.7	47	0	
Totals	37	847	22.9	47	0	
		RECEIV	ING			
Year	No.	Yds.	Avg.	Long	TD	
1972	5	64	12.8	19	0	
1973	22	187	8.5	46	0	
Totals .	27	251	9.2	46	0	
	OPPON	IENTS' FUMI	BLES RECOV	ERED		
	Yeo	ır	No).		
	197	0	1			
	197	1	2			
	Totals		3			



CARLTON BUCHANAN Defensive Tackle

BIRTHDATE—March 13, 1952 BIRTHPLACE—Uvalde, Texas HOW ACQUIRED—Draft (17th in '74) COLLEGE-Southwestern State, Okla. HIGH SCHOOL-Elk City (Okla.) H. S. HEIGHT—6-2 WEIGHT—252 YEARS PRO-R

A strong performer who played in the 1972 Shrine Bowl game, he will be moved to defensive tackle after playing guard in college . . . was All-Conference player in 1972 . . . married Cheryl Joy of Elk City, Okla. on September 10, 1973 . . . resides in Elk City.



DON COCKROFT - Kicker

BIRTHDATE—February 6, 1945 BIRTHPLACE—Cheyenne, Wyo. HOW ACQUIRED—Draft (3rd in '67) COLLEGE—Adams State HIGH SCHOOL-Fountain (Col.) H. S. HEIGHT—6-1 WEIGHT—195 YEARS PRO-7

PRO: Has led the Browns in scoring the last five seasons

PRO: Has led the Browns in scoring the last five seasons and says, "You have a different feeling every year as a pro. Each year you mature a little more, mellow a bit with age." And if you are a sound, dependable kicker like Don, you also keep going up and up in the record book each autumn ... he now is fourth on the club's all-time scoring list with 514 points . . . those ahead are Lou Groza with 1,349, Jim Brown 756, and Leroy Kelly 540 . . . last year's total of 90 points was seventh-best in AFC. points was seventh-best in AFC.

Greatest single-game contribution in 1973 came in kicking four field goals for all of Cleveland's points in 12-10 victory over the Giants . . . also matched a personal distance mark with 71-yard punt against Kansas City.

Don has been the only specialist in pro football to consistently handle the difficult assignment of both punting and placekicking . . . "There is some satisfaction in being successful and knowing that no other kicker is doing what you're doing," he says. "In athletics, that's part of the challenge.

Set club record with 82 punts in 1973, and moved ahead of Gary Collins and Horace Gillom with career total of 414, greatest in the team's history . . . also needs only 88 yards to top Gillom's career high of 16,872 yards punting.

Had no competition on the team in his specialties last

year and said, "It was personally rewarding knowing that just by kicking the way I can, I could have the job. Before I'd come to camp, and even though I might be kicking well, I never was really sure what to expect. I always felt I better be kicking well right now, or I might be in trouble."

Has shown marked improvement since Alva Tabor was

hired as assistant coach in 1972 to work closely with Don in addition to overseeing all of the Browns' specialty units . . . won Thom McAn Golden Toe Award, including a handsome trophy and a \$1,000 cash prize, for his work in 1972 . . . led league in field goal accuracy with 22 of 27, and set Browns' record with a 57-yarder against Denver, second longest in

NFL history.

"In 1972 I learned to care a little less, not get too tied up in what I was doing," he says. "I relaxed a lot more. I knew the Browns weren't real happy with me after 1971, and I went to camp telling myself I was still the kicker and to let what comes come without worrying about anything. I did

give serious thought to maybe deciding to give it up if I didn't do well in '72. I'd rather be an asset than a liability."

Cleveland Touchdown Club named him the Browns' offensive player of the year in 1972, and a vote of NFL players selected him as the kicker on the All-Pro team.

PERSONAL: Married Dianna Gayle Heikes of Fountain, Col., December 19, 1964. . . two daughters: Michelle Lee (9-7-70) and Melinda Gale (2-12-73) . . is a member of Fellow. (9-7-70) and Melinda Gale (2-12-73) . . . is a member of Fellowship of Christian Athletes and does much public speaking in connection with this group . . . named in 1969 as Colorado's Pro Athlete of Year by State's Sports Hall of Fame . . . resides in Fountain.

		PLACEK	ICKING		
Year	XPA	XP	FGA	FG	TP
1968	48	46	24	18	100
1969	45	45	23	12	81
1970	35	34	22	12	70
1971	34	34	28	15	79
1972	29	28	27	22	94
1973	24	24	31	22	90
Totals	215	211	155	101	514
		PUNT	ING		
Year	No.	Yds.		Avg.	Long
1968	61	2,297		37.7	59
1969	57	2,138		37.5	55
1970	71	3,0	3,023		71
1971	62	2,5	08	40.5	59
1972	81	3,4	98	43.2	65
1973	82*	3,3	21	40.5	71
Totals	414	16,7	85	40.5	71
*Blocked-1					
		RUSH	IING		
Year	Att.	Yds.	Avg.	Long	TD
1971	1	12	12.0	12	0
1973	1	-3.0	-3.0	-3.0	0
Totals	2	9	4.5	12	0



JAMES COMBS — Linebacker

BIRTHDATE—July 29, 1952 BIRTHPLACE—Atlanta, Ga. HOW ACQUIRED—Free Agent COLLEGE—Boston College HIGH SCHOOL—Gateway (Wenonah, N. J.) H. S. HEIGHT—6-1 WEIGHT—225 YEARS PRO-R

Comes from a football family . . . his father is a high school coach who played for Washington and Lee and the Washington Redskins . . . has brother who was a high school All-American and now plays for Columbia, and two uncles who played for West Virginia and Delaware . . . was center for Boston College, but will be switched to linebacker . . . coaches like his speed and power . . . single, resides in Wenonah.



JIM COPELAND — Center-Guard

BIRTHDATE—March 5, 1945 BIRTHPLACE—Charlottesville, Va. HOW ACQUIRED—Draft (10th in '67) COLLEGE—Virginia HIGH SCHOOL-(Charlottesville) H. S. HEIGHT—6-2 WEIGHT—243 YEARS PRO-8

PRO: Could be an important year for Jim, now all the

way back from a dislocated hip that cost him the 1972 sea-

way back from a dislocated hip that cost him the 1972 season and a nagging groin pull that set back his return last summer . . . used chiefly on specialty teams in 1973 while backing up the center and guard positions.

Had just won the starting center job two years ago when struck down in the season opener . . "It was the first time any injury put me down for an entire year and I was very low," he admitted . . dedicated himself to regaining strength and mebility during the off season. and mobility during the off-season.

Spent first four years with the Browns in a supporting role, then became the starting center when Fred Hoaglin was injured midway through the 1971 season . . . Nick Skorich says, "Jim is intelligent, strong physically and seldom makes mistakes, even in practice."

Pass-blocking has been one of his strengths from the start. "Lim could pass block as a reckie and it helped

start . . . "Jim could pass-block as a rookie, and it helped him stick," recalls Skorich. "He was ahead of the other kids in camp."

PERSONAL: Married Susan Allen of Charlottesville, Va., 18, 1966 . . . two children: Jennie Michelle (12-19-67) and Wyatte James III (4-29-69) . . . resides in Charlottesville.

		KICKOFF I	RETURNS		
Year	No.	Yds.	Avg.	Long	TD
1968	1	0	-	_	_



WILL CURETON — Quarterback

BIRTHDATE—December 2, 1950 BIRTHPLACE—Meridian, Texas HOW ACQUIRED—Free Agent COLLEGE—East Texas State HIGH SCHOOL-Whiteright (Tex.) H. S. HEIGHT—6-3 WEIGHT—200 YEARS PRO-R

Sparked his college team to the NAIA Championship last year and in the process was named to the NAIA All-District squad . . . big, strong passer who was a high school high jump champion four consecutive years . . . earned four letters in college football and captained his team in his senior year . . . has a degree in accounting . . . single, senior year . . . resides in Dallas.



THOM DARDEN — Cornerback

BIRTHDATE—August 28, 1950 BIRTHPLACE—Sandusky, Ohio HOW ACQUIRED—Draft (1st in '72) COLLEGE—Michigan HIGH SCHOOL-Sandusky H. S. HEIGHT—6-2 WEIGHT—195 YEARS PRO-3

PRO: A key member of the Browns' secondary from the time he reported after being drafted in the first round two years ago . . . only interruption came last season when a severly contused hip suffered in a fall in the Houston Astro-

dome sidelined him three games.

Most dramatic moment of 1973 campaign came in early moments of second half against New York Giants . . . stepped in front of intended receiver Bob Grim to pick off a Norm Snead pass and return it 36 yards . . . play turned Browns around and they went on to overcome 10-0 deficit and eventually win, 12-10.

Had another dramatic theft in 1972 . . . intercepted a pass in the Cleveland end zone to preserve a 27-20 triumph over Denver with one minute left . . . was club's second busiest punt returner in 1973 . . . ran back nine for 51 yards

and made 10 fair catches . . . has handled 41 enemy punts in two seasons with his sure hands.

Defensive backfield coach and over-all defensive co-ordinator Richie McCabe says, "Thom is a real hitter, and

has all the physical equipment."

Thom (he prefers that spelling) admits he found it difficult his rookie year after missing early weeks of Browns' camp while with the College All-Stars . . . "I knew the coverages, but not the intricate details," he says.

"I played quite a bit on my instincts. To tell the truth, I

don't think I ever did catch up all season. Last year, I still had things I was trying to rectify. I concentrated on my job as my rookie season went along, but I didn't have a true concept of the whole defense."

The situation improved rapidly for Thom last year and he said, "Now I know the weakness of the defense in certain coverages and can be aware of them because any smart quarterback knows them, too."

Was a Consensus All-American in 1971 after winning

... won All-State honors at Sandusky High School 60 yards .

in football and basketball.

"When I was in high school they said I was too small and too slow to play in the Big Ten," he says. "When I was in college the pro scouts said I was too small and too slow to play pro ball. If you know the fundamentals, you can play football."

PERSONAL: Married Sherry Sutler of Cleveland, July 5, 1972 . . . earned a real estate license during the off-season

... resides in Warrensville Heights, Ohio.

		IN	ERCEPTI	ONS		
Year	No.	Y	ls.	Avg.	Long	TD
1972 1973	3	6		21.3 36.0	20 36	0
Totals	4	10	0	25.0	36	0
		PU	NT RETU	RNS		
Year	No.	F.C.	Yds.	Avg.	Long	TD
1972 1973	15	7	61 51	4.1 5.7	37 11	0
Totals	24	17	112	4.7	37	0
	OPP	ONENTS'	FUMBLE	S RECOVER	ED	
	Y	ear		No.		
	1	972		1		



BARRY DARROW — Offensive Tackle BIRTHDATE—June 27, 1950 BIRTHPLACE—Peoria, III. HOW ACQUIRED—Free Agent COLLEGE—Montana HIGH SCHOOL-Russell (Great Falls, Mont.) H. S. HEIGHT—6-7 WEIGHT—260 YEARS PRO-1

PRO: Drafted by the San Diego Chargers in 1973, he finished the year by playing semi-pro . . . work at rookie week-end was impressive, but no surprise to line coach Forrest Gregg, who tutored Darrow at San Diego . . . played guard for Montana but will work at tackle for the Browns.

PERSONAL: Single, resides in Bonita, Calif. . . . his father is a Deputy U. S. Marshal in Kalispell, Mont.



BOB DE MARCO — Center

BIRTHDATE—September 16, 1938 HOW ACQUIRED—Trade (see bio.) COLLEGE—Dayton HIGH SCHOOL—St. Mary's (Rutherford, N. J.) H. S. HEIGHT—6-2 WEIGHT—248 YEARS PRO-14

PRO: Kingpin of the Browns' offensive line the last two seasons and a true pro football craftsman . . . "Bob is a solid center," said Nick Skorich. "His experience in there

has been invaluable to us."

Has started every game since being acquired from Miami in late September, 1972, after Jim Copeland was lost for the season with a dislocated hip . . . now in his 14th season and says, "When I started in pro ball I said that five years would be enough. Then at the end of that time the money was getting bigger so I said 10 years. Now it's 14 and I don't know when I'll call it a career."

Admits that odd-man defenses now in vogue make his job more difficult but says, "You either adapt, or you don't play. The center is at a disadvantage at the snap of the ball because that fraction of a second gives the tackle on your nose an edge. If you snap and move, you're lost. It has got

to be a simultaneous motion.

Named by the Cleveland Touchdown Club as the Browns' offensive player of the year in 1973, Bob said, "I haven't been honored like this since I was in college" . . . has appeared three times in Pro Bowl games since being a 14thround draft choice by the St. Louis Cards in 1961 . . . was switched from defensive end to guard and then to center in the first weeks of training camp and says, "In my first practice I felt like I'd played center all my life."

Traded to Pittsburgh in 1970, but was moved along to

Miami before season began and wound up in the Super Bowl with the Dolphins . . . left the Miami squad the summer of 1972 when replaced by younger Jim Langer and considered himself retired until the Browns called.

"When I'm preparing to go against an especially quick tackle I try to lose about three pounds," says Bob. "It doesn't seem like much, but it can mean a step, or so. I really enjoy the game. I love the competition."

Enrolled at Indiana after completing high school at St.

Mary's in Rutherford, N. J., but transferred to University of Dayton and captained the team as a defensive end his senior

PERSONAL: Married Judith Bradt of Hyde Park, N. Y. on July 9, 1966 . . . four children, Anita (10-22-63), from wife's previous marriage, Jennifer (1-19-67), Debra (11-2-69) and Jason (7-25-72) . . . resides in St. Louis . . . is a sales supervisor for KOLD-Draft Inc., a commercial refrigeration company.



JOHN DEMARIE — Guard

BIRTHDATE—August 28, 1945 BIRTHPLACE—Oxnard, Cal. HOW ACQUIRED—Draft (6th in '67) COLLEGE-Louisiana State HIGH SCHOOL—LaGrange (Lake Charles, La.) H. S. HEIGHT—6-3 WEIGHT—246 YEARS PRO

PRO: Underwent off-season shoulder surgery to repair a torn muscle that troubled him throughout the entire 1973 season . . . despite the painful injury, John still performed in the determined, competent manner that has been a trademark of his gridiron career. One of the more versatile offensive linemen in the game, he's capable of playing any of the five internal positions . . . almost had to, too, in 1972 when a siege of injuries led to John's playing left guard, right tackle, and right guard at various times in the season . . . "I don't know what we would have done without him," said head coach Nick Skorich.

Prefers working at guard, especially on the right side where he has done most of his playing through seven years of pro ball . . . admits the position probably is somewhat more difficult than a few others, mostly because of the

running involved.

A weightlifting program has boosted John's strength in recent years . . . played most of his college career on the defensive line, but has worked so hard on pass protection since joining the Browns that it has become one of his chief attributes.

PERSONAL: Married Barbara Salter of Lake Charles, La., July 16, 1966 . . . three children: John Paul (1-13-68), Rebecca Ann (1-13-69) and David Jared (3-21-71).

OPPONENTS' F	UMBLES RECOVERED
Year	No.
1969 1973	1
1973	1
Totals	2



DOUG DIEKEN — Offensive Tackle

BIRTHDATE—February 12, 1949 BIRTHPLACE—Streator, III. HOW ACQUIRED—Draft (6th in '71) COLLEGE-Illinois HIGH SCHOOL-Streator H. S. HEIGHT—6-5½ WEIGHT—254 YEARS PRO-4

PRO: "Doug is rapidly becoming one of the really good offensive tackles in the league, and he's going to remain one for some time," said Nick Skorich. "He has fine ability and for some time,

he's maturing.

Has been an iron man since succeeding now retired Dick Schafrath at left tackle in the 10th game of 1971, despite knee injuries that required surgery after each of the last two seasons . . . never missed a game and regards pain as part of playing pro football.

		KICKOFF I	RETURNS		
Year	No.	Yds.	Avg.	Long	TD
1971 1973	1 2	16 14	16.0 7.0	16 7	0
Totals	3	30	10.0	16	0
		SAFE	TY		
	Year		No	o.	
	1971		1		

Played tight end in college at Illinois, but was converted to tackle upon reporting to the Browns' rookie camp in 1971 . . . admits he didn't expect to make the team at first and even kept suitcase in his car for a week while waiting to be sent home . . . "I'd played only a quarter of a game at tackle in my life before 1971," he says. "That was in the Blue-Gray game the previous winter."

"He's a good run-blocker," says Skorich. "When that ball

is alive and moving, here comes Dieken. That's the mark of


a good lineman. He's been a very pleasant surprise from

the beginning.

"Doug and Bob DeMarco were our most consistent linemen all season. Doug was the one lineman we allowed to carry the job alone against Pittsburgh, and he did fine work against Cincinnati's Sherman White and Miami's Bill Stanfill"... weighed 236 pounds when drafted, but quickly went up to 254 and has been holding that figure as a tackle.

PERSONAL: Single, has settled in Cleveland suburb of

Middleburg Heights.



JOHN GARLINGTON — Linebacker

BIRTHDATE—June 5, 1946 BIRTHPLACE—Jonesboro, La. HOW ACQUIRED—Draft (2nd in '68) COLLEGE—Louisiana State HIGH SCHOOL-Jonesboro-Hodge H. S. HEIGHT—6-1 WEIGHT—218 YEARS PRO-7

PRO: After five years in supporting roles, came into his own last season as a fulltime performer on the right side . . . "We felt John had too much ability not to be playing regu-

"We felt John had too much ability not to be playing regularly," said Nick Skorich. "We needed his speed."

"John is very deceiving. He weighs only 218 to 220 pounds, but has the strength of a man much bigger. And he has the speed to go with that strength. His pursuit has been great, and he did a fine over-all job."

"John interception against Houston, the seventh of his

Had an interception against Houston, the seventh of his career, and recovered a fumble against Pittsburgh to set up the Browns' winning touchdown five plays later.

Can handle either outside linebacker post, despite having had no experience in those areas in college. defensive end at Louisiana State . . . was in 1968 College All-Star game . . . has the nickname "Junior" . . . quiet, modest by nature and regarding his work last year says, "I don't know whether I played better, or if it was the team."

PERSONAL: Married Karon Walker of Jonesboro, La., May 29, 1965 . . . two sons: Moses (6-29-67) and Seth (2-11-69)

. . worked this year in forestry management of Continental Can Co.'s woodland's division . . . resides in Jonesboro.

		INTERC	EPTIONS		
Year	No.	Yds.	Avg.	Long	TD
1968	1	0	-	-	
1969	2	4	2.0	4	0
1970	1	6	6.0	6	0
1971	1	0	-	_	-
1972	1	10	10.0	10	0
1973	1	10	10.0	10	0
otals	7	30	4.3	10	0
	OPPOR	NENTS' FUN	BLES RECOV	ERED	
	Yes	ar	N		
19		8	1		
	196	9	2	2	
	197		1		
	197	3	1		



SVEN GARTNER — Kicker

BIRTHDATE—July 12, 1950 BIRTHPLACE—Gothenburg, Sweden HOW ACQUIRED-Free Agent COLLEGE—Indiana HIGH SCHOOL—Princeton (N. J.) HEIGHT—6-0 WEIGHT—170 YEARS PRO-R

Swedish-born soccer-style kicker earned Big Ten honors

for his placekicking duties with Hoosiers . . . biggest thrill was connecting for 51 and 52-yard field goals against Kentucky in 1972 . . . father is the Bishop of Gothenburg . singles, resides in Princeton, N. J.



CHARLES "CHIP" GLASS - Tight End

BIRTHDATE—June 25, 1947 BIRTHPLACE—Homestead, Fla. HOW ACQUIRED-Draft (3rd in '69) COLLEGE-Florida State HIGH SCHOOL—Chamberlain (Tampa, Fla.) H. S. HEIGHT—6-4 WEIGHT—235 YEARS PRO-6

PRO: Biggest battle in 1973 was coming back from surgery to correct a herniated disc performed May 22, and then surviving a blood clot that struck the day before he was to

be released from the hospital.

Was ready for his first taste of duty in the Browns' fifth pre-season game . . . "It was like being a rookie all over again," he admitted. "I was a little hesitant, maybe a little scared, for a while but toward the end of the game I felt good."

Was troubled somewhat by muscle spasms in the back during the season, but did make a pair of catches and saw

some blocking duty . . . one reception was for 47 yards against Houston . . . pro totals are 31 catches for 619 yards and five touchdowns in five seasons.

PERSONAL: His home town is Tampa, Fla. but has remained in Greater Cleveland area and maintained apartment. in Brook Park . . . married Shirley Linich of Cleveland, April 21, 1973.

		RECEIV	/ING		
Year	No.	Yds.	Avg.	Long	TD
1969	4	91	22.8	40	2
1970	19	403	21.2	t78	2
1971	1	4	4.0	†4	1
1972	5 2	61	12.2	24	0
1973	2	60	30.0	47	0
otals	31	619	20.0	†78	5
		KICKOFF I	RETURNS		
Year	No.	Yds.	Avg.	Long	TD
1970	1	0	-		-
1971	1	1	1.0	1	-
Totals	2	1	1.0	1	-
	OPPON	IENTS' FUME	LES RECOVE	RED	
	Yea	r	No		



TOM GOODEN—Kicker-Quarterback

BIRTHDATE—December 26, 1952 BIRTHPLACE—Morrilton, Ark. HOW ACQUIRED—Draft (11th in '74) COLLEGE—Harding, Ark. HIGH SCHOOL-Carlisle (Ark.) H. S. HEIGHT—6-11/2 WEIGHT—185 YEARS PRO-R

Has a strong leg and showed some punting power at spring drills for rookies . . . was an All-Conference selection at Harding and is listed in Outstanding Young Men of America . . . earned four letters in college . . . resides in Clinton, Ark.



VAN GREEN - Safety

BIRTHDATE—April 21, 1951 BIRTHPLACE—Auburndale, HOW ACQUIRED—Draft (8th in '73) COLLEGE—Shaw U. HIGH SCHOOL-Auburndale H. S. HEIGHT—6-1 WEIGHT—192 YEARS PRO-2

PRO: Exploded on the scene last year as a tall, slender rookie surprise with outstanding speed and amazing hitting rookie surprise with outstanding speed and amazing hitting power . . . was pressed into service in the deep secondary midway through the season after Thom Darden was injured, and remained in when Walt Sumner damaged a hand.

"I hustle, that's the biggest thing," says Van. "I'm used to hitting and being hit. I can protect myself because I'm always in complete control of my body."

First made his presence felt as the fastest man downfield on the kickoff units . . . says Nick Skorich, "He really came to the front as the key figure on the teams."

Riggest moment came in scooping up an enemy fumble

Biggest moment came in scooping up an enemy fumble and racing 15 yards to a touchdown against Cincinnati . . . had another recovery in the game with Minnesota.

Joined the Browns as an eighth-round choice out of Shaw University in Raleigh, North Carolina, and said, "I know I'm from a small school, but I figure hard work will give me a good chance to compete with those who played in tougher competition."

Was a 178-pound linebacker as a college freshman and played defensive end at 180 to 185 pounds . . . says, "I love to hit and I've got all the enthusiasm needed to survive. I don't think size is so important if you've got the heart to go

with it."

PERSONAL: Single, returned to his studies at Shaw this past off-season . . . made Pittsburgh Courier's All-America team plus all-NAIA . . . earned four letters in football at college and was captain in senior season . . . home is in Auburndale, Fla.

OPPONENTS'	FUMBLES	RECOVERED
Year		No.
1973		2*



CHARLIE HALL — Linebacker

BIRTHDATE—December 2, 1948
BIRTHPLACE—Yoakum, Texas
HOW ACQUIRED—Draft (3rd in '71)
COLLEGE—Houston HIGH SCHOOL-Yoakum High School HEIGHT—6-31/2 WEIGHT—225 YEARS PRO-4

PRO: One of the hardest hitting defenders on the team . . . sums up his aggressive attitude by saying, "I like to play defense. You can take it to the other guy."

Although a vigorous, bone-shaking tackler on the field, Charlie is one of the gentlest, most pleasant personalities imaginable out of uniform . . . part of it shows in off-season work he has done as a teacher's aide on the elementary level in his home town of Houston.

"I worked with the slow learners, helping them in math and reading," he says. "It was a new experience and a lot of fun. I really enjoyed it."

Became the Browns' regular left linebacker at the start of 1972 season and says, "It took me a while, but I'm used

to that left outside post and feel at home there now"... was a fullback in high school, went to college as a basketball player, and later played defensive end at the University of Houston before shifting to linebacker.

Has good range, quickness, and remarkable stamina . . . admits "Pass defense was my strong point in college. Learning to meet the run has been more of a problem for me because I'm tall."

because I'm tall."

Admires Dick Butkus "because he's so vicious against the run" and also Willie Lanier "because of the way he moves around. That's the way I'd rather play defense."

Shocked Browns' coaches by reporting at 205 pounds for annual Rookie Day in May, 1971, but was up to 220 pounds by start of season and last year once got up to 232. "That's about as much as I've ever weighed," he says.

PERSONAL: Married Ruby Riley of Houston, July 1, 1968

... son Roderic Charles (9-17-71) ... lives in Houston.

		INT	ERCEPTIC	ONS		
Year	No.	Yds	5.	Avg.	Long	TD
1972	1	12		12.0	12	0
		PUI	NT RETUR	RNS		
Year	No.	F.C.	Yds.	Avg.	Long	TD
1973	1	0	10	10.0	10	0
	OPPO	NENTS'	FUMBLES	RECOVER	ED	
	Ye	ar		No.		
	11	972		2		



BOB HERRICK - Wide Receiver

BIRTHDATE—May 26, 1952 BIRTHPLACE—Elkhart, Ind. HOW ACQUIRED—Draft (7th, 1st selection in '74) COLLEGE—Purdue HIGH SCHOOL-Elkhart H. S. HEIGHT-6-1 WEIGHT-180 YEARS PRO-R

Attended the rookie week-end in May, but because of a back ailment, he did not participate in the drills . . . however, coaches feel his speed and intelligence as a wide receiver make him a solid prospect . . . played in the Blue-Gray game last year . . . single, resides in Elkhart.



STEVE HOLDEN — Wide Receiver

BIRTHDATE—August 2, 1951 BIRTHPLACE—Los Angeles, Cal. HOW ACQUIRED—Draft (1st, 1st selection in '73) COLLEGE—Arizona State HIGH SCHOOL-Gardena (Cal.) H. S. HEIGHT—6-1/2 WEIGHT—198 YEARS PRO-2

PRO: It's a fresh start on a bright future for the promising wide receiver after a difficult year of adjustment from

college to pro ball.

"The way I feel about last year is that I've been to summer school," says Steve. "I learned the basic fundamentals. I'll remember that part, but that's all I'll think about regarding 1973. I'm going to work, but I won't worry."

Although chosen in the first round as only the 16th collegiate player drafted in the entire nation last year, Steve was mostly an observer on game days until the season finale when he caught his only three passes of the campaign for 27 yards.

"Sitting on the bench didn't make me mad," he says. "It did make me think, though. I realized that we always seemed to be in crucial games and that I couldn't get a chance. I was disappointed, but I have no particular reason for not doing better. There were a lot of little things. "It took a long time coming, but that final game in Los Angeles made me feel better. I want to start. I'm really looking forward to 1974" . . . he's expected to work more on the right side, his area in college, after operating on the left side as a rookie.

side as a rookie.

PERSONAL: Married Pat Priestly of New Orleans, June 24, 1972 . . . was a Consensus All-America, All-WAC three seasons, and Arizona State's Most Valuable Player twice . . . earned three letters in track, as well as football, and set a school long jump record . . . played in Peach Bowl, Fiesta Bowl twice, and the Senior Bowl . . . has aspirations as an actor and played in university's stage version of "The Great White Hope" . . . resides in Brook Park, Ohio.

		RE	CEIVIN	G		
Year	No.	Yds		Avg.	Long	TD
1973	3	27		9.0	17	0
		KICK	OFF RET	URNS		
Year	No.	Yds		Avg.	Long	TD
1973	7	172	!	21.5	27	0
		PUN	IT RETU	RNS		
Year	No.	F.C.	Yds.	Avg.	Long	TD
1973	2	0	19	9.5	19	0



FAIR HOOKER — Wide Receiver

BIRTHDATE—May 22, 1947 BIRTHPLACE—Los Angeles, Cal. HOW ACQUIRED-Draft (5th in '69) COLLEGE-Arizona State HIGH SCHOOL-Monrovia (Cal.) H. S. HEIGHT—6-1 WEIGHT—195 YEARS PRO-6

PRO: Took a seven-yard pass from Mike Phipps in left corner of the end zone for all the points Cleveland needed in a fine 7-3 victory over Oakland . . . also scored against Houston.

Career totals for five years now read 125 catches for 1,797 yards and seven TD's . . . says Nick Skorich, "Fair runs precision patterns, can make the key catches and is a fine

blocker.'

Longest reception of pro career was a 69-yarder in 1970 . . . average gain for every catch now stands at 14.4 yards . . . best year was 1971 when he grabbed 45 aerials for 649 yards.

RECEIVING								
Year	No.	Yds.	Avg.	Long	TD			
1969	2	21	10.5	12	0			
1970	28	490	17.5	69	2			
1971	45	649	14.4	48	.1			
1972	32	441	13.8	43	2			
1973	18	196	10.9	26	2			
Totals	125	1,797	14.4	69	7			

Played behind Paul Warfield as a rookie in 1969, then took over as starting wide receiver on the left side when Warfield was traded the next winter . . . did so well that Homer Jones, acquired for his experience when Warfield

left, retired after 1970 season.

"I like to think I've got sure hands," says Fair. "I feel I can catch any ball if it's close to me" . . . one of his abilities is to ignore impending tacklers . . . "When I know a defender is coming I figure I'm going to get hit anyway, so I might as well catch the ball," he says.

PERSONAL: Single . . . spends off-season in Cleveland area . . . resides in East Cleveland . . . holds the 120-yard high hurdles record of 138 seconds at Arizona State

high hurdles record of 13.8 seconds at Arizona State.



DON HORN — Quarterback

BIRTHDATE—March 9, 1945 BIRTHPLACE—Gardena, Cal. HOW ACQUIRED—Trade (see bio.) COLLEGE—San Diego State HIGH SCHOOL-Gardena H. S. HEIGHT—6-2 WEIGHT—195 YEARS PRO-

PRO: Saw little action his first season with the Browns in 1973, but provided valuable backup insurance for Mike Phipps with his quarterbacking experience . . . threw eight

times and completed four, including one for a touchdown.
Acquired early in 1973 after two seasons with the Denver Broncos, who had obtained him in a 1971 trade with Green Bay . . . had lost starting role at Denver in 1972 while recovering from knee surgery and a shoulder separation.

Drafted in the first round in 1967 and broke in behind Bart Starr . . . military service cost him most of 1968 season, but started last four games of 1969 while Starr was hurt and guided Packers to three victories . . . set club records in last game against St. Louis by completing 22 of 31 for 419 yards and five TD's.

Denver traded defensive end Alden Roche and the two clubs exchanged first-round draft picks in the trade for Don . . . he was passing at a 51.4 per cent clip and had 1,056 yards when injured in the ninth game of 1971 season.

yards when injured in the ninth game of 19/1 season.

"I've had my ups and downs and I've gotten discouraged at times, but like Vince Lombardi used to say it doesn't matter how many times you get knocked down, only how many times you get up," says Don . . . while adjusting to the Browns' methods last year he said, "Nick Skorich is the fifth head coach I've had in five years. There have been so many different theories and terminologies that I have to many different theories and terminologies that I have to many different theories and terminologies that I have to many different theories and terminologies that I have to many different theories and terminologies that I have to many different theories and terminologies. stop and concentrate before doing things on the field" . . the latest adjustment was completed by the season's start. however.

PERSONAL: Married Barbara Heffner of Milwaukee, February 1, 1969 . . . daughter Angie (2-25-72) . . . resides in Colorado Springs, Colo.

			PASS	ING			
Year	Att.	Comp.	Pct.	Yds.	TD	Av. Gn.	Int
1967	24	12	50.0	171	1	7.13	- 1
1968	16	10	62.5	187	2	11.69	0
1969	168	89	53.0	1,505	11	8.96	11
1970	76	28	36.8	428	2	5.63	10
1971	173	89	51.4	1,056	3	6.10	14
1972	-	-	-	-	-	-	-
1973	8	4	50.0	22	1	2.75	0
Totals	465	232	50.0	3,369	20	7.2	0
			RUSI	HING			
Year	Att.		Yds.	Avg.		Long	TD
1967	1		-2	-2.0		-2	0
1968	3		-7	-2.3		1	0
1969	3		-7	-2.3		2	1
1970	5		4	0.8		4	0
1971	6		15	2.5		10	0
1972	-		_	_		-	_
Totals	18		3	0.2		10	1



ROBERT HUNT - Running Back

BIRTHDATE—September 3, 1951
BIRTHPLACE—Toledo, Ohio
HOW ACQUIRED—Draft (14th in '74)
COLLEGE—Heidelberg
HIGH SCHOOL—Columbian (Tiffin,
O.) H. S.
HEIGHT—6-1½
WEIGHT—210
YEARS PRO—R

Most surprising of the rookie running backs at spring session, Hunt displayed speed, power and pass-receiving ability . . . was clocked at 4.7 in the 40-yard dash . . . is his college's all-time leading rusher and scorer and was Back of the Year in the Ohio Conference . . . played in Stagg Bowl and Shrine Bowl . . . also earned two track letters and owns high hurdle record at college . . . brother Joe is a defensive back at Michigan State . . . married to Gay Polch of Tiffin on July 3, 1971 . . . daughter, Jada (1-14-72) . . . resides in Tiffin.



CHUCK HUTCHISON -- Guard

BIRTHDATE—November 17, 1948
BIRTHPLACE—Canton, Ohio
HOW ACQUIRED—Free Agent
COLLEGE—Ohio State
HIGH SCHOOL—Carrollton (O.) H. S.
HEIGHT—6-3
WEIGHT—250
YEARS PRO—4

PRO: Joined club midway through last season as backup insurance on the offensive line after being released by the St. Louis Cards . . . drafted in second round by Cards in 1970.

Active for 13 games in 1971, but knee injury sidelined him much of the following season . . . earned All-America recognition at Ohio State and later played in Blue-Gray, Coaches All-America, and College All-Star games.

PERSONAL: Married Valarie Selby of Piqua, Ohio, Aug. 29, 1971 . . . son Tyler (3-21-74) . . . resides in North Ridgeville, Ohio between Cleveland and Elyria . . . worked as construction worker past off-season.



MARK ILGENFRITZ — Defensive End

BIRTHDATE—September 9, 1952
BIRTHPLACE—Honolulu, Hawaii
HOW ACQUIRED—Draft (5th in '74)
COLLEGE—Vanderbilt
HIGH SCHOOL—Sandy Springs
(Atlanta, Ga.) H. S.
HEIGHT—6-4½
WEIGHT—250
YEARS PRO—R

The big end was fastest among the linemen at rookie week-end orientation . . . played in North-South game as well as in the American Bowl . . . earned three letters at Vanderbilt and was an All-SEC choice . . . played tackle for the Commodores . . . hoping for a career in banking after football . . . single, resides in Atlanta, Ga.

KEN JACKSON — Cornerback

BIRTHDATE—August 5, 1951 BIRTHPLACE—Charleston, S. C. HOW ACQUIRED-Free Agent COLLEGE-San Diego State HIGH SCHOOL-Gardena (Calif.) H. S. HEIGHT—6-0 WEIGHT—185 YEARS PRO-1

Was with the Pittsburgh Steelers in pre-season of 1973 was an All-Conference (PCAA) selection at San Diego State one season and also as a player at University of California at Santa Barbara . . . was a high school star in football, baseball and track at same school attended by Browns' players Steve Holden and Don Horn . . . teaches high school history in the off-season . . . married Francine Chavis of Los Angeles, June 23, 1973 . . . resides in Carson, Calif.



WALTER JOHNSON—Defensive Tackle

BIRTHDATE—November 13, 1942 BIRTHPLACE—Cincinnati, Ohio HOW ACQUIRED-Draft (2nd in '65) COLLEGE-California State-Los Angeles HIGH SCHOOL—Taft (Cincinnati) H. S. HEIGHT—6-4 WEIGHT—265 YEARS PRO-10

PRO: "Walter is one of the great defensive tackles in pro football today," says head coach Nick Skorich . . . this year will round out a decade of sound, determined play by the fine lineman.

Was the foundation upon which the Browns have built a strong defensive unit . . . now stands as the elder statesman of the group despite having no experience on the line before turning pro . . . played fullback in high school and the early years of college before shifting to offensive guard and middle linebacker.

and middle linebacker.

"My first year with the Browns I used to sit there at the line reading plays," admits Walter . . . at the same time, however, he was learning from one of the masters the correct way to play defensive tackle . . . the man ahead of him when he broke into pro ball in 1965 was Dick Modzelewski, now coach of the Browns' front four.

Walter was promoted to a regular his second season after Mo retired, and the native of Cincinnati, Ohio, has been a fixture ever since.

been a fixture ever since . . . again went nearly the entire season without relief last year, a common practice for him

season without relief last year, a common practice for him ... "Walt has been bruised up quite a bit, but he's never missed a game in all those years," says Mo.

It took a siege of pneumonia to put Walter on the bench at all, and that was for less than three quarters against Minnesota after he had spent the preceding week in the hospital . . . it was on the same field in Bloomington, Minnesota, that Walt insisted on playing the entire 1969 title game despite suffering frozen fingers in eight-degree weather with a chill factor of 18 below zero.

Quick off the ball and has become one of the better pass rushers in the game, not an easy accomplishment for an internal lineman . . "Johnson and Jerry Sherk do a great job flushing out the quarterback," says Mo.

Career work has been spiced by a pair of touchdowns on fumble recoveries against New Orleans, and two pass interceptions . . . after starring at Cincinnati Taft High School and New Mexico State, transferred to Los Angeles State and gained some 700 yards rushing his first year.

"We had some real fast backs and a good running attack, so I did a lot of blocking, too," he recalls. "I was

able to help out on a lot of sweeps. They switched me to the offensive line when a regular guard was hurt."

PERSONAL: Married Gayle Combs of Cincinnati, June 30, 1962 . . . two children: Jeanne (6-24-64) and Walter Jr. (10-10-65) . . . owns home in Beachwood, eastern Cleveland suburb . . . wrestles professionally in off-season, last year went on tour of Orient.

	OPPO	NENTS' FUM	BLES RECOV	ERED	
	Yes	or	N	0.	
	196		1		
	196		1		
	196		3	3	
	197		-	2*	
_	Total		9		
	1 7 7 7 7	urned one fo			
	Ken	orned one re	טו זט		
		INTERCE	PTIONS		
Year	No.	Yds.	Avg.	Long	TD
1970	1	4	4.0	4	0
1972	1	1	1.0	1	0
Totals	2	5	2.5	4	0
		SAFI			
	Ye	ar	N	0.	
	197	70	,		
		KICKOFF	RETURNS		
Year	No.	Yds.	Avg.	Long	TD
1972	2	33	16.5	24	0



JOE JONES — Defensive End

BIRTHDATE—January 7, 1948 BIRTHPLACE—Dallas, Texas HOW ACQUIRED—Draft (2nd in '70) COLLEGE—Tennessee State HIGH SCHOOL-Dalworth (Grand Prairie, Texas) H. S. HEIGHT-6-6 WEIGHT-250 YEARS PRO-4

PRO: One of his better games last year was in a 7-3 victory over Oakland and later one of the Raiders commented, "He's as quick as any big man I've seen. He looked like a young Deacon Jones out there."

The words paid tribute to Joe's metamorphosis from a one-sided performer used chiefly on third down pass rushing situations in his early pro years to a more complete player.

player.

"He's concentrating more now than ever before," said defensive line coach Dick Modzelewski, who deserves much of the credit for helping Joe to start fulfilling his potential as a well-rounded end. "He's working more at his job, too. Joe's asking more questions, trying to learn."

Came back all the way last season after missing the entire 1972 campaign due to knee surgery required after the

left side at the outset of training camp and kept it throughout the 1973 season.

Slam-bang style of play and displays of enthusiasm captured the fans' fancy after Cleveland made Joe a second-round draft choice in 1970 . . . had a great deal to learn about the art of becoming a quality pro end, however, and the style time and eventiones. it took time and experience . . . Mo now says, "Joe's improved too much for that third down business now. He plays the run too well for that. He's also handling the traps better all the time."

Step-brother of Washington Redskins' Charley Taylor . college coach John Merritt rates Joe the most out-

standing in a long list of defensive linemen he has sent

to the pros.

PERSONAL: Married Bobbie Edwards of Dallas, October 1971 . . . daughter Shannon Renee (5-1-73) . . . resides in Dallas.



BILLY LEFEAR — Running Back

BIRTHDATE—February 12, 1950 BIRTHPLACE—Magnolia, Ark. HOW ACQUIRED—Draft (9th in '72) COLLEGE—Henderson State HIGH SCHOOL—Washington (El Dorado, Ark.) H. S. HEIGHT—5-11 WEIGHT—197 YEARS PRO-3

PRO: Should be on the verge of his most important contributions in three years with the Browns . . . after a rookie year of learning, began emerging last season as a versatile performer.

One of the fastest men on the Browns, Billy gained 135 yards rushing, 38 receiving, 337 returning kickoffs and 51

running back punts.

Most spectacular plays came on a 59-yard kickoff return against Cincinnati and a 43-yard run from scrimmage against

Houston.

"Billy has all the ability to become a top running back," says Nick Skorich . . . really is somewhat larger than he might seem and says, "I'm big enough to take the punishment"

PERSONAL: Single, resides in El Dorado, Ark. . . . continued his studies at Henderson in off-season.

		RI	USHING	3		
Year	Att.	Yds.		Avg.	Long	TD
1972 1973	3 26	135		2.0 5.2	4	0
Totals	29	141		4.9	43	0
		RE	CEIVIN	NG		
Year	No.	Yds.		Avg.	Long	TD
1973	5	38		7.6	13	0
		PUN	T RETU	IRNS		
Year	No.	F.C.	Yds.	Avg.	Long	TD
1973	7	2	51	7.3	19	0
		кіско	FF RET	URNS		
Year	No.	Yds		Avg.	Long	TD
1972 1973	15	138		23.0 22.5	29 59	0
Totals	21	475	5	22.6	59	0



MEL LONG — Linebacker

BIRTHDATE—November 22, 1946 BIRTHPLACE—Toledo, Ohio HOW ACQUIRED—Draft (11th in '72) COLLEGE—Toledo HIGH SCHOOL—Macomber (Toledo) H. S. HEIGHT—6-1/2 WEIGHT—228 YEARS PRO-3

PRO: Outstanding on the Browns' specialty teams with his speed and hard, unerring tackling ability . . . also returned six kickoffs for total of 87 yards.

Had much to learn when Browns shifted him to line-

backer after drafting him in 11th round in 1972 . . . played

defensive tackle at Toledo and helped Rockets to a winning

streak that stood at 35 straight when he turned pro. Was a "walk on" in college football and after asking for a tryout wound up as the Most Valuable Lineman in the Mid-

a tryout wound up as the Most Valuable Lineman in the Mid-American Conference his senior year . . . also a first-team All-America selection by United Press International, Associated Press, NEA, and Football Writers Assn. of America. Spent freshman year holding an eight-hour night shift job at a steel mill and playing football in the afternoons . . . Vietnam veteran and winner of the Navy Cross for gallantry after wiping out a Viet Cong machine gun nest while leading a 14-man operation while leading a 14-man operation.

PERSONAL—Single, lives in East Cleveland.

		KICKOFF	RETURNS		
Year	No.	Yds.	Avg.	Long	TO
1973	6	87	14.5	38	0



RON LOWE — Wide Receiver

BIRTHDATE—August 10, 1950 BIRTHPLACE—Griffin, Ga. HOW ACQUIRED—Free Agent
COLLEGE—Ft. Valley State
HIGH SCHOOL—Fairmont (Griffin,
Ga.) H. S.
HEIGHT—6-2
WEIGHT—190 YEARS PRO-1

Had a previous trial with the Browns in 1972 and was one of last players released that season . . . ran track past year "just to stay in shape for football" . . . slender and speedy, he set a single season mark at Ft. Valley State with 54 receptions, good for 905 yards . . . single, resides in Griffin, Ga.



ROBERT McCLOWRY — Center

BIRTHDATE—December 12, 1950 BIRTHPLACE—Chicago, III. HOW ACQUIRED—Draft (17th in '73) COLLEGE—Michigan State HIGH SCHOOL—Sacred Heart (Dearborn, Mich.) H. S. HEIGHT—6-3 WEIGHT—245 YEARS PRO-1

Coming back for another trial after having been with Browns most of pre-season period in 1973 . . . was tackle and center at Michigan State . . . comes from athletic family, older brother Jim having had great career at Holy Cross and twin brother Pat still at Michigan State . . . single, lives in Dearborn, Mich.



BOB McKAY — Offensive Tackle

BIRTHDATE—December 27, 1947 BIRTHPLACE—Seminole, Texas HOW ACQUIRED—Draft (1st, second selection in '70) COLLEGE—Texas HIGH SCHOOL-Crane (Texas) H. S. HEIGHT—6-5 WEIGHT—260 YEARS PRO-5

PRO: Handicapped by injuries much of his four-year

career since being drafted in the first round by Cleveland in 1970 . . . still has emerged as a capable, qualified right tackle.

Was the foundation of the Browns' rebuilding program the offensive line when he came out of the University of Texas with fine speed and good blocking ability . . . took charge of his position second pro year and, except for healing

Suffered broken bone in his leg the summer of 1972, but returned in time to help the team make a strong home stretch surge to a playoff spot.

Weightlifting program and a constant battle with calories keep his weight at 260 pounds, a figure that easily could go considerably higher . . . learning pass protection has been another hurdle he fought hard to clear.

PERSONAL: Single, resides in Crane, Texas . . . spent off-season continuing his studies at University of Texas in

Austin.



HUGH McKINNIS — Running Back

BIRTHDATE—June 9, 1948 BIRTHPLACE—Sharon, Pa. HOW ACQUIRED-Draft (8th in '72) COLLEGE—Arizona State HIGH SCHOOL-Farrell (Pa.) H. S. HEIGHT—6-1/2 WEIGHT—215 YEARS PRO-2 NFL, 3 Canada

PRO: With a year of adjustment from Canadian football to the National Football League style under his belt, could be an important factor in the Browns' rushing attack in 1974 . . . Nick Skorich envisions him as following in the footsteps of Bo Scott, who also came down from Canada

and blossomed his second year with Cleveland.

"Hugh is a strong, powerful runner with breakaway ability," says Skorich . . . saw only limited backfield service last season and gained 77 yards in 28 carries . . . has good quickness and catches ball well.

Was an exceptional runner in Canada, and led CFL in rushing with 1,135 yards in 1970 . . . helped Calgary to the

Grey Cup title.

PERSONAL: Married Lorain Smoot of Farrell, Pa. on Oct. 16, 1973 . . . has two adopted daughters, Dayshell (9-30-69) and Lezlie (8-27-71) . . . makes off-season home in Parma, Cleveland west side suburb.

		RUS	HING		
Year	Att.	Yds.	Avg.	Long	TD
1973	28	77	2.8	12	0
		RECE	IVING		
Year	No.	Yds.	Avg.	Long	TD
1973	3	11	3.7	12	0



RON McNEIL — Defensive End

BIRTHDATE—November 18, 1951 BIRTHPLACE—Raleigh, N. C. HOW ACQUIRED—Draft (12th in '74) COLLEGE—N. Carolina Central HIGH SCHOOL—J. W. Ligon (Raleigh) H. S. HEIGHT—6-3 WEIGHT—250 YEARS PRO-R

Aggressive player with reputation as a hitter . . . played


at 230 pounds, but will carry more in pro ball . . . All-Conference selection twice and Pittsburgh Courier All-American ... captained squad his senior year and appeared in three bowl games - Black Unity, Pelican and Fiesta . . . single, resides in Raleigh.



KEITH MOLCHAN — Linebacker

BIRTHDATE—September 10, 1952 BIRTHPLACE—Cleveland, Ohio HOW ACQUIRED-Free Agent COLLEGE-Bridgeport HIGH SCHOOL-Padua (Parma, O.) H. S. HEIGHT-6-1/2 WEIGHT-225 YEARS PRO-R

A native Clevelander whose father is a fireman in suburban Cleveland Heights, he also was an outstanding high school wrestler . . . build is typical of Browns' linebackers at a shade over six feet and 230 pounds . . . has good speed and led his college team in tackles and in interceptions . . . single, resides in Cleveland suburb of Parma.



MILT MORIN — Tight End

BIRTHDATE—October 15, 1942 BIRTHPLACE—Leominster, Mass. HOW ACQUIRED—Draft (1st in '66) COLLEGE—Massachusetts HIGH SCHOOL-St. Bernard (Fitchburg, Mass.) H. S. HEIGHT—6-4 WEIGHT—236 YEARS PRO-9

PRO: Rugged approach to the game is typified in this

try to make it a physical thing.
"I try to run right at 'em up to a point. When a big man tries to run away from pass defenders, they cut him off. Running away is useless. I figure I'm getting the yardage gained going at them, plus anything else that comes after that."

Used the formula to bowl over several defensive backs and complete a 51-yard pass play to give Cleveland a 20-20 tie with Kansas City in the closing minutes last season . . . longest pass play of the season for Cleveland.

His 417 yards topped all Browns' receivers, and average

gain of exactly 16 yards also was best of the team . . . now has career totals of 243 catches for 3,859 yards and 13

touchdowns.

Has what most regard as best hands on the club and says, "Pass receiving comes naturally for me. The blocking is something I really have to concentrate on, though. If I relax at all, that's the part which suffers. Tight end calls for versatility. That's perfect for me. I'd be just one of a thousand tackles, or a slow wide receiver. I found my place in pro football."

Has had his share of physical problems, including a foot injury as a rookie in 1966 and a ligament torn away from the bone in his knee the following season . . . biggest obstacle, though, was undergoing surgery for a herniated disc in June, 1959, and recovering in time for the regular season opener 88 days later.

Milt's 87-ward catch against Philadelphia in 1969, at the season opener 88 days later.

Milt's 87-yard catch against Philadelphia in 1968 still stands as a club record . . . He says, "I know on certain pass routes over the middle I'm going to get killed, really wiped out, but I'm getting paid to take that kind of risk."

. . Participated in Football Players Olympia in Florida Orange Bowl last winter along with teammate Greg Pruitt

and other NFL stars.

PERSONAL: Married Ellen Lyons of Cambridge, Mass., August 21, 1965 . . . son, Monte (11-8-66) and daughter, Ellen (11-20-73) . . . owns home in Mentor in neighboring Lake County just east of Cleveland . . . is developing a building on Cape Cod which will house gift business he hopes to start next year.

		RECEIV	/ING		
Year	No.	Yds.	Avg.	Long	TD
1966	23	333	14.5	32	3
1967	7	90	12.9	21	0
1968	43	792	18.4	87	5
1969	37	495	13.4	35	0
1970	37	611	16.5	36	1
1971	40	581	14.5	31	2
1972	30	540	18.0	36	1
1973	26	417	16.0	51t	1
otals	243	3,859	15.9	87	13
		RUSH	ING		
Year	Att.	Yds.	Avg.	Long	TD
1968	1	8	8.0	8	0
1969	2	30	15.0	22	0
1970	1	2	2.0	2	0
1971	1	1	1.0	1	0
l'otals	5	41	10.3	22	0
		KICKOFF	RETURNS		
		Yds.	Avg.	Long	TD
Year	No.	Tus.	449.	20113	



CHRIS MORRIS — Offensive Tackle BIRTHDATE—October 7, 1949 HOW ACQUIRED-Free Agent COLLEGE-Indiana HIGH SCHOOL—Southport (Indianapolis) H. S. HEIGHT—6-3 WEIGHT—250

PRO: A capable, dependable backup man on the offensive

YEARS PRO-3

1972 surprises . . . had the advantage of going through the Minnesota training camp the previous summer . . . originally drafted in the seventh round by the Vikings.

Broke in opposite Alan Page that first training camp and says, "I couldn't help but learn from him" . . . was so proficient in high school math that he earned an academic scholarship to Indiana . . . sought a football tryout as a sophomore and soon was offered a more rewarding athletic scholarship . . earned a regular tackle job by mid-season.

PERSONAL: Single and lives in Indianapolis where he was a sales representative for Franklin Life Insurance Co.

was a sales representative for Franklin Life Insurance Co.



ROBERT "BUBBA" PENA — Guard

BIRTHDATE—August 8, 1949 BIRTHPLACE—Falmouth, Mass. HOW ACQUIRED-Draft (4th in '71) COLLEGE—Massachusetts HIGH SCHOOL-Lawrence (Falmouth) H. S. HEIGHT—6-2 WEIGHT—250 YEARS PRO-2

PRO: Coming off second knee operation in two years and could be ready to come into his own . . . has all the size, speed and quickness necessary to become an out-

standing pro lineman.

Spent rookie year on the taxi squad, but started all 1972 pre-season games and went into the regular season as the starting right guard . . . knee damage struck midway through the campaign, however, and a repeat injury ruined his chances in 1973.

Was described as "the best offensive lineman in the Yankee Conference" by Vic Fusia, his coach at University of Massachusetts . . . voted All-East, All-New England, and Small College All-America his senior year . . . weight-lifting and handball have helped increase his strength and

ability as a pro. PERSONAL: PERSONAL: Single, resides in West Falmouth, Mass. where he taught school this year.



MIKE PHIPPS — Quarterback

BIRTHDATE—November 19, 1947 BIRTHPLACE—Shelbyville, Ind. HOW ACQUIRED—Draft (1st in '70) COLLEGE-Purdue HIGH SCHOOL-Columbus (Ind.) H. S. HEIGHT-6-3 WEIGHT-205 YEARS PRO-5

PRO: Has guided the Browns to 17 victories and a pair of ties against eight losses for a fine .680 average since stepping into the starting quarterback assignment the second game of the 1972 season.

Encountered his share of problems along with the entire offense last year, but owner Art Modell says, "Nothing that happened has changed my mind about Mike. I'm still convinced he will be a premier quarterback in the National Football League."

Mike realized one of his objectives in 1973 by boosting

Mike realized one of his objectives in 1973 by boosting his completion percentage to 49.5 . . . fell short in some other areas, but did gain a vast amount of experience in only second full season of playing on a regular basis.

"A young quarterback learns from being in the furnace," says Nick Skorich . . . comments Mike, "I believe I'm doing a lot of things better now. The play calling, for example. I really hadn't done much of it before, now I'm having a greater oportunity to do it. My over-all knowledge has increased." increased.

Finest moment last year came on an almost unbelievable play that led to a 21-16 upset of Pittsburgh . . . although

play that led to a 21-16 upset of Pittsburgh . . . although completely surrounded by charging Steelers, somehow escaped to throw a desperation 42-yard third down pass to Greg Pruitt . . . "It was the biggest play Mike ever made for the Browns," exclaimed veteran guard Gene Hickerson. Skorich describes incidents like that as "educated scrambling" . . . "I want him thinking pass first, then run," says the coach. "You hope to get the big gain, one for 20 or 30 yards, on the pass. If that doesn't come, then you try to take whatever you can running with a minimum exposure to injury."

Phipps was second only to Ken Brown in team rushing

Phipps was second only to Ken Brown in team rushing yardage with 395 last season, and led the club with a 6.6-yard per carry average . . . longest run was 27 yards against Cincinnati, but also had a 25-yarder in the final game at Los Angeles for the biggest ground gain given up by the Rams all season.

Best game in 1973 was a 13 of 26 performance for 171 yards against Kansas City . . . included was a 51-yard scoring pass to Milt Morin to complete a remarkable Browns' come-

back for a 20-20 tie.

Regarding doing his own play calling, Mike says, "It's a great feeling to make just the right call on your own and

to know you're in complete harmony with the thinking of

the coaches.

After two years of mostly watching from the bench, Mike took over starting assignment from Bill Nelsen on September 24, 1972 at Philadelphia and led Cleveland to 27-17 victory . . . Browns went on to win 10 of 13, including six in a row at one stretch, and qualify for playoff against Super Bowl champion Miami . . . barely edged by the

Most spectacular play that year was 38-yard TD strike to Frank Pitts to complete a 64-yard drive in 41 seconds and give Cleveland 21-17 decision over San Diego.

"You earn loyalty," says Mike. "You have to show your teammates you can win. Success brings friends and togetherness" . . . the learning process continues, but he appears poised for his best year yet as a pro.

PERSONAL: Married Carole Cota, January 24, 1970 . . .

son Ryan Michael (12-5-72) . . . resides in Northfield, Ohio . . . in off-season is member of commercial and industrial

. . . in off-season is member of commercial and industrial development division of Bishop Realtors.

Started 27 games at Purdue and the Boilermakers won all but five of them . . included was one against Stanford in which he completed 28 of 39 passes for 424 yards total offense . . . set Purdue career, season, single game, and Big Ten records and was first Boilermaker player ever to gain over 5,000 yards in a career (5,883 yards total offense).

Was Purdue's Most Valuable Player and honorary tricaptain in 1969 and named All-America by American Football Coaches' Assn., UPI, Sporting News and New York Daily News . . . was second in Heisman Trophy voting.

			PASSIN	IG			
Year	Att.	Comp.	Pct.	Yds.	TD	Av. Gn.	Int.
1970	60	29	48.3	529	1	8.8	5
1971	47	13	27.7	179	1	13.8	4
1972	305	144	47.2	1,994	13	6.5	16
1973	299	148	49.5	1,719	9	5.7	20
Totals	711	334	46.9	4,421	24	6.2	45
			RUSHIN	IG			
Year	Att.	Ye	ls.	Avg.	L	ong	TD
1970	11		94	8.5		26	0
1971	6		25	5.8		15	0
1972	60	2	56	4.2		17	5 5
1973	60	3	95	6.6		27	5
Totals	137	7	80	5.7		43	10



FRANK PITTS — Wide Receiver

BIRTHDATE—November 12, 1943 BIRTHPLACE—Atlanta, Ga. HOW ACQUIRED—Trade (see bio.)
COLLEGE—Southern U. HIGH SCHOOL-Archer (Atlanta) H.S. HEIGHT—6-2 WEIGHT—195 YEARS PRO-10

PRO: Began the 1973 season with a pair of touchdown catches, the second of which iced the game, in an Opening Day 24-14 victory over Baltimore . . . went on to lead the Browns in receptions (31) and scoring catches (4).

Browns in receptions (31) and scoring catches (4).

"He's been a big playmaker for us," says Nick Skorich.
... career totals now stand at 172 catches for 2,874 yards, and 27 TD's ... average gain has been 16.7 yards through nine seasons of pro ball.

Two of his most important grabs since joining the Browns, just prior to the 1971 regular season in a trade with Kansas City, came in 1972 ... took a 38-yarder from Mike Phipps deep in the end zone with 41 seconds left for a 21-17 victory over San Diego, and got Cleveland rolling against Cincinnati with a 50-yard TD ... also went 80

yards against the New York Jets the same season.

Drafted in fourth round in 1965 and has been clocked Drafted in fourth round in 1965 and has been clocked in 9.5 seconds for 100 yards . . . Chiefs acquired Otis Taylor and Gloster Richardson that same year and it wasn't until 1968 that Frank had his first real chance . . . promptly grabbed 61 for 1,125 yards in two seasons before knee injury slowed him in 1970 . . . surgery corrected problem.

Returned a few kickoffs and punts at K. C. and proved to be an all-around threat by making frequent gains on end-around plays . . worked it three times for 37 yards in 1969 Super Bowl game against Minnesota . . . also was in first Super Bowl game against Green Bay in 1967.

"I always wanted to be a running back," says Frank. "I've never played there, though. I've always known I'm not good enough at that position" . . first starting assignment as a Browns' wide receiver came in ninth game of 1971 when he stepped in for Gary Collins.

when he stepped in for Gary Collins.

Also is an antique car buff and drives a 1936 Pontiac around his hometown of Atlanta, Ga. . . , bought it for \$85

and has turned down offers of up to \$7,000.

PERSONAL: Married Diane Guidry of Atlanta, June 19, 1965 . . . three children: Marva (7-6-66), Frank Maurice (12-5-68) and Moniki Diane (5-17-73) . . . resides in Atlanta . . . works for Liggett & Myers Tobacco Co. as district manager.

		RECEIV	ING		
Year	No.	Yds.	Avg.	Long	TD
1965	1	11	11.0	11	0
1966	1	11	11.0	11	0
1967	4	131	32.8	59	1
1968	30	655	21.8	90	6 2 2 4
1969	31	470	15.8	50	2
1970	11	172	15.6	54	2
1971	27	487 620	18.0 17.2	t53	8
1972 1973	36 31	317	10.2	180 126	4
Totals	172	2,874	16.7	90	27
		RUSH			
Year	Att.	Yds.	Avg.	Long	TD
1967	3	19		15	1
1968	11	107	6.3 9.7		
1969	5	28		22	0
1970	5	84	5.6 16.8	11 42	
	3	29		13	0
1972			9.2		
Totals	27	267	9.9	42	1
		KICKOFF I	RETURNS		
Year	No.	Yds.	Avg.	Long	TD
1965	5	100	20.0	36	0
1966	0	38L	_	38	0
1967	0	9L	-	9	0
1971	9	238	26.4	35	0
Totals L—Lat	14	385	27.5	38	0
	ciui				
		PUNT RE	4 4 17 1 1 1		1.50
Year	No.	Yds.	Avg.	Long	TD
1965	1	4	4.0	4	0
1966	1	21	21.0	t21	1
Totals	2	25	12.5	t21	1



BILLY PRITCHETT - Running Back

BIRTHDATE—February 22, 1951 BIRTHPLACE-Mart, Texas HOW ACQUIRED-Draft (6th in '74) COLLEGE-W. Texas State HIGH SCHOOL-Van Vleck (Texas) H. S. HEIGHT—6-31/2 WEIGHT—230 YEARS PRO-R

Big, power runner . . . could be the biggest back the Browns have had since Marion Motley . . . modest, polite youngster, he has strong ambition to be "the best in pro football" . . . was All-Missouri Valley in 1972 . . . suffered knee injury last season . . . has top speed for a big back . . . ran the 40-yard sprint last spring in 4.9 seconds and carrying 249 pounds when he did it . . . has good hands and reputation for solid blocking. . . single, resides in Morton, Texas.



GREG PRUITT — Running Back

BIRTHDATE—August 18, 1951
BIRTHPLACE—Houston, Texas
HOW ACQUIRED—Draft (2nd,
1st selection in '73)
COLLEGE—Oklahoma
HIGH SCHOOL—Elmore (Houston) H. S.
HEIGHT—5-10
WEIGHT—190
YEARS PRO—2

PRO: "Greg is a game-breaker with his fantastic speed and ability. He keeps you on the edge of your seat all the time."

Nick Skorich said it and anyone who saw the Browns' new mighty mite in his rookie campaign as a pro readily agrees . . . club owner Art Modell describes Greg as "one of the most exciting runners Cleveland has had."

His immediate contributions after spending the early part of the summer with the College All-Stars were returning kickoffs and punts . . . was so effective with his darting, jet-like bursts that he led the Browns in both departments.

His 28.3-yard average on kickoffs was third best in AFC and fourth in entire NFL . . . also second-highest in Cleveland history . . . included were returns of 54 and 47 yards . . . punt return figure of 11.3 was fourth in AFC, fifth in NFL and included a 46-yarder.

Greg was used sparingly in the backfield through the first 11 games, then was unleashed and exploded against Kansas City for 110 yards . . . it was his 65-yard dash that ignited an amazing Browns' rally for two touchdowns in the last six minutes for a 20-20 tie.

The previous week he had returned a kickoff 38 yards, gained 42 yards on a miraculous pass play by Mike Phipps with two minutes left, and scored the winning touchdown two plays later on a 19-yard sweep to upset Pittsburgh, 21 to 16 . . . also ripped off a 53-yard TD run against Houston.

Greg's 65-yard dash was the longest by a Cleveland ball carrier since Leroy Kelly went the same distance against New Orleans in 1968 . . . Browns trailed K.C. 20-6 at the time and tight end Milt Morin later said, "When you feel nothing is going well and see a play break big like that you realize a lot of them can go that way. A play like that picks up everyone's morale."

Veteran center Bob DeMarco, charged with the job of helping open cracks for Greg, commented, "It's exciting blocking for a guy like him. All he needs is a shield and he's gone." . . . combined yardage by all methods as a rookie was excellent 976.

Admits he had a great deal to learn his first year and says, "Sometimes I was a week behind in my plays" . . . clocked at 4.5 seconds for 40 yards by Browns . . . was drafted early in second round.

"A little guy has more incentive," says Greg. "He has to go harder all the time. It has developed my style of

running, which is to keep moving. I was 4-ft., 3-in. when I started sports in junior high school. By the time I got to Oklahoma, I was 5-7½. Now I'm 5-9¾ and hope I'm still growing."

Was runner-up to Nebraska's Johnny Rodgers in balloting for 1972 Heisman Trophy after outstanding career at Oklahoma . . . rushed for 1,665 yards in 1971 (9.4 average), and 938 yards in 1972 despite having opponents keying on him . . . chosen All-Big Eight, Consensus All-American, and Player of the Year by Washington Touchdown Club . . . named outstanding player in the Hula Bowl, also played in Sugar and Bluebonnet bowls . . . scored career total of 40 TD's in college . . . played as tight end in high school and caught over 80 passes in senior year.

Majored in journalism and was outstanding trackman at Oklahoma . . . drives car with "Super Sport" lettered in gold leaf on the back.

PERSONAL: Single and resides in Houston . . . returned to further studies at Oklahoma past off-season.

			R	USHIN	G					
Year	Att	i.	Yds.		Avg.		Lo	ng	TD	
1973	6	51	369		6.1		6	5t	4	
			RE	CEIVII	NG					
Year	N	o.	Yds.		Avg		L	ong	TD	
1973		9	110		12.2			42	1	
			KICK	OFF RE	TURN	S				
Year	N	lo.	Yds.		Avg		L	ong	TD	
1973		16	453		28.3			54	0	
			PUNT	RETUI	RNS					
Year	No	o	F.C.	Yds.		Avg.		Long	TD	
1973	1.	6	3	180		11.3		46	0	
			P	ASSIN	G					
Year	Att.	Comp	Pct		Yds.	. 1	D	Av. G	n.	Int
1973	1	-	-		-	-	-			-



MIKE PUESTOW - Wide Receiver

BIRTHDATE—February 2, 1952
BIRTHPLACE—Okauchee, Wis.
HOW ACQUIRED—Draft (10th in '74)
COLLEGE—N. Dakota State
HIGH SCHOOL—Oconomowoc (Wis.)
H. S.
HEIGHT—6-2
WEIGHT—200
YEARS PRO—R

A wide receiver who lists among his biggest thrills as being drafted by the Browns and "working with Lar Lugovitch of the New York Dance Company" . . . a multi-talented football player who set reception records at the college, Puestow also is an accomplished modern dancer-singer who had a major role in the production of "Mame" . . . he also is a member of the Orchesis, a modern dance society and spends his free time working in research in a State Mental Health hospital . . . was All-Conference and is an excellent blocker . . . single, resides in Okauchee, Wis.



GLOSTER RICHARDSON Wide Receiver

BIRTHDATE—July 18, 1942 HOW ACQUIRED—Trade (see bio.) COLLEGE-Jackson State HIGH SCHOOL-Coleman (Greenville, Miss.) H. S. HEIGHT—6-2 WEIGHT—200 VEARS PRO_8

PRO: The team's first replacement at both wide receiver posts last year and caught 12 passes for 175 yards.

Caught the 16th scoring pass of seven-year pro career in last year's game at Cincinnati . . . also had his longest gainer in two years, a 32-yarder, the same afternoon . . . earlier in the season went 28 yards against the New York Giants, and followed up with fourth-quarter catches of 17 and 25 yards to help set up decisive field goals in a 12-10 victory.

The lanky receiver joined the Browns from the Oakland Raiders in September, 1972... originally drafted in seventh round by Kansas City in 1965 and always has been noted for his unusual speed... turned pro the same year the Chiefs also selected Otis Taylor and Frank Pitts.

Caught 62 passes for 1,258 yards and 10 touchdowns before being traded to Dallas in 1971... Cowboys sent him

to Oakland a year later ... brothers Willie and Tom also played at Jackson State, then went into pro ball ... says longtime competition with his brothers helped sharpen his play.

PERSONAL: Married Betty Neal of Greenville, January 31 1966 . . . daughter, Glasetta (7-18-67) . . . resides in Chicago.

		RECEIVI	NG		
Year	No.	Yds.	Avg.	Long	TD
1967	12	312	26.0	56	2
1968	22	494	22.5	t92	6
1969	23	381	16.6	39	2
1970	5	171	34.2	61	2
1971	8	170	21.3	45	3
1972	1	7	7.0	7	0
1973	12	175	14.6	32	1
Totals	83	1,710	20.6	t92	16
		RUSHIN	IG		
Year	No.	Yds.	Avg.	Long	TD
1968	1	-3	-3.0	-3	0
1973	3	-10	-3.3	4	0
Totals	4	-13	-3.3	4	0



NICK ROMAN — Defensive End

BIRTHDATE—September 23, 1947 BIRTHPLACE—Canton, Ohio HOW ACQUIRED-Free Agent COLLEGE-Ohio State HIGH SCHOOL-McKinley (Canton) H. S. HEIGHT—6-3 WEIGHT—244 YEARS PRO-5

PRO: Originally signed as a free agent during a rash of team injuries at defensive end in 1972, and goes into this season with 20 consecutive starting assignments . . . says Nick Skorich, "He's an excellent competitor who doesn't know how to spell the word 'quit'."

Although originally drafted by Cincinnati in the 10th round of 1970 draft for use primarily in passing situations because of his rushing ability, has become a dependable

performer in all phases of play.

"I never really felt I had a chance to show what I could do in Cincinnati," says Nick. "I felt I had the potential to play, but became discouraged. Everything's a matter of chance and opportunity in pro football.

"Experience is the best thing going for you and I never got it until I joined the Browns. Now I feel I'm closer to being an all-round player although you're never really a com-

being an all-round player, although you're never really a complete player from the time you start to the time you stop."

Knee surgery cost him a season at Ohio State and he insists the leg hasn't bothered him for years, although his hobbling gait keeps people wondering . . . "I've always walked like a farmer and people think I'm hurting when I'm net' he says." I'm not," he says.

Was released by Cincinnati in the summer of 1972 and spent a short spell with Atlanta before coming to Cleveland .. scored his first touchdown since high school with an

interception and 36-yard run against Buffalo in 1972. PERSONAL: Has become year-round resident of Cleveland area, residing in Shaker Heights . . . married Barbara Klein of South Euclid, Ohio, March 11, 1973 . . . works as insurance representative for MONY in Cleveland.

		INTERCE	PTIONS		
Year	No.	Yds.	Avg.	Long	TD
1972	1	36	36.0	t36	1
	OPPO	NENTS' FUN	ABLES RECOV	ERED	
	Ye	ear	1	No.	
	19	73		1	



JIM ROMANISZYN — Linebacker

BIRTHDATE—September 17, 1951 BIRTHPLACE—Titusville, Pa. HOW ACQUIRED—Draft (13th in '73) COLLEGE-Edinboro State HIGH SCHOOL-Titusville H. S. HEIGHT—6-2 WEIGHT—224 YEARS PRO-2

PRO: One of the more pleasant surprises to come out of the Browns' 1973 draft . . . although picked in the 13th round and without previous experience on defense, came on strong as linebacker insurance and an important factor on specialty teams.

"He's quick, smart and a good hitter," says Nick Skorich. "We definitely feel he's a player with a future in pro football." . . . played fullback, halfback, flanker, tight end and even tried quarterback during college years at Edinboro State, but was primarily a ball carrier.

		KICKOFF	RETURNS		
Year	No.	Yds.	Avg.	Long	TD
1973	2	21	10.5	16	0

Became first player in school's history to gain more than 1,000 yards in both rushing and receiving . . . came to Browns somewhat concerned about being switched to defense, but said, "I do have the advantage of knowing a lot of the techniques of offensive players. It helps me in my reactions.

Worked chiefly at right linebacker as a rookie, but also had considerable practice time in the middle . . . occa-

sionally went in as a fourth linebacker in passing situations. PERSONAL: Single, resides in Titusville, Pa. . . . works at winter ski resort . . . was one of few athletes in Pennsylvania to make All-Conference teams in both football and basketball . . . lettered three times in basketball for Edin boro's Fighting Scots, and set nine running marks in football.



CLARENCE SCOTT — Cornerback

BIRTHDATE—April 9, 1949 BIRTHPLACE—Atlanta, Ga. HOW ACQUIRED—Draft (1st in '71) COLLEGE—Kansas State HIGH SCHOOL-Trinity (Decatur, Ga.) H. S. HEIGHT—6-0 WEIGHT—180 YEARS PRO-4

PRO: "Clarence is a sure tackler, a great competitor, and the most consistent member of our secondary," says Nick Skorich . . . "He did as good a job as any cornerback we played against or saw on film, and he's better than most."

Others agreed, as evidenced by Clarence being named to the American Conference All-Star Team and voted by the

to the American Conference All-Star Team and voted by the coaches to the AFC squad in the Pro Bowl . . . also honored along with Bob Babich and Bob DeMarco by Cleveland Touchdown Club as club's outstanding players in 1973.

Led Browns in interceptions with five, including a 45-yarder for a touchdown in 24-14 opening day victory over Baltimore . . reminiscent of 1972 opener in which he grabbed a blocked field goal kick and ran 55 yards against Green Bay for his first TD as a pro.

"Clarence was good in 1972, but he's even better now," says Skorich. "He's become much smarter in his play. It's hard to fool him now"

It's hard to fool him now."

Despite rather frail appearance, he is one Despite rather frail appearance, he is one of the hardest-hitting, most effective tacklers on the team . . . "Tackling is really mental," he says. "It's mostly desire rather than technique. In a game situation with everything coming at you full speed, if you want to tackle you will. If not, the effort won't be there.

"Tackling those backs isn't as bad as the average person thinks. Actually, I can inflict more damage on them than they can on me. I'm aware of the injury possibility, but I protect myself. I haven't had a really bad experience vet."

Not that Clarence is made of iron . . . he admits, "The time I feel it is Monday morning. I'm pretty sore in the shoulders and upper body where the contact is made. But the running game has sort of taken dominance over the passing game and I realize I must be that much stronger against the run. Forcing and making tackles can be as important as knocking down a pass or parking an interesting." portant as knocking down a pass or making an interception."

		INTERCER	TIONS		
Year	No.	Yds.	Avg.	Long	TD
1971	4	47	11.8	21	0
1973	5	71	14.2	145	1
otals	9	118	13.1	145	1

TOUCHDOWN 1972 — Returned blocked field goal attempt 55 yards

Drafted No. 1 in 1971 and was an instant hit . . . stepped in for Erich Barnes in the second quarter of the pre-season opener that summer and has been a fixture ever since . . . intercepted four passes as a rookie . . . has an ambition to become the best cornerback in pro football and hasn't far to go, if he isn't already there.

PERSONAL: Single, resides in Atlanta, Ga. . . . worked

with underprivileged children in the Atlanta area during the off-season . . . co-captained Kansas State and had career totals of 12 interceptions, 105 unassisted tackles and 80 assists in college . . . selected on many All-America first teams and every All-Big Eight team . . . was wide receiver in high school.



DAN SCOTT — Guard

BIRTHDATE—January 18, 1952 BIRTHPLACE—Amityville, N. Y. HOW ACQUIRED-Draft (9th in '74) COLLEGE-Ohio State HIGH SCHOOL-Amityville H. S. HEIGHT-6-2 WEIGHT-260 YEAR'S PRO-

Strong and quick for a man his size, he surprised onlookers in spring session with his speed . . . only one lineman, who weighs 12 fewer pounds, was faster than Scott in the 20-yard test . . . played backup role to John Hicks at Ohio State, but scouts claim he could be a regular in pros ... has great determination to succeed and the physical credentials to do it . . . single, resides in Amityville.



ROBERT "BO" SCOTT—Running Back

BIRTHDATE—March 30, 1943 BIRTHPLACE—Connellsville, Pa. HOW ACQUIRED-Draft (3rd in '65) COLLEGE-Ohio State HIGH SCHOOL-Connellsville H. S. HEIGHT—6-3 WEIGHT—215 YEARS PRO-6 NFL, 4 Canada

PRO: Anxious to make up for an almost totally lost season in 1973 due to a series of injuries and a bout with pneumonia . . . carried only 34 times for 79 yards, and caught six passes for 23 yards . . . underwent knee surgery at season's end.

"It was such a helpless feeling with all my problems," he says. "I never experienced anything like it. If any of it had been my fault, something I might have controlled, I'd have felt differently."

Troubles began almost immediately with an Achilles tendon problem in training camp . . . just when that finally cleared up, Bo injured a knee . . . then came the pneumonia . . . his absence took away an important part of the club's attack.

Nick Skorich calls him, "The complete back, he does it all" . . . that includes rushing with power, catching passes, and blocking . . . has gained 2,038 yards on the ground, 804 in the air, and 722 returning kickoffs since joining the Browns from the Canadian Football League in 1969.

Originally drafted by Cleveland in the third round in 1965, but elected to go first from the Ohio State campus to Ottawa because the Browns already had Jim Brown and Ernie Green . . . led CFL in rushing in 1967 and gained total of 2,993 yards in four seasons . . . earned berth on Canadian All-Star team three times.

Browns' four-year wait for his services was well worth-while . . . was third in NFL kickoff returns in 1969 and set club records of 722 yards and 28.9-yard average . . . "There was no doubt in my mind about being able to play in the NFL," he said . . . became a major factor in Cleveland backfield in 1970.

Skorich says, "Bo is a punishing runner. He hurts people. He also catches the ball just about as well as

anybody on the squad."

PERSONAL: Married Mary Jane Mitchell of Columbus, Ohio, November 16, 1964 . . . three children: Robin (8-13-65), Shawn (1-6-67) and Eeron (9-14-69) . . . now spends off-season in Columbus.

		RUSH	ING		
Year	Att.	Yds.	Avg.	Long	TD
1969	44	157	3.6	20	0
1970	151	625	4.1	163	
1971	179	606	3.4	35	9
1972	123	571	4.6	27	2
1973	34	79	2.3	20	9 2 0
otals	531	2,038	3.8	t63	18
		RECEIV	/ING		
Year	No.	Yds.	Avg.	Long	TD
1969	6	25	4.2	14	0
1970	40	351	8.8	24	4
1971	30	233	7.8	35	1
1972	23	172	7.5	30	0
1973	6	23	3.8	5	1
otals	105	804	7.7	35	6
		KICKOFF I	RETURNS		
Year	No.	Yds.	Avg.	Long	TD
1969	25	722	28.9	65	0
	OPPOI	NENTS' FUME	LES RECOV	ERED	
	Ye		No		
	196	59	2		



TED SEELS - Safety

BIRTHDATE—January 15, 1951
BIRTHPLACE—Charleston, S. C.
HOW ACQUIRED—Free Agent
COLLEGE—Bishop
HIGH SCHOOL—Charles A. Brown
(Charleston) H. S.
HEIGHT—6-1/2
WEIGHT—195
YEARS PRO—R

A free agent with the Browns in 1973, but who chose a trial with the Boston Red Sox baseball club, Seels will make first appearance with the Browns this summer . . . Seels posted a 4.65 clocking in spring sprints over 40 yards and is extremely quick . . . was an All-American baseball player in college and three-year letterman in football . . . single, resides in Charleston where he works as a longshoreman.



MIKE SEIFERT - Defensive End

BIRTHDATE—March 30, 1951 BIRTHPLACE—Kiel, Wis. HOW ACQUIRED—Draft (13th in '74) COLLEGE—Wisconsin HIGH SCHOOL—Kiel H. S. HEIGHT—6-3 WEIGHT—245 YEARS PRO—R

Outstanding collegiate tackle who also is experienced at defensive end . . . was leading tackler on the squad at Wisconsin and top pass rusher . . . his height and weight make him one of biggest Browns rookies . . . was a high school high jump champion, too . . . single, resides in Kiel.



JERRY SHERK — Defensive Tackle

BIRTHDATE—July 7, 1948
BIRTHPLACE—Grants Pass, Ore.
HOW ACQUIRED—Draft (2nd in '70)
COLLEGE—Oklahoma State
HIGH SCHOOL—Grants Pass H. S.
HEIGHT—6-41/2
WEIGHT—255
YEARS PRO—5

PRO: "Jerry and Walter Johnson have been the heart of our defense," says Nick Skorich. "You hear all that talk about Joe Greene of Pittsburgh, but the attention should be going to Jerry."

Played in first Pro Bowl game last winter after another outstanding season on Browns' line . . . although quiet and gentle by nature, admits he relishes sacking quarterbacks

... "It would be silly for any defensive lineman to say he doesn't," says Jerry. "You like to see them get up slow, and sort of shake their head as they go back to the huddle. I would never want to maim them, but I've put a few out of games."

Jarring tackle on Mike Garrett shook the ball loose and helped set up a late touchdown in 16-16 tie with San Diego last season . . . Says Jerry, "You must be an offensive defensive player at all times."

Line coach Dick Modzelewski says, "Jerry and Walt work together as a team, more now than ever before. Both of them even practice at full speed. There is no loafing and it sets a good example for the younger players on the line and on the team."

Drafted second by Cleveland in 1970 and was the club's only rookie starter that season . . . honored by the Cleveland Touchdown Club as the Browns' outstanding defensive player in 1972 . . . Johnson had won the award the previous year . . . triggered the trade of Marvin Upshaw to Kansas City with work in rookie camp . . . Browns used the draft choice for Upshaw to select linebacker Charlie Hall the following winter.

Was outstanding wrestler in high school, junior college, and won Big Eight heavyweight title at Oklahoma State . . . "Defensive play is a lot like wrestling," he points out. "There is so much jerking and pulling. A defensive tackle has the equivalent of a takedown in wrestling. You never really throw an offensive lineman down, but you do throw him out of your way. It's really an art."

Jerry adds, "Mo seems to be letting me develop my own style" . . . says Mo, "All I do is correct him now and then. He's a veteran now."

PERSONAL: Single, resides in Cleveland suburb of Westlake.

	OPPOI	VENTS' FUM	BLES RECOV	ERED	
	Ye	ar	N	o.	
	197 197 197	71		1 2 1	
	Tota			4	
		INTERC	PTIONS		
Year	No.	Yds.	Avg.	Long	T
1971	2	3	1.5	3	0

LESTER SIMS — Defensive End

BIRTHDATE—September 2, 1950 BIRTHPLACE—Phenix City, Ala. HOW ACQUIRED-Draft (2nd in '72) COLLEGE—Alabama State HIGH SCHOOL-South Girard (Phenix City) H. S. HEIGHT—6-4 WEIGHT—250 YEARS PRO-1

PRO: Realization of a promising future has been delayed so far by knee problems that required surgery twice since

the Browns drafted him two years ago.
Missed entire 1972 campaign after first being injured in third pre-season game . . . spent remainder of the year rehabilitating the leg . . last season was on the inactive list and had calcium deposits removed from the knee at the close of the campaign.

Has the size and quickness to become a fine defensive end . . . played both end and tackle at Alabama State, and captained the team his last two years . . . also used as an

offensive tackle on occasion in college.

First exposure to football came his junior year in high school . . . started his first game, then was benched and quit the team after the fifth game . . . returned the following

year and won regular duty.

Played in Black All-Star Game, Blue-Gray Game and the Senior Bowl , named defensive player-of-the-year

by Pittsburgh Courier.

PERSONAL: Married Delois Sanders of York, Ala., Dec. 23, 1972 . . . resides in Cleveland suburb of Warrensville Heights.



BRIAN SIPE — Quarterback

BIRTHDATE—August 8, 1949 BIRTHPLACE—San Diego, Cal. HOW ACQUIRED—Draft (13th in '72) COLLEGE-San Diego State HIGH SCHOOL-Grossmont (La Mesa, Cal.) H. S. HEIGHT—6-1 WEIGHT—195 YEARS PRO-1

PRO: Still waiting for first chance after two years of grooming behind more experienced quarterbacks . . . entire game action so far has come in occasional pre-season opportunities.

opportunities.

Completed 10 of 15 passes for 120 yards and one touchdown in the summer of 1973, and did well in work against Detroit his first year up from San Diego State.

"I've always had a strong arm as far back as I can remember," says Brian. "In baseball, catcher was my primary love, but I always wound up as a pitcher whether I liked it or not. I tried a lot of positions in high school football, but they finally stuck me at quarterback. I guess it was partly because I was close to six feet tall."

Was national passing champion in 1971 and broke 11 school records held by Dennis Shaw . . . another former San Diego State star was Don Horn, now a teammate of Brian's on the Browns . . . played in East-West Shrine Game and American Bowl Classic after 1971 season, serving as

and American Bowl Classic after 1971 season, serving as team captain in both games. Outstanding in all sports at Grossmont High School and calls gaining passing title and winning Little League World Series among his biggest sports thrills.

PERSONAL: Married Jeri Frame of San Diego, June 24,

1973 . . . just purchased home in Leucadia, Cal., near San

Diego.



KEN SMITH — Tight End

BIRTHDATE—July 25, 1951
BIRTHPLACE—Malakoff, Texas
HOW ACQUIRED—Free Agent
COLLEGE—New Mexico HIGH SCHOOL-Malakoff H. S. HEIGHT—6-4 WEIGHT—225 YEARS PRO-2

PRO: Was the only free agent rookie to make the Browns' roster in 1973 . . . worked chiefly on specialty units, but did some blocking in double tight end short yardage situations when Chip Glass was ailing.

"We liked him as an athlete in college," says Nick rich. "He was light, but we figured he'd add about 20 nds" . . . Ken's weight was well on the way up by the Skorich. pounds"

pounds"... Ken's weight was well on the way up by the time he reported to training camp as a 215-pounder... now is up around 225.

"We ran so much at New Mexico that hardly anybody knew about me," says Ken. "I guess I was lucky Mr. (Bob) Nussbaumer saw me in a game against lowa State when I caught five passes. All I ever wanted was the chance and now I'm getting it."

PERSONAL: Single his home is in Houston.

PERSONAL: Single, his home is in Houston.



CHARLES SMYRL — Tight End

BIRTHDATE—March 8, 1952 BIRTHPLACE—Manchester, N. H. HOW ACQUIRED—Free Agent COLLEGE—Syracuse HIGH SCHOOL-Memorial (Manchester) H. S. HEIGHT—6-4 WEIGHT—225 YEARS PRO-R

Played linebacker for the Orangemen but is being tried at tight end with the Browns . . . possesses excellent speed for a big man and was considered tough tackler at Syracuse.



JEFF STEVENS — Running Back BIRTHDATE—October 13, 1949 BIRTHPLACE—Cleveland, Ohio HOW ACQUIRED-Free Agent COLLEGE—Hillsdale HIGH SCHOOL—Shaker Heights (0.) H. S.

HEIGHT-6-21/2 WEIGHT-232 YEARS PRO-R

Another of the big running backs signed by the Browns, he transferred from Tennessee to Hillsdale where he garnered three letters in football and two in track . . . a graduate of Shaker Heights, O. High School . . . works as a probation officer in off-season and summers . . . single, resides in Cleveland.



JIM STIENKE — Cornerback

BIRTHDATE—November 7, 1950 BIRTHPLACE—Houston, Texas HOW ACQUIRED—Draft (2nd, 2nd selection in '73) COLLEGE-S. W. Texas State HIGH SCHOOL-L. B. Johnson (Johnson City, Texas) H. S. HEIGHT—5-11 WEIGHT—182 YEARS PRO-2

PRO: Ready to challenge for a starting cornerback job after understudying Ben Davis as a rookie . . . made biggest

contribution on the specialty units.

Drafted in second round in 1973, but admits, "I was so small in high school that I didn't think much about playing pro ball. Then I began to get bigger and put on weight"
. . . now has all the size and quickness necessary to play in a pro secondary.

Was All-Conference, All-Texas and NAIA All-America his senior year at Southwest Texas State . . . played in Senior Bowl . . . also earned outstanding track credentials with a time of 9.6 seconds for the 100-yard dash, and 21.9 seconds

for the 220.

PERSONAL: Married Kathy Branyon of Austin, Dec. 23, 1972 . . . resides in Austin . . . father was communications chief at the ranch of the late President Lyndon Johnson.



DAVE SULLIVAN — Wide Receiver

BIRTHDATE—January 31, 1951 BIRTHPLACE—Steelton, Pa. HOW ACQUIRED—Draft (15th in '73) COLLEGE-Virginia HIGH SCHOOL—Steelton Highspire H. S. HEIGHT-5-111/2 WEIGHT-185 YEARS PRO-1

PRO: "Dave has moxie and quickness," says receiver coach Fran Polsfoot . . . proved a tenacious scrapper and earned a spot on the 47-man roster his rookie season last year despite modest size . . . was activated for one game. Set number of pass reception marks at Virginia, and was named to the All-Conference team . . . also received All-America honorable mention described by college

All-America honorable mention . . . described by college coach as "a player who runs excellent patterns and can put points on the board" . . . played in Blue-Gray and Senior Bowl games . . . returned to Virginia in off-season for additional attribute. tional studies.

PERSONAL: Single, resides in Steelton, Pa.



GERRY SULLIVAN Offensive Tackle

BIRTHDATE—January 15, 1952 BIRTHPLACE—Oak Park, III. HOW ACQUIRED-Draft (7th, 2nd selection in '74) COLLEGE—Illinois HIGH SCHOOL-Oak Park H. S. HEIGHT-6-4 WEIGHT-250 YEARS PRO-R

Worked as a center and a tackle for the Illini, he will concentrate on tackle with the Browns . . . played in East-West game and the Hula Bowl . . . solid performer who earned Big Ten honorable mention and three letters at Illinois . . . scouts believe he has fine potential . . . single, resides in Oak Park.



WALT SUMNER — Safety

BIRTHDATE—February 2, 1947 BIRTHPLACE—Ocilla, Ga. HOW ACQUIRED—Draft (7th in '69) COLLEGE—Florida State HIGH SCHOOL—Irwin County (Ocilla) H. S. HEIGHT—6-1 WEIGHT—195 YEARS PRO-6

NUMERICAL ROSTER NO. NAME

CLEVELAND

NO.	NAME		Call	· manage of
9	SCHMINKE			
10	GARTNER			
11	GOODEN			
12	COCKROFT	NO.	. NAME	POS. HT.
13	HORN	69	Adams, Pete	201
15	PHIPPS	75	Aldridge, Allen	DE 6-6
16	CURETON	52	Andrews, Billy	LB 6-1/2
17	SIPE	60	Babich, Bob	. LB 6-2
20	STIENKE	74 36	Barisich, Carl Brandon, Henry	DT 6-4 RB 5-11 ¹ / ₂
21	GREEN	84	Brandon, nemy	DE 5-11½
22	C. SCOTT	23	Brooks, Clifford	CB 6-1
23	BROOKS	30	Briggs, Bob Brooks, Clifford Brown, Ken	CB 6-1 RB 5-10
25	PITTS	12	Cockroft, Don	K 6-1
26	LEFEAR	64	Copeland, Jim	. C-G 6-2 . CB 6-2
27	E. BROWN	57	Darden, Thom Darrow, Barry	T 6-7
28	SUMNER	61	DeMarco, Bob	C 6-2
30	K. BROWN	65	DeMarco, Bob Demarie, John	. G 6-3
31	HUNT	73	Dieken, Doug	
33	STEVENS	50 83	Garlington, John	1R 6.1
34	PRUITT	83	Glass, Charles (Chip)	S 6-1
35	B. SCOTT	59		
36	BRANDON	88	Holden, Steve	. WR 6-1/2
37	McKINNIS	43	Hooker, Fair	. WR 6-1
38	SEELS	13 67	Horn, Don Hutchison, Chuck	QB 6-2 G 6-3
39	PRITCHETT	41	Mutchison, Chuck	. 6 0-3
40	ANDERSON	71	Johnson Walter	DT 6-4
41	JACKSON	80	Jones, Joe	DT 6-4 DE 6-6
42	RICHARDSON	26	Lefear, Billy	RB 5-11 LB 6-1/2 WR 6-2
43	HOOKER	53 49	Long, Mel	LB 6-72
47	LIVAS	94	McClowry, Bob	C 6-3
48	D. SULLIVAN	78	Michay, DUD	T 6-5
49	LOWE	37	McKinnis Hiigh	RR 6-1/a
50	GARLINGTON	89	Morin, Milt	T 6-5 RB 6-1/2 TE 6-4 T 6-3
51	TERRELL	62 68		G 6-3
52	ANDREWS	15	Phinns Mike	QB 6-3
53	LONG	25		
54	BEAMS	34	riuitt, Greg	RB 5-10
55 56	ROMANISZYN	42	Richardson, Gloster	WR 6-2 DE 6-3
57	DARROW	81 56	Rullall, INCA	
58	McNEIL	22	Scott, Clarence	LB 6-2 CB 6-0
59	HALL	35	Scott, Robert (Bo)	RR 6-3
60	BABICH	72		DT 6-4½ DE 6-4
61	DeMARCO	87 17	Sims, Lester	00 61
62		17 85	Sipe, Brian	QB 6-1 TE 6-4
63	D. SCOTT	20	Stienke, Jim	CB 5-11
64	COPELAND	48	Sullivan, Dave	WR 5-111/2
65	DEMARIE	29	Sumner, Walt	S 6-1
66				
67	HUTCHISON			
68				
69		NC	NAME	POS. HT.
71		NC 40	D. NAME	POS. H1.
72		40 54		G 6-2
73 74		28	Brown, Eddie	. S 5-11
75		55	Buchanan, Carlton	DT 6-2
77	A Company of the Comp	93	Combs, James	LB 6-1
78		16		
79		11		K-QB 6-11/2
80		86	Herrick, Bob	. WR 6-1
81		31	Hunt, Bob	RB 6-1½ DE 6-4½
82		77	Ilgenfritz, Mark	DE 6-4-/2
83		47 58	Livas, Julius	3 3 10
84	BRIGGS	52	2 Molchan, Keith	LB 6-1/2
85	SMITH	39	Pritchett, Billy	RB 6-31/2
86		82	2 Puestow, Mike	. WR 6-2
87		9	9 Schminke, David	V 2-10
88		63	3 Scott, Dan	S 6-1/2
89		66	6 Seifert, Mike	DE 6-3
90		90	O Smyrl. Charles	TE 6-4
91		33	3 Stevens, Jeff	RB 6-21/2
92		75		T 6-4 LB 6-2
93		51	2 Walker, Lee	DT 6-31/2
34	MCCLONKI	,	2 Hainer, Lee	0.00

BROWNS 1974 ROSTER

VETERANS

WT.	NFL EXP.	BIRTH- DATE	COLLEGE	RESIDENCE
260	1	5- 4-51	Southern California	San Diego, Cal.
245	3	4-27-45	Prairie View	Houston, Tex.
220	8	6-14-45	Southeast Louisiana	Clinton, La.
231		5- 5-47	Miami, Ohio	San Diego, Cal.
255	5 2	7-12-51	Princeton	Ridgefield, N. J.
211	1	8-13-49	Southern U.	Bastrop, La.
258	7	4-28-45	Heidelberg	San Diego, Cal.
190	3	6-21-49	Tennessee State	Houston, Tex.
203	5	11- 8-45	None State	Oklahoma City, Okla.
195	7	2- 8-45	Adams State	Fountain, Colo.
	8		Virginia	Charlottesville, Va.
243	3	3- 5-45 8-28-50	Michigan	Warrensville Heights, Ohio
195			Montana	Bonita, Mont.
260	1	6-27-50		St. Louis, Mo.
248	14	9-16-38	Dayton State	Lake Charles, La.
246	8	8-28-45	Louisiana State	
254	4	2-12-49	Illinois	Middleburg Heights, Ohio
218	7	6- 5-46	Louisiana State	Bienville, La.
235	6	6-25-47	Florida State	Brook Park, Ohio
192	2 4	4-21-51	Shaw U.	Auburndale, Fla.
225	4	12- 2-48	Houston	Houston, Tex.
198	2	8- 2-51	Arizona State	Brook Park, Ohio
195	6	5-22-47	Arizona State	East Cleveland, Ohio
195	8	3- 9-45	San Diego State	Colorado Springs, Colo.
250	4	11-17-48	Ohio State	North Ridgeville, Ohio
185	1	8- 5-51	San Diego State	Carson, Cal.
265	10	11-13-42	Cal. StateL.A.	Beachwood, Ohio
250	4	1- 7-48	Tennessee State	Dallas, Tex.
197	3	2-12-50	Henderson State	El Dorado, Ark.
228	3	11-22-46	Toledo	East Cleveland, Ohio
190	1	8-10-50	Ft. Valley State	Griffin, Ga.
245	1	12-20-50	Michigan State	Dearborn, Mich.
260	5	12-27-47	Texas	Austin, Tex.
215	2	6- 9-48	Arizona State	Parma, Ohio
236	2 9	10-15-42	Massachusetts	Mentor, Ohio
250	3	10- 7-49	Indiana	Indianapolis, Ind.
250	2	8- 8-49	Massachusetts	West Falmouth, Mass.
205	5	11-19-47	Purdue	Northfield, Ohio
195	10	11-12-43	Southern U.	Atlanta, Ga.
190	2	8-18-51	Oklahoma	Houston, Tex.
200	8	7-18-42	Jackson State	Chicago, III.
	5	9-23-47	Ohio State	Shaker Heights, Ohio
244	2	9-17-51	Edinboro State	Titusville, Pa.
224		4- 9-49	Kansas State	Atlanta, Ga.
180	4	3-30-43	Ohio State	Columbus, Ohio
215	6		Oklahoma State	Westlake, Ohio
255	5	7- 7-48 9- 2-50	Alabama State	Warrensville Hts., Ohio
250	1		San Diego State	Leucadia, Cal.
195	1	8- 8-49	New Mexico	Pasadena, Tex.
225	2	7-25-51	S.W. Texas State	Austin, Tex.
182	2	11- 7-50		Charlottaggilla Va
195	6	2- 2-47	Fiorida State	ocilia, Ga.
185 195	1 6	1-13-49 2- 2-47	Virginia Florida State	Charlottesville, Va. Ocilla, Ga.

ROOKIES

K	UUKIE	3		
WT.	BIRTH- DATE	COLLEGE	RESIDENCE	HOW ACQUIRED
183	9-30-51	Rice	Bonham, Tex.	D16
245	3-23-51	Ohio U.	Xenia, Ohio	FA
180	2-19-52	Tennessee	Guild, Tenn.	D8
252	3-13-52	Southwestern State, Okla.	Ft. Stock, Tex.	D17
225	7-29-52	Boston College	Wenonah, N. J.	FA
200	12- 2-50	E. Texas State	Dallas, Tex.	FA
170	7-12-50	Indiana	Bloomington, Ind.	FA
185	12-26-52	Harding, Ark.	Carlisle, Ark.	D11
180	5-26-52	Purdue	Elkhart, Ind.	D7a
210	9- 3-51	Heidelberg	Tiffin, Ohio	D14
250	8- 9-52	Vanderbilt	Atlanta, Ga.	D5
195	12-31-49	Bowling Green	Youngstown, Ohio	FA
250	11-18-51	N. Carolina Central	Raleigh, N. C.	D12
230	9-10-52	Bridgeport	Parma, Ohio	FA
230	2-22-51	W. Texas State	Morton, Tex.	D6
200	2- 2-52	N. Dakota State	Okauchee, Wis.	D10
170	12- 1-49	U. S. International	York, Pa.	FA
260	1-18-52	Ohio State	Amityville, N. Y.	D9
195	1-15-50	Bishop	Charleston, S. C.	D13
245	3-30-51	Wisconsin	Kiel, Wis.	FA
225	3- 8-52	Syracuse	Manchester, N. H.	FA
232	10-13-49	Hillsdale	Cleveland, Ohio	FA
250	1-15-52	Illinois	Oak Park, III.	D7b
220	4- 9-52	Arizona	Tucson, Ariz.	D15
260	6-17-51	None	Cleveland, Ohio	FA
260	0-1/-21	None	Oleveland, Ollio	

PRO: A pair of interceptions in the final two minutes to help preserve a 12-10 victory over the New York Giants keynoted Walt's fifth pro season last year . . . now has career total of 15 thefts and returns totaling 206 yards.

Has been a solid, dependable performer in the secondary since being drafted in seventh round.


since being drafted in seventh round . . . broke in at right cornerback, then moved to strong safety in 1971 . . . saw some service at free safety late last season during an absence by Thom Darden due to injury.

Has good speed and says, "I can run with a lot of the wide receivers." . . . also strong tackler and admits the additional 10 pounds or so he has picked up since college

days are helpful.

PERSONAL: Married Sandra Coley, June 16, 1968 children: Chad Wesley (7-27-69) and Andrea D'Lyn (4-2-71) . . worked with accounting firm past year in his home town of Ocilla, Ga. . . . was a fine hitting outfielder at Florida State but turned down major league baseball career for football.

		INT	ERCEPTIO	NS		
Year	No.	Yds		lvg.	Long	TD
1969	4	82		0.5	140	1
1970 1971	5 2	85 35		7.0	34 25	0
1973	2	4		2.0	4	0
Totals	15	206	1	3.7	140	1
		PUN	T RETUR	NS		
Year	No.	F.C.	Yds.	Avg.	Long	TD
1969	9	11	88	9.8	21	0
1970	8	11	70	8.7	38	0
1972	1	2	14	14.0	14	0
Totals	18	24	172	9.5	38	0
	OPPO	NENTS'	FUMBLES	RECOVER	ED	
	Y	ear		No		
		971		1		
	1	973		1		
	Tot	als		2		



RANSOM TERRELL — Linebacker BIRTHDATE—April 9, 1952 BIRTHPLACE-Tucson, Arizona HOW ACQUIRED—Draft (15th in '74) COLLEGE—Arizona HIGH SCHOOL-Amphitheater

(Tucson) H. S.

HEIGHT—6-2 WEIGHT—220 YEARS PRO-R

Was a first team selection on the Western Athletic Conference honor squad two years in succession . . . under grading of defensive players at Arizona, Terrell holds the record for most defensive points earned.



LEE WALKER — Defensive Tackle BIRTHDATE—June 17, 1951 BIRTHPLACE-Cleveland, Ohio HOW ACQUIRED-Free Agent COLLEGE-None HIGH SCHOOL—John Adams (Cleveland) H. S. HEIGHT—6-31/2 WEIGHT—260

A native of Cleveland, Walker did not attend college . one of the biggest men on the rookie squad, he played his high school football at John Adams in Cleveland.

YEARS PRO-R

1974 DRAFT

- 1. Choice to San Diego
- Corbett, Billy, T, J. C. Smith
 - 3. Choice to Denver
- Choice to Oakland 4.
- 5. Ilgenfritz, Mark, DE, Vanderbilt
- 6. Pritchett, Billy, RB, W. Texas State (from Buffalo) Choice to Pittsburgh through Denver
- 7. Herrick, Bob, WR, Purdue (from St. Louis) Sullivan, Gerry, C-T, Illinois
- 8. Choice to Washington Brown, Eddie, DB, Tennessee (from Buffalo)

- Scott, Dan, G, Ohio State 9.
- Puestow, Mike, WR, N. Dakota 10. State (from Chicago) Choice to Buffalo
- Gooden, Tom, K, Harding McNeil, Ron, DE, 11.
- 12. N. Carolina Central
- Seifert, Mike, DE, Wisconsin 13.
- 14. Hunt, Bob, RB, Heidelberg
- 15. Terrell, Ransom, LB, Arizona
- 16. Anderson, Preston, DB, Rice
- 17. Buchanan, Carlton, DT, S. W. Oklahoma State

*Signed with Toronto of CFL

FIRST ROUND DRAFT CHOICES 1950-74

- Ken Carpenter, HB, Oregon State
- 1951 Ken Konz, HB, Louisiana
- Bert Rechichar, HB, 1952
- Tennessee 1953 Doug Atkins, E. Tennessee
- 1954 Bob Garrett, QB, Stanford (BONUS PICK) John Bauer, G. Illinois
- 1955 Kurt Burris, C. Oklahoma
- Preston Carpenter, HB, 1956 Oklahoma
- 1957 Jim Brown, FB, Syracuse Jim Shofner, HB, Texas 1958
- Christian
- 1959 Rich Kreitling, E. Illinois
- 1960 Jim Houston, E, Ohio State
- 1961 Bob Crespino, HB, Mississippi

- Ernie Davis, HB, Syracuse 1962 Gary Collins, E. Maryland
- 1963 Tom Hutchinson, E, Kentucky Paul Warfield, FL, Ohio State 1964
- 1965 Choice traded to San
- Francisco Milt Morin, E, Massachusetts 1966
- 1967 Bob Matheson, LB, Duke
- 1968 Marvin Upshaw, DE, Trinity University
- Ron Johnson, RB, Michigan 1969
- 1970 Mike Phipps, QB, Purdue Bob McKay, T, Texas
- Clarence Scott, CB, 1971 Kansas State
- Thom Darden, CB, Michigan 1972 1973 Steve Holden, WR,
 - Arizona State Pete Adams, G, Southern California
- 1974 Choice traded to San Diego

LONGEST PLAYS OF 1973

TOUCHDOWN RUN FROM SCRIMMAGE—65 yards by Greg Pruitt vs. Kansas City at Kansas City, Dec. 2.

RUN FROM SCRIMMAGE—Same as above.

FORWARD PASS-51 yards from Mike Phipps to Milt Morin vs. Kansas City at Kansas City, Dec. 2.

KICKOFF RETURN-54 yards by Greg Pruitt vs. New York Giants at Cleveland, Sept. 30.

PUNT RETURN-46 yards by Greg Pruitt vs. Houston at Houston, Nov. 11.

INTERCEPTION RETURN-48 yards by Bob Babich vs. Miami at Cleveland, Oct. 15.

1973 STATISTICS

TEAM STATISTICS

TOTAL FIRST DOWNS				BROW	NS	OPP.
By Passing 79 79 79 79 79 89 Penalty 14 14 15 Third-Down Efficiency 60-198 61-204 TOTAL NET YARDS 3,341 3,827 Total Offensive Plays 859 854 Average Gain per Play 3,3 6 45, Average Gain per Play 3,6 27,391 NET YARDS RUSHING 1,968 2,961 Total Rushing Plays 56 23,391 Average Gain per Game 238,6 273,391 NET YARDS RUSHING 1,968 2,961 Total Rushing Plays 56 23,31 1,366 1,361 1,361 1,362 1,362 1,363 1,361 1,362 1,363 1,363 1,364 1,373 1,736 1,373	TOTAL FIRST DOWNS .			3		
TOTAL NET YARDS	By Passing				79	79
TOTAL NET YARDS	Third-Down Efficiency	ý	,,,,,,,,,,,,,,,	60-1	98	61-204
NET YARDS RUSHING	TOTAL NET YARDS			3.3	841 859	854
NET YARDS RUSHING	Average Gain per Pla	y		23		
Average Gain per Rush 3.9 4.1 Average Gain Rushing per Game 140.6 149.4 NET YARDS PASSING 1,373 1,736 Gross Yards Passing 1,741 1,984 Attempting to Pass 45-368 29-248 Average Net Passing per Game 45-48-43 MISCELLANEOUS RETURNS/YARDS 47-48-24.3 MISCELLANEOUS RETURNS/YARDS 70-620 79-738 FUMBLES/YARDS 70-620 79-738 FUMBLES/YARDS 70-620 79-738 FUMBLES/YARDS 70-620 79-738 Average Points per Game 16,7 18.2 TOUCHOWNS 234 255 Average Points per Game 16,7 18.2 TOUCHOWNS 24 25 BY Passing 10 16 BY Passing 12 7 BY Passing 10 16 BY Rushing 22 1 Field Goals 22 2 29 BY Rushing 22 1 Field Goals 22 2 29 BY Rushing 22 1 Field Goals 22 2 29 BY Rushing 22 1 Field Goals 22 2 29 BY Rushing 22 1 Field Goals 22 3 4 TOT. BROWNS 58 63 46 67 234 Opponents 50 76 56 73 255 **RUSHING** ***** ****** ***** ***** ***** ****	NET YARDS RUSHING .			1,9	68	2,091
NET YARDS PASSING	Average Gain per Rus	sh	************		3.9	4.1
Attempts Completions 308-152 312-1144 Percent Completed 49.4 46.2 Percent Completed 49.4 49.4 Percent Completed 49.4	Average Gain Rushin	g per C	Same	1.3		
Attempts/Completions 308-152 312-144 Percent Completed 49.4 46.2 Had Intercepted 20 12 Average Net Passing per Game 98.1 124.0 PUNTS/AVERAGE 82-40.5 78-40.4 PUNT RETURNS/AVERAGE 36-8.6 44-6.1 KICKOFF RETURNS/AVERAGE 49-22.1 48-24.3 MISCELLANEOUS RETURNS/YARDS 87 45 INTERCEPTIONS/AVERAGE RETURNS 12-16.8 20-13.6 PENALTIES/YARDS 70-620 79-738 FUMBLES/BALL LOST 34-17 70-729 TOTAL POINTS 234 255 Average Points per Game 16.7 18.2 TOTAL POINTS 24 24 BY Rushing 10 16 BY Returns 24 24 BY Passing 10 16 BY Returns 22 2 29 BY Passing 10 16 BY Returns 22 2 29 Conversions 58 63 46 67 234 Opponents 60 395 6.6 27 5 Kelly 132 389 2.9 19 37 Phipps 60 395 6.6 27 5 Kelly 132 389 2.9 19 Pruitt 61 369 6.1 65t 4 Lefear 26 135 5.2 43 0 BROWNS 58 63 36 6.1 65t 4 Lefear 26 135 5.2 43 0 McKinnis 28 77 2.8 12 0 Ocackroft 1 -3 -3 -3.0 -3 0 Richardson 3 -10 -3.3 4 0 BROWNS 158 64 17 16.0 25t 4 Richardson 3 -10 -3.3 4 0 BROWNS 158 64 17 16.0 25t 4 Richardson 3 -10 -3.3 6 0 BROWNS 158 64 17 16.0 25t 4 Richardson 3 -10 -3.3 6 0 BROWNS 158 64 17 16.0 25t 4 Richardson 12 175 180 12.0 25t 4 Morin 26 417 16.0 25t 4 Richardson 12 175 180 12.0 25t 4 Richardson 12 175 180 12.0 36 0 BROWNS 158 18 196 60 36 16 BROWNS 107AL 506 1.968 3.9 65t 12 Opp. Total 513 2.091 4.1 70 7 RECEIVING NO. YDS. AVG. LG TD PItts 31 17 10.2 25t 4 Richardson 12 175 16 32 0 Richardson 12 175 175 175 110 PUNTING PUNTING PUNTING PUNTING PUNTING RCCKROFT 8.2 3321 40.5 71 11	Lost Attempting to F	ass		45-3	868 41	29-248
Had Intercepted 20	Attempts/Completions	5		308-1	52	312-144
PUNTS AVERAGE	Had Intercepted		************		20	12
PUNT RETURNS/AVERAGE	PUNTS/AVERAGE		me	82-4		78-40.4
PENALTIES YARDS 70-620 79-738 FUMBLES PARSE 70-620 79-738 FUMBLES PARSE 70-620 79-738 FUMBLES PARSE 234 255 Average Points per Game 16.7 18.2 TOUTAL POINTS 234 245 24 24 24 24 24 24	PUNT RETURNS/AVERAG	F		36-		
PENALTIES/YARDS	MISCELLANEOUS RETUR	NS/YAI	RDS	12 1	87	45
TOTAL POINTS	PENALTIES/YARDS			70-6	20	79-738
By Rushing 10 16 16 16 16 16 16 16	TOTAL POINTS		 	34-		
By Rushing 10 16 16 16 16 16 16 16	Average Points per G	ame .		1	6.7	18.2
By Returns	By Rushing			000	12	7
SCORE BY QUARTERS SCORE BY QUARTERS	By Returns				2	1
ROWNS	Conversions		*************			
BROWNS	sco	DRE B	Y QUARTER	S		
No. YDS. AVG. LG TD				-	100	
ATT. YDS. AVG. LG TD						
Brown		RU	SHING			
Brown		ATT.	YDS.	AVG.	LG	TD
Relly				3.3		0
Lefear 26 135 5.2 43 0 0 B. Scott 34 79 2.3 20 0 McKinnis 28 77 2.8 12 0 Cockroft 1 3 -3 -3.0 -3 4 0 Richardson 3 -10 -3.3 4 0 OBROWNS TOTAL 506 1,968 3.9 65t 12 Opp. Total 513 2,091 4.1 70 7 7 Cockroft 1 1 -3 -3 -3.0 65t 12 Opp. Total 513 2,091 4.1 70 7 Cockroft 1 1 -3 -3 -3.0 65t 12 Opp. Total 513 2,091 4.1 70 7 Cockroft 1 -3 -3 -3 -3 -3 -3 -3 -3 -3 -3 -3 -3 -3	Kelly	. 132	389	2.9	19	3
No.	Lefear	. 26	135	5.2		
Cockroft	McKinnis		79 77	2.3	20	0
BROWNS TOTAL 506 1,968 3.9 65t 12	Cockroft	. 1	-3	-3.0	-3	0
No. YDS. AVG. LG TD	BROWNS TOTAL	506	1,968	3.9		12
No. YDS. AVG. LG TD	Opp. Total	. 513	2,091	4.1	70	7
Pitts 31 317 10.2 26t 4 Morin 26 417 16.0 51t 1 Brown 22 187 8.5 46 0 Hooker 18 196 10.9 26 2 Kelly 15 180 12.0 36 0 Richardson 12 175 14.6 32 1 Pruitt 9 110 12.2 42 1 B. Scott 6 23 3.8 5 1 Lefear 5 38 7.6 13 0 McKinnis 3 11 3,7 12 0 McKinnis 3 11 3,7 12 0 BROWNS TOTAL 152 1,741 11.5 51t 10 Opp. Total 144 1,984 13.8 70t 14 PUNTING NO. YDS. AVG. LG BLK. Cockroft 82 3,321 40.5 71 1 BROWNS TOTAL 82 3,321 40.5 71 1						
Morin 26					100	
Hooker	Morin	26	417	16.0	51t	
12	Hooker	18	196	10.9	26	0
Pruitt 9 110 12.2 42 1 1	Richardson	12				0
Section	B. Scott		23	12.2	42	1
BROWNS TOTAL . 152 1,741 11.5 51t 10 Opp. Total 144 1,984 13.8 70t 14 PUNTING NO. YDS. AVG. LG BLK. Cockroft 82 3,321 40.5 71 1 BROWNS TOTAL . 82 3,321 40.5 71 1	Lefear	5	38	7.6	13	Ô
PUNTING NO. YDS. AVG. LG BLK. Cockroft	BROWNS TOTAL 1	52	1,741	11.5		10
NO. YDS. AVG. LG BLK. Cockroft	Opp. lotal 1			13.8	70t	14
Cockroft 82 3,321 40.5 71 1 BROWNS TOTAL 82 3,321 40.5 71 1			0.0000	ī.a =		2.3
BROWNS TOTAL 82 3,321 40.5 71 1						
Opp. Total 78 3.151 40.4 63 0	BROWNS TOTAL 8	32		40.5	71	1

1973 STATISTICS

INTERCEPTIONS

NO	. YDS.	AVG.	LG	TD
C. Scott 5	71	14.2	45t	1
Davis	33 4	16.5 2.0	20	ő
Babich 1 Darden 1	48 1 36	48.0 36.0	48 36	0
Garlington 1	10	10.0	10	0
BROWNS TOTAL 12	202	16.8 13.6	48 29	0

KICKOFF RETURNS

NO.	YDS.	AVG.	LG	TD
Pruitt 16 Lefear 15 Holden 7 Long 6 Romaniszyn 2	453 337 172 87 21	28.3 22.5 21.5 14.5 10.5 7.0	54 59 27 38 16	0 0 0
BROWNS TOTAL 49	1,084	22.1 24.3	59 51	0

PUNT RETURNS

	NO.	FC	YDS.	AVG.	LG	TD
Pruitt	16	3	180	11.3	46	0
Lefear		2	51	7.3	19	0
Darden		10	51	5.7	11	0
Holden	2	0	19	9.5	19	0
BROWNS TOTAL	36	15	308	8.6	46	0
Opp. Total		14	270	6.1	48	0

SCORING

	TDR	TDP	TDRt	FG	PAT	TOT.
Cockroft	-	-	-	22/31	24	90
Pruitt	4	1	0	-	_	30
Phipps	5	0	0	-	_	30
Pitts	0	4	0	-	-	24
Kelly	3	0	0	-	_	18
Hooker	0	2	0	-	_	12
B. Scott	0	1	0	-	_	6
C. Scott	0	0	1		-	6
Morin	0	1	0	_	-	6
Richardson	0	1	0	-	-	6
Green	0	0	1	_	_	6
BROWNS TOTAL	12	10	2	22	24	234
Opp. Total	7	16	1	29	24	255

FIFI D GOALS

	1-19	20-29	30-39	40-49	50-
Cockroft	4-4	7-8	4-7	7-11	0-1
Opponents	11-11	8-9	4-9	6-15	0-2
Cockroft (14) (43	,28) (30.	11,27,30,10)		30,44,34,35,52)	(36)
(43,40,17,42) (27) (30,4 Opponents (46,33)	1,22,45,47	7) (—) (—) 6.44) (20) (3	(44,28) (4 38) (36,51)	(0,42) (22) (9,31) (42,11,8,4	48,16)
(27,16,23,33,37,41) (36, (10,45) (48,27,35,35,15)				20) (45,50,47,	

OPP. FUMBLES RECOVERED

Davis3	Garlington1	Roman1
Green2	Sumner1	Demarie1
dieen	Summer	bemane minima

PASSING

	ATT.	сомр.	YDS.	PCT.	TD	LG	INT.	LOST/
Phipps	299	148	1,719	49.5	9	51t	20	44-362
Horn	8	4	22	50.0	1	12	0	1-6
Pruitt	1	0	0	0.00	_	_	-	-
BROWNS TOTAL	308	152	1,741	49.4	10	51t	20	45-368
Opp. Total	312	144	1,984	46.2	16	70t	12	29-248

Sunday, Sept. 16 BROWNS 24, Colts 14 (74,303) at Cleve.

Frank Pitts took passes from Mike Phipps for the first and last touchdowns as the Browns opened with this victory over Baltimore. First of the grabs came in the first quarter on a 26-yard effort and the second in the third period of an

eight-yard aerial.

The Cleveland defense dominated this game which saw Bert Jones, a rookie, making his debut at quarterback for the Colts. It was a rough afternoon for the son of former Browns' star Dub Jones. He hit on only six of 22 tries and his 56 yards were almost nullified as he was thrown five times for losses of 52 yards. That meant four net yards passing.

Baltimore was held to a total of 129 yards as the Browns rolled up 297. Phipps clicked on 12 of 26 passes for 150 yards and two touchdowns. He also was the Browns' leading ground gainer with 55 yards and a 7.9 average.

Sunday, Sept. 23 Steelers 33, BROWNS 6 (49,396) at Pitt.

It was another unhappy afternoon in Three Rivers Stadium for the Browns who had scored only 18 points in three previous appearances at the downtown ball yard. Cleveland's points came on field goals of 43 and 28 yards by Don Cockroft.

Roy Gerela doubled that number with successes of 12, 40, 26 and 44. The defending champions in the AFC's Central Division got three touchdowns, two of them coming on

catches by Frank Lewis.

The Browns had the football for 15 more plays than the Steelers, 68-53, but had an average gain of 3.1 yards to seven yards a crack for the home club. Pittsburgh scored the victory without the services of Franco Harris who was sidelined with a knee injury.

Mike Phipps completed 15 of 29 passes but had three intercepted. He was under constant pressure with tackle Ernie Holmes leading the charge.

Sunday, Sept. 30 BROWNS 12, Giants 10 (76,065) At Cleve.

The Browns came back from a 10-0 halftime deficit to upset the Giants on four field goals by Don Cockroft. New York, which had swept through the exhibition season undefeated with the Browns as one of the victims, opened the scoring on a 20-yard field goal by Pete Gogolak. Then Norm Snead connected with Bob Tucker on a 20-yard pass for a touchdown.

Cleveland didn't show much offense after the intermission but did get close enough for the Cockroft efforts of 11, 27, 30 and 10 yards. Three of Snead's passes were intercepted and the big steal was made by Thom Darden on the third play of the second half. The safety returned 36 yards to the Giants' seven and set up the first score for

the home club.

Coach Nick Skorich called the defense "the story of this game." He said, "It gave us the shutout we had to have in the second half." And all members of the unit received game balls.

Sunday, Oct. 7 BROWNS 17, Bengals 10 (70,805) at Cleve.

This game was to have been played in Cincinnati but was shifted when the Reds got into the baseball playoffs. Leroy Kelly, who has had good success against the Bengals over the years, scored on runs of three and seven yards but it was teammate Ken Brown who paced the Cleveland ground game with 93 yards on 26 carries.

Mike Phipps hit on half of his eight passes. The quarterback also kept the ball four times and rolled for 52

yards. One of those gains was for 27 yards.

The Browns had no fumbles and didn't give up any interceptions while the Bengals lost the ball three times, twice on fumbles and once on a theft by Clarence Scott. That was the main difference in the game.

Monday, Oct. 15 Dolphins 17, BROWNS 9 (72,070) at Cleve.

The Browns went into this nationally televised game as nine-point underdogs but held a 6-3 lead at the intermission. That margin came on 30 and 44-yard field goals by Don Cockroft who outkicked Garo Yepremian, two to one.

The swarming Cleveland defense gave Bob Griese a rough time. He completed only three of 11 passes and there were interceptions by Ben Davis and Bob Babich.

Larry Csonka and Mercury Morris managed to roll, nowever. The former scored twice from two yards out in the second half and totaled 114 yards. Morris, who gained 94 yards, raced for 70 of those on one third-quarter play from scrimmage that set up Csonka's first six-pointer. Cockroft's third field goal was the only Cleveland score of the second half.

Sunday, Oct. 21 BROWNS 42, Oilers 13 (61,146) at Cleve.

The Cleveland offense took advantage of a visit by the Oilers to finally get untracked. It rolled for 366 yards. There were 264 net vards rushing as the Browns had the

The Browns had a 28-0 lead at the half and then added 14 more points in the final quarter after failing to score in the third period when Houston got its 13 points. Mike Phipps threw for two touchdowns and replacement Don Horn for another with Fair Hooker, Frank Pitts and Bo Scott taking the touchdown passes.

Cleveland's six touchdowns were one more than the total for the five previous games. There also were two touchdowns by the home club nullified on penalties.

Sunday, Oct .28 BROWNS 16, Chargers 16 (68,244) at Cleve.

The Browns, favored by 12 points in this one, came from a seven-point deficit in the third quarter to take a 16-13 lead early in the final period. There were less than five minutes left when San Diego again got the football but that

minutes left when San Diego again got the football but that was enough for the Chargers to move into range for the tying field goal by young Raimund Wersching.

Wersching, whose 16-yard effort evened the count, had two other successes. That total was matched by Don Cockroft with boots of 40, 17 and 42 yards.

Mike Garrett had seen little action previously for the Chargers but he was tough on the soggy Stadium field. He raced 68 yards in the third quarter to set up a field goal and averaged 6.8 yards per carry and a total of 130 yards.

Leroy Kelly was out of action with a pulled hamstring and the Browns rushed for only 118 yards. So the team reached the halfway mark of the season with four victories, two defeats and a tie. And six of the last seven games were to be on the road. were to be on the road.

Sunday, Nov. 4 Minnesota 26, BROWNS 3 (45,590) at Minn.

The Vikings and Browns exchanged field goals in the first quarter. After that it was all Minnesota although the Cleveland defense proved very stubborn until it finally wore down in the second half. The entire defensive line had been bitten by the flu bug during the week but it was the attack that seemed to need the penicillin.

The Browns had only four first downs as compared to 23 for the undefeated winners. They also totaled only 145 yards as compared to 353 for the Vikings. And Minnesota had 77 offensive plays to 41 for Cleveland.

Sunday, Nov. 11 BROWNS 23, Oilers 13 (37,280) at Houston

A name that could become very big in Cleveland head-lines over the years was mentioned most frequently after this Cleveland victory in the Astrodome. Darting Greg Pruitt dashed 53 yards for a touchdown and averaged 11.2 yards

dashed 53 yards for a touchdown and averaged 11.2 yards a carry in the second victory of the season over the Oilers.

The little man from Oklahoma also raced 75 yards with a punt in the third quarter but a penalty nullified all but 46 yards of that gain. It did set up a field goal by Don Cockroft, however. Don also was successful from 30 and 22 yards out.

22 yards out.

Mike Phipps showed improvement in this game. The quarterback scored on a one-yard sneak and hit on eight of 17 passes for 132 yards. He also had a 47-yard collaboration with Chip Glass.

Sunday, Nov. 18 BROWNS 7, Raiders 3 (53,889) at Oakland

Defensive ends Nick Roman and Joe Jones came through with a strong pass rush as the Cleveland defense held Oakland without a touchdown and but 172 yards of total offense. The Raiders' Ken Stabler went into the game as the leading passer in the AFC but he totaled only 75 yards on his 17 completions. He also was sacked five times and hurried on most other occasions.

Fair Hooker took a seven-yard pass in the end zone from Mike Phipps for the game's lone touchdown and all the points the Browns needed. That came in the second quarter and saw Hooker lined up one-on-one against Willie Brown, the veteran cornerback. Phipps lobbed the ball over Brown's

The Browns might have had an easier triumph except for a case of butterfingers. Cleveland had five fumbles and the ball was turned over three times.

Sunday, Nov. 25 BROWNS 21, Steelers 16 (67,773) at Cleve.

Gregg Pruitt dashed around his left end for 19 yards and the winning points as the Browns upset the Steelers and kept their title hopes alive on a wet day at the Stadium. The exciting little rookie also had put six points on the board in the second quarter by taking a 15-yard pass from Mike Phipps.

Mike Phipps.

The Steelers bounced out to an early lead on Joe Gilliam's nine-yard pass to Ron Shanklin. Gilliam had entered the game when Terry Hanratty, subbing for the injured Terry Bradshaw, went out with damage to his ribs. Shanklin's touchdown was the lone one for the visitors who were helped by Roy Gerela's three field goals.

Cleveland's opening touchdown was scored by Phipps on a one-yard sneak. The quarterback also came through with the hig play that set up Pruitt's winning score. It was

with the big play that set up Pruitt's winning score. It was third-and-nine on the Cleveland 40 when Mike, flushed from the pocket, evaded a big rush and clicked to Pruitt. The pass and run was good for 42 yards to set up Greg's second score.

Sunday, Dec. 2 BROWNS 20, Chiefs 20 (70,296) at Kan. City

The Browns again showed the ability to come from behind in this game. They trailed the Chiefs, 20-6, going

into the fourth quarter but two long strikes brought touch-

downs and the tie.

Greg Pruitt hit off right guard, moved to the outside and went down the sideline for 65 yards and a touchdown. The next time the Browns got the ball, Mike Phipps passed to Milt Morin for 25 yards and the big tight end then fought off two tacklers and went 26 more yards for the six points.

Pruitt totaled 110 yards rushing in the game. Phipps hit on 13 of 26 passes for 171 yards and that touchdown to Morin. Mike, however, was sacked seven times for losses totaling 50 yards.

totaling 50 yards.

Bengals 34, BROWNS 17 (58,266) at Cin. Sunday, Dec. 9

The Browns ran out of miracles at Riverfront Stadium and faded from the playoff picture in losing to the Bengals. Isaac Curtis befuddled what had been believed to be a tough Cleveland pass defense. He took passes for nine, 70 and 20 yards in a brilliant first half scoring splurge that just about put the game out of range of the Browns.

Don Cockroft's 40-yard field goal provided the only first half points for the Browns. Then in the third period, Cleveland got 14 quick points. Gloster Richardson took a six-yard pass from Mike Phipps and Van Green recovered a fumble and went 21 yards for a score.

That closed the gap to seven points but the Bengals, enroute to just about wrapping up a division title, weren't

enroute to just about wrapping up a division title, weren't to be denied. Boobie Clark went one yard for a touchdown and Horst Muhlmann added a 45-yard field goal for insurance.

Sunday, Dec. 16 Rams 30, BROWNS 17 (73,948) at Los Ang.

The Browns knew before the kickoff in the Coliseum that they were dead as far as the playoffs were concerned. And the host Rams already had clinched a division title.

And the host Rams already had clinched a division title.

Los Angeles, sharpening for the post season games, played an alert game. Cleveland lost the ball three times on first quarter fumbles by Steve Holden, Ken Brown and Leroy Kelly. That put the pressure on the defense which finally wilted in the bright sun and 80-degree temperature.

The Browns' touchdowns came on a 25-yard sprint by Mike Phipps and a Phipps-to-Frank Pitts pass for 14 yards. So the Browns ended with a 7-5-2 record and third place in the Central Division.

in the Central Division.

CLEVELAND BROWNS' HOTELS

CLEVELAND (Hollenden House)216-861-4100
LOS ANGELES (Regency Hyatt House)213-683-1234
TAMPA (International Inn)813-877-7611
COLUMBUS (Hilton Inn)614-267-7461
DETROIT (Pontchartrain Hotel)313-965-0200
CINCINNATI (Stouffer's Inn)513-721-8600
ST. LOUIS (Stouffer's Inn)314-241-9500
PITTSBURGH (Marriott)412-922-8400
SAN DIEGO (Sheraton-Harbor Island)714-291-2900
NEW ENGLAND (Marriott)617-969-1000
DALLAS (Marriott)214-748-8551
HOUSTON (Marriott)713-747-6200

BROWNS' 1974 RIVALS

CINCINNATI BENGALS

Sept. 15 at Cincinnati OCT. 13 AT CLEVELAND

COACH: Paul Brown, 7th year. 1973 record: 10-4. 286 points to 231. Tied Pittsburgh for first place in Central Division of AFC, lost to Miami in first playoff game.

ALL-TIME SERIES: Browns, 6-2.

1973 SCORES: Browns won, 17-10, lost 34-17.

Bengals' 1973 Individual Leaders

RUSHING: Essex Johnson, 195 carries for 997 yards (5.1 avg.) and four touchdowns.

PASSING: Ken Anderson, completed 179 of 319 (54.4%) for 2,428 yards and 18 touchdowns.

RECEIVING: Isaac Curtis, 45 for 843 yards (18.7 avg.) and 9 touchdowns.

SCORING: Horst Muhlman, 31 extra points and 21 field goals

for 94 points.

PUNTING: Dave Lewis, 68 for 41.0 average.

PUNT RETURNS: Lemar Parrish, 25 for 200 yards (8.0 avg.).

KICKOFF RETURNS: Bernard Jackson, 21 for 520 yards (24.8)

avg.).
INTERCEPTIONS: Tom Casanova, 4 for 33 yards (8.3 avg.).
TOP LINEMEN and LINEBACKER: Bill Bergey LB; Mike

Reid DT; Sherman White DE.

TOP DRAFT PICKS: 1. Bill Kollar DT (Montana State); 2.

Charlie Davis RB (Colorado); 3. David Lapham G (Syracuse).

HOUSTON OILERS

SEPT. 22 AT CLEVELAND

Dec. 15 at Houston

COACH: Sid Gillman, second year. 1973 record: 1-13. 199 points to 447. Fourth place in Central Division of AFC. ALL-TIME SERIES: Browns, 8-0. 1973 SCORES: Browns won, 41-13, and 23-13.

Oilers' 1973 Individual Leaders

RUSHING: Fred Willis, 171 carries for 579 yards (3.4 avg.) and 4 touchdowns.

PASSING: Dan Pastorini, completed 154 of 290 (53.1%) for

1,482 yards and 5 touchdowns.

RECEIVING: Fred Willis, 57 for 371 yards (6.5 avg.) and 1 touchdown. Conference leader.

SCORING: Skip Butler, 21 extra points and 15 field goals

FUNTING: Skip Butler, 21 extra points and 15 incl. Sol. for 66 points.

PUNTING: Skip Butler, 36 for 37.3 average.

PUNT RETURNS: Jeff Severson, 16 for 126 yards (7.9 avg.).

KICKOFF RETURNS: Bob Gresham, 27 for 723 yards (26.8 avg.) and 1 touchdown.

INTERCEPTIONS: Guy Roberts, 4 for 55 yards (13.8 avg.).

TOP LINEMEN: Elvin Bethea DE; AI Cowlings DT; John

Matuszak DT.

TOP DRAFT PICKS: First three picks traded; 4. Steve Manstedt LB (Nebraska); 5. Traded; 6. Booker Brown G (Southern California); 7. Leonard Fairley DB (Alcorn A. & M.).

ST. LOUIS CARDINALS

Sept. 29 at St. Louis

COACH: Don Coryell, second year. 1973 record: 4-9-1. 286 points to 365. Fourth place in Eastern Division of NFC. ALL-TIME SERIES: Browns, 29-8-3. LAST MET: Dec. 14, 1969 — Browns won, 27-21.

Cardinals' 1973 Individual Leaders

RUSHING: Donny Anderson, 167 carries for 679 yards (4.1 avg.) and 10 touchdowns.

PASSING: Jim Hart, completed 178 of 320 (55.6%) for 2,223 vards and 15 touchdowns.

RECEIVING: Jackie Smith, 41 for 600 yards (14.6 avg.) and 1 touchdown.

SCORING: Jim Bakken, 31 extra points and 23 field goals for 100 points.

PUNTING: Gary Keithley, 66 for 37.5 average.

PUNT RETURNS: Gary Hammond, 11 for 80 yards (7.3 avg.).

KICKOFF RETURNS: Don Shy, 16 for 446 yards (27.8 avg.) and 1 touchdown.

INTERCEPTIONS: Jim Tolbert, 2 for 34 yards (17.0 avg.);
Clarence Duren, 2 for 13 yards (6.5 avg.).

TOP LINEMEN and LINEBACKER: Dan Dierdorf T; Ernie McMillan T; Larry Stallings LB.

TOP DRAFT PICKS: 1. J. V. Cain TE (Colorado); 2. Greg Kindle T (Tennessee State); 3. Steve George DT (Houston).

OAKLAND RAIDERS OCT. 6 AT CLEVELAND

COACH: John Madden, sixth year. 1973 record: 9-4-1. 292 points to 175. First place in Western Division of AFC. Defeated Pittsburgh in first playoff game, lost to Miami in Conference title game.

ALL-TIME SERIES: Oakland, 2-1. 1973 SCORE: Browns won, 7-3.

Raiders' 1973 Individual Leaders

RUSHING: Marv Hubbard, 193 carries for 903 yards (4.7 avg.) and 6 touchdowns.

PASSING: Ken Stabler, completed 163 of 260 (62.7%) for 1,997 yards and 14 touchdowns. Conference leader. RECEIVING: Fred Biletnikoff, 48 for 660 yards (13.8 avg.) and

4 touchdowns.

SCORING: George Blanda, 31 extra points and 23 field goals for 100 points.

PUNTING: Ray Guy, 69 for 45.3 average.
PUNT RETURNS: George Atkinson, 41 for 336 yards (8.2 avg.) and 1 touchdown.

KICKOFF RETURNS: Clarence Davis, 19 for 504 yards (26.5

avg.).

INTERCEPTIONS: George Atkinson, 3 for 48 yards (16.0 avg.); Nemiah Wilson, 3 for 28 yards (9.3 avg.); Willie Brown, 3 for —1 yard (—0.3 avg.).

TOP LINEMEN and LINEBACKER: Art Shell T; Phil Villipiano

LB; Gene Upshaw G.

TOP DRAFT PICKS: 1. Henry Lawrence T (Florida A. & M.);
2. Dave Casper TE (Notre Dame); 3. Mark Van Eeghen RB (Colgate).

PITTSBURGH STEELERS

Oct. 20 at Pittsburgh NOV. 17 AT CLEVELAND

COACH: Chuck Noll, sixth year. 1973 record: 10-4. 347 points

to 210. Tied Cincinnati for first place in Eastern Division of AFC. Lost to Oakland in first playoff game.

ALL-TIME SERIES: Browns, 35-13.

1973 SCORES: Browns lost, 33-6; won, 21-16.

Steelers' 1973 Individual Leaders

RUSHING: Franco Harris, 188 carries for 698 yards (3.7 avg.) and 3 touchdowns.

PASSING: Terry Bradshaw, completed 89 of 180 (49.4%) for 1,183 yards and 10 touchdowns.

RECEIVING: Ron Shanklin, 30 for 77 yards (23.7 avg.) and 10

touchdowns.

SCORING: Roy Gerela, 36 extra points and 29 field goals for 123 points. Conference leader.

123 points. Conference leader.
PUNTING: Bobby Walden, 62 for 41.1 average.
PUNT RETURNS: Glen Edwards, 34 for 336 yards (9.9 avg.).
KICKOFF RETURNS: Steve Davis, 15 for 404 yards (26.9 avg.).
INTERCEPTIONS: Mike Wagner, 8 for 134 yards (16.8 avg.).
TOP LINEMEN and LINEBACKERS: Joe Greene DT; Jack
Ham LB; Andy Russell LB; Dwight White DE.
TOP DRAFT PICKS: 1. Lynn Swann WR (Southern California);
2. Jack Lambert LB (Kent State); 3. Traded; 4a. John
Stallworth WR (Alabama A. & M.); 4b. Jimmy Allen DB
(UCLA).

(UCLA).

DENVER BRONCOS OCT. 27 AT CLEVELAND

COACH: John Ralston, second year. 1973 record: 7-5-2. 354 points to 296. Tied Kar Western Division of AFC 296. Tied Kansas City for second place in

ALL-TIME SERIES: Browns, 2-1. LAST MET: Oct. 29, 1972 — Browns won, 27-20.

Broncos' 1973 Individual Leaders

RUSHING: Floyd Little, 256 carries for 979 yards (3.8 avg.)

and 12 touchdowns.

PASSING: Charley Johnson, completed 184 of 346 (53.2%) for 2,465 yards and 20 touchdowns.

RECEIVING: Riley Odoms, 43 for 629 yards (14.6 avg.) and 7

touchdowns.

SCORING: Jim Turner, 40 extra points and 22 field goals for 106 points.

PUNTING: Bill Van Heusen, 69 for 45.1 average.

PUNT RETURNS: Bill Thompson, 30 for 366 yards (12.2 avg.). KICKOFF RETURNS: Otis Armstrong, 20 for 472 yards (23.6

avg.).
INTERCEPTIONS: Calvin Jones, 4 for 69 yards (17.3 avg.).

TOP LINEMEN and LINEBACKER: Ray May LB; Marv Montgomery T; Paul Smith DT.

TOP DRAFT CHOICES: 1. Randy Gradishar LB (Ohio State); 2. Carl Wafer DT (Tennessee State); 3. Claudie Minor T (San Diego State).

SAN DIEGO CHARGERS

Nov. 3 at San Diego

COACH: Tommy Prothro, first year. 1973 record: 2-11-1. Scored 188 points to 386. Fourth place in Western Division of AFC. ALL-TIME SERIES: 1-1-1.

1973 SCORE: Tie, 16-16.

Chargers' 1973 Individual Leaders

RUSHING: Cid Edwards, 133 carries for 609 yards (4.6 avg.) and 1 touchdown.

PASSING: Dan Fouts, completed 87 of 194 (44.8 avg.) for 1,126 yards and 6 touchdowns.

RECEIVING: Jerry LeVias, 30 for 536 yards (17.9 avg.) and 3 touchdowns.

SCORING: Ray Wersching, 15 extra points and 11 field goals

for 48 points.

PUNTING: Dennis Partee, 72 for 41.1 average.

PUNT RETURNS: Ron Smith, 27 for 352 yards (13.0 avg.) and 2 touchdowns. Conference leader.

2 touchdowns. Pon Smith. 36 for 947 yards (26.3 avg.).

KICKOFF RETURNS: Ron Smith, 36 for 947 yards (26.3 avg.).
INTERCEPTIONS: Bob Howard, 5 for 25 yards (5.0 avg.).
TOP LINEMEN: Coy Bacon DE; Doug Wilkerson G; Russ
Washington T.

TOP DRAFT PICKS: 1a. Bo Matthews RB (Colorado); 1b. Don Goode LB (Kansas); 2. Mark Markovich C (Penn State);

Bill Rudder RB (Tennessee).

NEW ENGLAND PATRIOTS

Nov. 10 at New England

COACH: Chuck Fairbanks, second year. 1973 record: 5-9. 258 points to 300. Third place in Eastern Division of AFC. ALL-TIME SERIES: Browns, 1-0. LAST MET: Nov. 21, 1971 — Browns won, 27-7.

Patriots' 1973 Individual Leaders

RUSHING: Sam Cunningham, 155 carries for 516 yards (3.3 avg.) and 4 touchdowns.

PASSING: Jim Plunkett, completed 193 of 376 (51.3%) for

2,550 yards and 13 touchdowns.

RECEIVING: Reggie Rucker, 53 for 743 yards (14.0 avg.) and 3 touchdowns. SCORING: Jeff White, 21 extra points and 14 field goals for

63 points.

PUNTING: Bruce Barnes, 55 for 38.8 average.
PUNT RETURNS: Mack Herron, 27 for 282 yards (10.4 avg.) KICKOFF RETURNS: Mack Herron, 41 for 1,092 yards (26.6

avg.) and 1 touchdown.

INTERCEPTIONS: Ron Bolton, 6 for 65 yards (10.8 avg.).

TOP LINEMEN and LINEBACKER: Julius Adams DT; Edgar Chandler LB; John Hannah G.

TOP DRAFT PICKS: 1. Traded; 2a. Steve Corbett G (Boston College); 2b. Steve Nelson LB (North Dakota State); 3. Traded; 4. Traded; 5a. Andy Johnson RB (Georgia); 5b. Charlie Battle LB-DE (Grambling).

BUFFALO BILLS NOV. 24 AT CLEVELAND

COACH: Lou Saban, third year. 1973 record: 9-5. 259 points to 230. Second in Eastern Division of AFC.

ALL-TIME SERIES: Browns, 1-0. LAST MET: Nov. 26, 1972 — Browns won, 27-10.

Bills' 1973 Individual Leaders

RUSHING: O. J. Simpson, 332 carries for 2,003 yards (6.0 avg.) and 12 touchdowns. League leader.

PASSING: Joe Ferguson, completed 73 of 164 (44.5%) for 939 yards and 4 touchdowns.

RECEIVING: Bob Chandler, 30 for 427 yards (14.2 avg.) and 3

touchdowns. SCORING: John Leypoldt, 27 extra points and 21 field goals for 90 points.

PUNTING: Spike Jones, 66 for 40.3 average.
PUNT RETURNS: Donnie Walker, 25 for 210 yards (8.4 avg.).
KICKOFF RETURNS: Wallace Francis, 23 for 687 yards (29.9 avg.) and 2 touchdowns. Conference leader.
INTERCEPTIONS: Dwight Harrison, 5 for 117 yards (23.4 avg.)

and 1 touchdown.

TOP LINEMEN: Joe DeLamielleure G; Reggie McKenzie G; Walt Patulski DE.

TOP DRAFT PICKS: 1. Reuben Gant TE (Oklahoma State); 2. Doug Allen LB (Penn State); 3. Gary Marangi QB (Boston College).

SAN FRANCISCO 49ers DEC. 1 AT CLEVELAND

COACH: Dick Nolan, seventh year. 1973 record: 5-9. 262 points to 319. Tied New Orleans for third place in Western Division of NFC.

ALL-TIME SERIES: Browns, 5-3.

LAST MET: Sept. 27, 1970 — 49ers won, 34-31.

49ers' 1973 Individual Leaders

RUSHING: Vic Washington, 151 carries for 534 yards (3.5 avg.) and 8 touchdowns.

PASSING: Steve Spurrier, completed 83 of 157 (52.9%) for 882 yards and 4 touchdowns; John Brodie, completed 98 of 194 (50.5%) for 1,126 yards and 3 touchdowns.

RECEIVING: Ted Kwalick, 47 for 729 yards (15.5 avg.) and 5 touchdowns.

SCORING: Bruce Gossett, 26 extra points and 26 field goals for 104 points.

PUNTING: Tom Wittum, 79 for 43.7 average. Conference leader.
PUNT RETURNS: Bruce Taylor, 15 for 207 yards (13.8 avg.).
League leader.

KICKOFF RETURNS: Vic Washington, 24 for 549 yards (22.9 avg.).

INTERCEPTIONS: Bruce Taylor, 6 for 30 yards (5.0 avg.).

TOP LINEMEN and LINEBACKER: Forrest Blue C; Cedrick Hardman DE; Dave Wilcox LB.

TOP DRAFT PICKS: 1a. Wilbur Jackson RB (Alabama); 1b. Bill Sandifer DT (UCLA); 2a. Keith Fahnhorst TE (Minnesota); 2b. Delvin Williams RB (Kansas).

DALLAS COWBOYS

Dec. 7 at Dallas

COACH: Tom Landry, 14th season. 1973 record: 10-4. 382 points to 203. Tied Washington for first place in Eastern Division of NFC. Defeated Los Angeles in first playoff game, lost to Minnesota in Conference title game.

ALL-TIME SERIES: Browns, 12-5.

LAST MET: Dec. 12, 1970 - Dallas won, 6-2.

Cowboys' 1973 Individual Leaders

RUSHING: Calvin Hill, 273 carries for 1,142 yards (4.2 avg.) and 6 touchdowns.

PASSING: Roger Staubach, completed 179 of 286 (62.6%) for 2,428 yards and 23 touchdowns. League leader.

RECEIVING: Calvin Hill, 32 for 290 yards (9.1 avg.).

SCORING: Toni Fritsch, 43 extra points and 18 field goals for 97 points.

PUNTING: Marv Bateman, 55 for 41.6 average.

PUNT RETURNS: Golden Richards, 21 for 139 yards (6.6 avg.). KICKOFF RETURNS: Drew Pearson, 7 for 155 yards (22.1 avg.). INTERCEPTIONS: Lee Roy Jordan, 6 for 78 yards (13.0 avg.)

and 1 touchdown.

TOP LINEMEN and LINEBACKER: Lee Roy Jordan LB; Bob Lilly DT; John Niland G; Rayfield Wright T.

TOP DRAFT PICKS: 1a. Ed Jones DE (Tennessee State); 1b. Charley Young RB (North Carolina State); 2. Choice traded; 3. Cal Peterson LB (UCLA).

AAC STANDINGS

WI	EST	ERI	1	DIVIS	ION		1946	EAS	TER	N	DIVIS	ION	
CLEVE. S. F. L. A. Chi.	W 12 9 7 5	L2556	T 0 0 2 3	Pct. .857 .643 .583 .455	Pts. 423 307 305 263	0pp. 137 189 290 315	N. Y. Brook. Buff. Mia.	3	L 3 10 10	T 1 1 1 0	Pct. .769 .250 .250	Pts. 270 226 249 167	0pp. 192 339 370 378
	CT			PIONS		AME -	- CLEVELAND				k 9	2274	

WI	EST	ERN	1 1	DIVIS	ION		1947	EAST	TER	N	DIVIS	ION	
	W	L	T	Pct.	Pts.	Opp.		W	L	T	Pct.	Pts.	Opp.
CLEVE.	12	1	1	.923	410	185	N. Y.	11	2	1	.846	378	239
S. F.	8	4	2	.667	327	264	Buff.	8	4	2	.667	320	288
L. A.	7	7	0	.500	328	256	Brook.	3	10	1	.231	181	340
Chi.	1	13	0	.071	263	425	Balt.	2	11	1	.154	167	377
		CI	HAM	PIONS	HIP G	AME -	- CLEVELAND	14,	New	Yor	k 3		

WE	ST	ERN	1	DIVIS	ION		1948	EAST	ERI	N	DIVIS	ION	
	W	L	T	Pct.	Pts.	Opp.		W	1	T	Pct.	Pts.	Opp.
CLEVE.	14	0	0	1.000	389	190	Buff.	8	7	0	.533	388	375
S. F.	12	2	0	.857	492	248	Balt	. 7	8*	0	.467	350	355
L. A.	7	7	0	.500	258	305	N. Y	. 6	8	0	.429	265	301
Chi.	1	13	0	.071	202	439	Broo	k. 2	12	0	.143	253	387
*Include	vih 2	ision	al	nlay-off	name								

CHAMPIONSHIP GAME - CLEVELAND 49, Buffalo 7

1949

	W	L		PCT.	Pts.	Upp.	
CLEVE.	9	1	2	.900	339	171	FIRST ROUND PLAYOFF GAMES
S. F.	9	3	0	.750	416	227	CLEVELAND 31, Buffalo 21
Brk-N.Y.	8	4	0	.667	196	206	San Francisco 17, Brooklyn-New York 7
Buff.	5	5	2	.500	236	256	
Chi.	4	8	0	.333	179	268	CHAMPIONSHIP GAME
L. A.	4	8	0	.333	253	322	CLEVELAND 21, San Francisco 7
Ralt	7	11	0	083	172	341	

NFL STANDINGS

EASTERN CONFERENCE 1950 WESTERN CONFERENCE

	W	L	T	Pct.	Pts.	Opp.		W	L	T	Pct.	Pts.	Opp.
CLEVE.	10	2	0	.833	310	144	L. A.	9	3	0	.750	466	309
N.Y. Gts.	10	2	0	.833	268	150	Chi. Brs	9	3	0	.750	279	207
Phila.	6	6	0	.500	254	141	N. Y. Yks	7	5	0	.583	366	367
Pitt.	6	6	0	.500	180	195	Det.	6	6	0	.500	321	285
Chi. Cds.	5	7	0	.417	233	287	G. B.	3	9	0	.250	244	406
Wash.	3	9	0	.250	232	326	S. F.	3	9	0	.250	213	300
							Balt.	1	11	0	.083	213	462

EASTERN CONFERENCE PLAYOFF GAME — CLEVELAND 8, N. Y. Giants 3
WESTERN CONFERENCE PLAYOFF GAME — Los Angeles 24, Chicago Bears 14
CHAMPIONSHIP GAME — CLEVELAND 30, Los Angeles 28

EASTERN CONFERENCE 1951 WESTERN CONFERENCE

	W	L	T	Pct.	Pts.	Opp.		W	L	T	Pct.	Pts.	Opp.
CLEVE.	11	1	0	.917	331	152	L. A.	8	4	0	.667	392	261
N. Y. Gts	9	2	1	.818	254	161	S. F.	7	4	1	.636	225	205
Wash.	5	7	0	.417	183	296	Det.	7	4	1	.636	336	259
Pitt.	4	7	1	.364	183	235	Chi. Brs	7	5	0	.583	286	282
Phila.	4	8	0	.333	234	264	G. B.	3	9	0	.250	254	375
Chi. Cds	3	9	0	.250	210	287	N. Y. Yks	1	9	2	.100	241	382
	(AH:	MPI	ONSHII	P GAN	AF - L	os Anneles 24	CI	FVF	LAN	D 17		

EASTERN CONFERENCE 1952 WESTERN CONFERENCE

	W	L	T	Pct.	Pts.	Орр.		W	L	T	Pct.	Pts.	Opp.	
CLEVE.	8	4	0	.667	310	213	Det.	9	3	0	.750	344	192	
Phila.	7	5	0	.583	252	271	L. A.	9	3	0	.750	349	234	
N. Y.	7	5	0	.583	234	231	G. B.	6	6	0	.500	295	312	
Pitt.	5	7	0	.416	300	273	S. F.	6	6	0	.500	285	211	
Chi. Cds	4	7	1	.364	224	252	Chi. Brs	5	7		.416		326	
Wash.	4	8	0	.333	240	287	Dal.	1	11	0	.083	182	427	

WESTERN CONFERENCE PLAYOFF GAME — Detroit 31, Los Angeles 21
CHAMPIONSHIP GAME — Detroit 17, CLEVELAND 7

FAC			-	-						-			
EAS	TER	N	co	NFER	RENC	E	1953 W	ESTE	RN	C	ONFE	REN	CE
2000	W	L	T	Pct.	Pts.	Opp.	2.4	W		T	Pct.	Pts.	Opp
CLEVE. Phila.	11	1 4	0	.917	348 352	162 215	Det.			0	.833	271 372	20.
Wash.	6	5	î	.545	208	215	S. F.			1	.727	366	23
Pitt.	6	6	0	.500	211	263		Brs 3	8	1	.273	218	26
N. Y.	3	9	0	.250	179	277	Balt	. 3	9	0	.250	182	35
Chi. Cds	1	10 CI	HAM	.091 PIONS	190 HIP G	337 AME	G. B — Detroit 1			AND	.182	200	33
EAS	TER	N	co	NFER	ENC	E	1954 W	ESTE	RN	CC	NFE	REN	CE
	w	L	T	Pct.	Pts.	Opp.		W		T	Pct.	Pts.	Орр
CLEVE.	9	3	0	.750	336	162	Det.	9		1	.818	337	18
Phila.	7	4	1	.636	284	230				0	.667	301	27
N. Y. Pitt.	5	5	0	.583	293 219	184 263	S. F. L. A	. 7	5 5	1	.636	313	25
Wash.	3	9	0	.250	207	432		. 4	8	Ô	.333	234	25
Chi. Cds	2	10	0	.167	183	347	Balt.				.250	131	27
		G	HAM	PIUNS	HIP G	AME	- CLEVELA	ND 56	, De	troit	10		
EAS		N	co	NFER	RENC	E	1955 W	ESTE	RN	C	ONFE	REN	CE
CLEVE.	W 9	L 2	T	Pct.	Pts. 349	Opp. 218	L. A	. W		1	Pct.	Pts. 260	Opp 23
Wash.	8	4	0	.667	246	218	L. A Chi.	Brs 8		0	.727	294	25
N. Y.	6	5 7	1	.545	267	223	G. B	. 6	6	0	.500	258	27
Chi. Cds	4	7	1	.364	224	252	Balt	. 5	6	1	.455	214	239
Phila. Pitt.	4	7 8	0	.364	248 195	231	S. F. Det.	. 4	8 9	0	.333	216	291
	(CHA	MPI	ONSHI	P GAN	ME —	CLEVELANI	38, 1	_os /	Angel			
EAS	TER	N	co	NFER	RENC	E	1956 W	ESTE	RN	C	ONFE	REN	CE
2.1	W	L	T	Pct.	Pts.	Opp.		W		T	Pct.	Pts.	Орр
N. Y.	8	3	1	.727	264	197	Chi.			1	.818	363	240
Chi. Cds Wash.	7	5	0	.583	240 183	182	Det. S. F.			0	.750	300 233	188
CLEVE.	5	7	0	.417	167	177	Balt.		7	0	.417	270	321
Pitt.	5	7	0	.417	217	250	G. B	. 4	8	0	.333	264	342
Phila.	3	8 CH	1 AM	.273 PIONSI	143	215 MF -	L. A. - New York			O Bear	.333	291	307
												DENI	
EACT	TED			Pct.	Pts.	Opp.	1757 W	W	L	T	Pct.	Pts.	Орр
EAS			T					8		0	.667	251	231
	W	L	T				D-4		- 4	U		221	
CLEVE.	W 9	L 2	1	.818	269	172	Det.		4	0	.667	260	
CLEVE. N. Y. Pitt.	W 9 7 6	L 256	0 0	.818 .583 .500	269 254 161	172 211 178	S. F. Balt.	8	5	0	.667	260 303	264
CLEVE. N. Y. Pitt. Wash.	W 9765	L 2566	1 0 0 1	.818 .583 .500 .455	269 254 161 251	172 211 178 230	S. F. Balt. L. A.	8 7 6	5	0	.583	303 307	264 235 278
CLEVE. N. Y. Pitt. Wash. Phila.	W 97654	L 25668	0 0 1 0	.818 .583 .500 .455	269 254 161 251 173	172 211 178 230 230	S. F. Balt. L. A. Chi.	8 7 6 Brs 5	5 6 7	0 0	.583 .500 .417	303 307 203	264 235 278 211
CLEVE. N. Y. Pitt. Wash. Phila. Chi. Cds	W 976543	L 256689	1 0 0 1 0 0	.818 .583 .500 .455 .333 .250	269 254 161 251 173 200	172 211 178 230 230 299	S. F. Balt. L. A.	87 68 Brs 5	5 6 7 9	0000	.583 .500 .417 .250	303 307 203 218	264 235 278 211 311
CLEVE. N. Y. Pitt. Wash. Phila. Chi. Cds	W 976543	L 256689	0 0 0 0 0 0 0 0 0 0 0 0 0 0 0 0 0 0 0	.818 .583 .500 .455 .333 .250 ERENO	269 254 161 251 173 200 E PL/	172 211 178 230 230 299 AYOFF	S. F. Balt. L. A. Chi. G. B.	Brs 5	5 6 7 9	0 0 0 0 San	.583 .500 .417 .250 Francis	303 307 203 218	264 235 278 211
CLEVE. N. Y. Pitt. Wash. Phila. Chi. Cds	W 9 7 6 5 4 3 STER	L 256689 C C	O O O NF	.818 .583 .500 .455 .333 .250 ERENC	269 254 161 251 173 200 E PL/	172 211 178 230 230 299 AYOFF	S. F. Balt. L. A. Chi. G. B. GAME — — Detroit 5	Brs 5	5 6 7 9 31,	0 0 0 0 San	.583 .500 .417 .250 Francis	303 307 203 218 sco 27	264 235 278 211 311
CLEVE. N. Y. Pitt. Wash. Phila. Chi. Cds WES	W 976543	L 256689 N C C N C	ONF HAM	.818 .583 .500 .455 .333 .250 ERENC PIONS	269 254 161 251 173 200 E PL/ SHIP G	172 211 178 230 230 299 AYOFF AME	S. F. Balt. L. A. Chi. G. B GAME — — Detroit 5	Brs 5 Detroit 9, CLEV	5 6 7 9 31, /ELA RN L	O O O San ND	.583 .500 .417 .250 Francis 14 NFE Pct.	303 307 203 218 sco 27	264 235 278 211 311
CLEVE. N. Y. Pitt. Wash. Phila. Chi. Cds WES	W 976543	L 256689 C C N L 3	ONF HAN	.818 .583 .500 .455 .333 .250 ERENC PIONS NFER Pct. .750	269 254 161 251 173 200 E PLA SHIP G	172 211 178 230 299 AYOFF AME E Opp. 217	S. F. Balt. L. A. Chi. G. B GAME — — Detroit 5	Brs 5 . 3 Detroit 9, CLEV	5 6 7 9 31, /ELA RN L	O O O San ND	.583 .500 .417 .250 Francis 14 NFE Pct. .750	303 307 203 218 sco 27 RENC Pts. 381	264 235 278 211 311 311
CLEVE. N. Y. Pitt. Wash. Chi. Cds WES	W 976543 STER W 99	L 256689 C C N L 33	1 0 0 0 0 0 0 0 0 0 0 0 0 T	.818 .583 .500 .455 .333 .250 ERENC PIONS NFER Pct. .750 .750	269 254 161 251 173 200 E PLA SHIP G	172 211 178 230 230 299 AYOFF AME 0pp. 217 183	S. F. Balt. L. A. Chi. G. B GAME — Detroit 5 1958 W Balt. Chi.	Brs 5 Brs 5 Detroit 9, CLEV	5 6 7 9 31, /ELA RN L 3 4	O O O San ND C C T O O	.583 .500 .417 .250 Francis 14 ONFE Pct. .750 .667	303 307 203 218 sco 27 RENC Pts. 381 298	264 235 278 211 311 311 2E 0pp. 203 230
CLEVE. N. Y. Pitt. Wash. Phila. Chi. Cds WES EAS CLEVE. N. Y. Pitt.	W 9 7 6 5 4 3 STER W 9 9 7	L 256689 C C N L 334	1000 0000 0000 0000 0000 0000 0000 000	.818 .583 .500 .455 .333 .250 ERENC PIONS NFER Pct. .750 .750 .636	269 254 161 251 173 200 E PLA 6HIP G ENC Pts. 302 246 261	172 211 178 230 299 AYOFF AME 0pp. 217 183 230	S. F. Balt. L. A. Chi. G. B GAME — Detroit 5 1958 W Balt. Chi. L. A.	Brs 5 Brs 5 Detroit 9, CLEV	5 6 7 9 31, /ELA RN L 3 4	0 0 0 0 San ND	.583 .500 .417 .250 Francis 14 NFE Pct. .750 .667	303 307 203 218 sco 27 RENO Pts. 381 298 344	264 235 278 211 311 311 21 203 230 278
CLEVE. N. Y. Pitt. Wash. Phila. Chi. Cds WES EAS CLEVE. N. Y. Pitt. Wash.	W 97 6 5 4 3 3 TER W 9 9 7 4	L 256689 C C N L 3347	1000 0000 0000 0000 0000 0000 0000 000	.818 .583 .500 .455 .333 .250 PIONS NFER Pct. .750 .750 .636 .364	269 254 161 251 173 200 E PL/ 6HIP G ENC Pts. 302 246 261 214	172 211 178 230 299 AYOFF AME 0pp. 217 183 230 268	S. F. Balt. L. A. Chi. G. B F GAME — Detroit 5	Brs 5 Detroit 9, CLEV ESTEI W 9 Brs 8	5 6 7 9 31, /ELA RN L 3 4 4 6	0 0 0 0 San ND	.583 .500 .417 .250 Francis 14 NFE Pct. .750 .667 .500	303 307 203 218 sco 27 RENO Pts. 381 298 344 257	264 235 278 211 311 311 311 311 311 28 278 230 278 324
CLEVE. N. Y. Wash. Phila. Chi. Cds WES EAS CLEVE. N. Y. Pitt. Wash.	W 9776543 STER W 997422	L 256689 C C N L 334799	1 0 0 0 0 0 0 0 0 0 0 0 0 0 0 1 1 1 1 1	.818 .583 .500 .455 .333 .250 PERENC PCt. .750 .636 .364 .182	269 254 161 251 173 200 E PL/ HIP G ENC Pts. 302 246 261 214 261 235	172 211 178 230 239 279 AYOFF AME E 0pp. 217 183 230 268 356 306	S. F. Balt. L. A. Chi. G. B B GAME — Detroit 5	Brs 53 Detroit 9, CLEV W 99 Brs 88	5 7 9 31, /ELA RN L 3 4 6 7 10	0 0 0 0 0 San ND	.583 .500 .417 .250 Francii 14 NFE Pct. .750 .667 .500 .364	303 307 203 218 sco 27 RENO Pts. 381 298 344 257 261 193	264 235 278 211 311 311 311 312 203 278 276 382 276 382
CLEVE. N. Y. Pitt. Wash. Phila. Chi. Cds WES EAS: CLEVE. N. Y. Pitt. Wash. EAS	W 9776543 STER W 997422	L 2566689 C C N L 334799 C C	10001 0000 0000 0000 0000 11111 11111 11111	.818 .583 .500 .455 .333 .250 PERENC Pct. .750 .636 .182 .182 .182 ERENC	269 254 161 251 173 200 E PL/ HIP G ENC Pts. 302 246 261 214 261 235 E PLA	172 211 178 230 239 299 AYOFF AME 0pp. 217 183 230 268 356 306 YOFF	S. F. Balt. L. A. Chi. G. B GAME — Detroit 5 1958 W Balt. Chi. L. A. S. F. Det. G. B. GAME — I	Brs 5 3 Detroit 9, CLEV ESTEI W 99 Brs 8 66 44 1 New Yor	5 6 7 9 31. /ELARN L 3 4 4 6 6 7 10 k 10	0 0 0 0 0 0 San ND T 0 0 0 0 0 1 1	.583 .500 .417 .250 Francis 14 NFE Pct. .750 .667 .500 .364 .091	303 307 203 218 sco 27 REN (Pts. 381 298 344 257 261 193	264 235 278 211 311 311 312 202 278 276 382
CLEVE. N. Y. Pitt. Wash. Phila. Chi. Cds WES CLEVE. N. Y. Pitt. Wash. Chi. Cds Phila. EAS CHAM	W 976543 STER W 997422 TERM	L 2566689 N C C N C N C N C N S H	O O O O O O O O O O O O O O O O O O O	.818 .583 .500 .455 .333 .250 ERENC IPIONS NFER Pct. .750 .750 .636 .364 .182 .182 ERENC GAME	269 254 161 251 173 200 E PL/ EHIP G ENC Pts. 302 246 261 214 261 235 E PLA — Bal	172 211 178 230 299 AYOFF AME 0pp. 217 183 230 268 356 306 YOFF timore	S. F. Balt. L. A. Chi. G. B GAME — Detroit 5 1958 W Balt. Chi. L. A. S. F. Det. G. B. GAME — 123, New York	Brs 5 3 Detroit 9, CLEV ESTEI W 9 Brs 8 8 6 4 1 1 New York 17	5 6 7 9 31. /ELA /ELA L 3 4 4 6 7 10 k 10 (Sudd	0 0 0 0 0 San ND	.583 .500 .417 .250 Francis 14 NFE Pct. .750 .667 .667 .500 .364 .091 .EVELA	303 307 203 218 sco 27 REN (Pts. 381 298 344 257 261 193 ND 0 vertime	26/235 278 211 311 311 312 28 203 278 32/2 276 382
CLEVE. N. Y. Pitt. Wash. Phila. Chi. Cds WES CLEVE. N. Y. Pitt. Wash. Chi. Cds Phila. EAS CHAM	W 9776543 STER W 997422 TERM MPIO	L 2566689 N C C N C N SH N CO NSH	ONF HAM	.818 .583 .500 .455 .333 .250 MPIONS NFER Pct. .750 .636 .364 .182 .182 ERENC GAME	269 254 161 173 200 E PL/ SHIP G 246 261 214 261 235 E PLABAI 261 275 E PLABAI 261 275 E PLABAI 261 275 275 276 276 276 276 276 276 276 276 276 276	172 211 178 230 230 299 AYOFF AME E 0pp. 217 183 230 268 356 306 YOFF timore	S. F. Balt. L. A. Chi. G. B GAME — Detroit 5 1958 W Balt. Chi. L. A. S. F. Det. G. B. GAME — I	Brs 53 Detroit 9, CLEV ESTEI W 9 Brs 8 6 4 1 New Yor ork 17	5 6 7 9 31. /ELA RN L 3 4 4 6 6 7 10 k 10 (Sudd	0 0 0 0 San ND CCC T 0 0 0 0 1 1 1 CCC CCC CCC CCC CCC CCC C	.583 .500 .417 .250 Francis 14 NFE Pet. .750 .667 .500 .364 .091 EVELA death o	303 307 203 218 300 27 REN (Pts. 381 298 344 257 261 193 ND 0 vertime	264 235 278 211 311 311 312 203 236 278 324 276 382
CLEVE. N. Y. Pitt. Wash. Phila. Chi. Cds WES CLEVE. N. Y. Pitt. Chi. Cds Phila. EAS CHAM EAS	W 97 65 4 3 STER W 99 7 4 2 2 2 TERM MP10 TER W	L 256689 C C N C L 3347799 C C NSH N C	O O O O O O O O O O O O O O O O O O O	.818 .583 .583 .590 .455 .333 .250 .250 .750 .750 .750 .750 .3636 .364 .182 .182 .182 .182 .Pct.	269 254 161 173 200 E PL/ EHIP G 246 261 214 261 235 E PLA 261 235 E PLA 261 214 261 275 E PLA 261 275 276 276 276 276 276 276 276 276 276 276	172 211 178 230 239 24 25	S. F. Balt. L. A. Chi. G. B GAME — Detroit 5 1958 W Balt. Chi. L. A. S. F. Det. G. B GAME — I 23, New Yo	Brs 5 Detroit 9, CLEV W Brs 8 6 4 1 New Yorork 17 ESTEI	5 6 7 9 31. /ELA RN L 3 4 4 6 7 10 k 10 (Sudd	0 0 0 0 San ND CCC T 0 0 0 0 1 1 1 CCC T CCC T	.583 .500 .417 .250 Franci: 14 ON FE Pct. .750 .667 .500 .364 .091 .EVELA death o	303 307 203 218 scc 27 RENC Pts. 381 298 344 257 261 193 ND 0 overtime	26/233 278 211 311 311 311 312 203 230 278 324 276 382
CLEVE. N. Y. Pitt. Wash. Phila. Chi. Cds WES CLEVE. N. Y. Pitt. Chi. Cds CLEVE. CLEVE	W 97 65 43 TER W 99 7 4 2 2 TERM MP10 TER W 10	L 256689 C C N L 334799 C C NSH N C	O O O O O O O O O O O O O O O O O O O	.818 .583 .583 .684 .695 .696 .696 .396 .495 .395 .696 .396 .396 .396 .396 .396 .396 .396	269 254 161 173 200 SE PL/ SHIP G 2ENC Pts. 302 246 261 224 261 225 E PLA Bal	172 211 178 230 230 299 24YOFF AME E 0pp. 217 183 230 268 356 306 YOFF timore E	S. F. Balt. L. A. Chi. G. B GAME — Detroit 5 1958 W Balt. Chi. L. A. S. F. Det. G. B. GAME — I 23, New Yo	Brs 5 Detroit 9, CLEV W Brs 8 6 4 1 New Yorork 17 ESTEI W 9	5 6 7 9 9 31. /ELA RRN L 3 4 4 6 7 10 (Sudd) (Sudd) RRN L 3	0 0 0 0 San ND CCC T 0 0 0 0 1 1 1 CCC T 0	.583 .500 .417 .250 Francis 14 NFE Pct. .750 .667 .500 .364 .091 .EVELA death o	303 307 203 218 6cc 27 Pts. 381 298 344 257 193 ND 0 vertime Pts. 374	26/233 278 211 311 311 311 311 311 311 32/2 276 38/2 276 38/2 276 38/2 276 38/2 276 38/2 276 38/2 276 38/2 276 38/2 38/2 38/2 38/2 38/2 38/2 38/2 38/2
CLEVE. N. Y. Pitt. Wash. Chi. Cds WES CLEVE. N. Y. Pitt. Wash. Chi. Cds CHAM EAS CHAM EAS N. Y. CLEVE.	W 97765438TER W 997422TERM MPIO 7	L 256689 CC N L 334799 CONSH N L 25	ONF HAM	.818 .583 .580 .818 .828 .833 .580 .818 .828 .828 .828 .828 .828 .828 .828	269 254 161 251 173 200 E PL/ HHIP G Pts. 302 246 261 214 261 225 E PLA Bal EENC ENC ENC ENC ENC ENC ENC ENC ENC EN	172 211 1178 230 230 299 24YOFF AME E 0pp. 217 183 230 268 356 4YOFF timore E 0pp. 170 214	S. F. Balt. L. A. Chi. G. B GAME — Detroit 5 1958 W Balt. Chi. L. A. S. F. Det. G. B. G.	Brs 53 Detroit 9, CLEV ESTEI W 9 Brs 8 6 4 1 New York 17 ESTEI W 9 Brs 87	5 6 7 9 9 31. /ELA RN L 3 4 4 6 6 7 10 (Suddo (Suddo RRN L 3 4 4 4 6 7 1 0 4 1 4 1 4 1 4 1 4 1 4 1 4 1 4 1 4 1	0 0 0 0 San ND CCC T 0 0 0 1 1 1 CCC T 0 0 0	.583 .500 .500 Francis 14 DNFE Pct. .750 .364 .091 EVELA death 0	303 307 307 307 307 307 307 307 307 307	264 235 278 211 311 311 311 311 311 311 311 311 311
CLEVE. N. Y. Pitt. Wash. Chi. Cds WES CLEVE. N. Y. Pitt. Wash. Chi. Cds CHAM EAS N. Y. CLEVE. Phila.	W 97765438TER W 997422TERMPIO TER W 1077	L 256689 CC N L 334799 CN NSH N L 255	ONF HAM	.818 .583 .590 .455 .333 .250 PIONS PIONS NFER Pct. .750 .636 .364 .182 .182 ERENC GAME Pct. .833 .583 .583	269 254 161 251 173 200 EF PLA 302 246 261 235 EF PLA 261 235 EF PLA 284 270 268	172 211 178 230 230 299 299 299 217 183 230 306 268 356 306 YOFF timore E Opp. 170 214 278	S. F. Balt. L. A. Chi. G. B GAME — Detroit 5 1958 W Balt. Chi. L. A. S. F. Det. G. B GAME — I 23, New Young the Chi. Chi. S. F. Salt. S. Salt.	8	5 6 7 7 9 31. /ELA RN L 3 4 4 6 6 7 7 10 (Sudde Sudde	0 0 0 0 San ND CC T 0 0 0 0 1 1 1 0 0 0 0 0 0 0 0 0 0 0 0	.583 .500 .417 .250 Francis 14 DNFE .750 .667 .500 .364 .091 .091 .091 .750 .667 .750 .667 .500 .667 .500 .667 .500 .500 .500 .500 .500 .500 .500 .50	303 307 203 218 3218 3218 381 298 344 257 261 193 ND 0 0 vertime RENC Pts. 374 252 252 255	264 235 278 211 311 311 311 311 311 311 311 311 311
CLEVE. N. Y. Pitt. Wash. Phila. Chi. Cds WES CLEVE. N. Y. Pitt. Chi. Cds Phila. EAS CHAM EAS N. Y. CLEVE. Phila. Pitt.	W 97765438TER W 997422TERM MPIO 7	L 256689 CC N L 334799 CONSH N L 25	ONF HAM	.818 .583 .580 .818 .828 .833 .580 .818 .828 .828 .828 .828 .828 .828 .828	269 254 161 251 173 200 2E PL/ HIP G 246 261 214 261 235 E PLA 235 E PLA 246 257 E PLS 246 257 E PLS 246 257	172 211 178 230 230 299 AYOFF AME 217 183 230 268 356 370 4 YOFF timore 170 214 278 216	S. F. Balt. L. A. Chi. G. B GAME — Detroit 5 1958 W Balt. Chi. L. A. S. F. Det. G. B. GAME — I 23, New Yo 1959 W Balt. Chi. S. F. G. B. GAME — G. G. G. B. GAME — G. G	Brs 5 3 3 Detroit W FESTEI WW 11 17 ESTEI WW 99 BBrs 8 8 8 6 4 1 1 1 7 1 7 1 7 1 7 1 7 1 7 1 7 7 7 7	5 6 7 7 9 31. /ELA RN L 3 4 4 6 6 7 7 10 (Sudd (Sudd RN L 3 4 5 5 5	0 0 0 0 San ND CC T 0 0 0 0 1 1 1 0 0 0 0 0 0 0 0 0 0 0 0	.583 .500 .417 .250 Francii 14 DNFE Pct. .750 .667 .500 .091 .EVELA death o DNFE Pct. .750 .667 .506 .506 .506 .506 .667 .506 .506 .506 .506 .667 .667 .506 .667 .667 .667 .667 .667 .667 .756 .756	303 307 203 218 3218 3218 328 344 2257 261 193 ND 0 vertime Pts. 374 252 255 248	264 233 278 211 311 311 311 311 311 311 311 311 311
CLEVE. N. Y. Pitt. Wash. Chi. Cds WES CLEVE. N. Y. Pitt. Wash. Chi. Cds CHAM EAS N. Y. CLEVE. N. Y. CLEVE.	W 9776543 STER W 9977422 TERM W 107776	L 256689 CC N L 334799 CN NSH N L 255559	O O O O O O O O O O O O O O O O O O O	.818 .583 .583 .583 .583 .583 .583 .583 .58	269 254 161 251 173 200 EF PLA 302 246 261 235 EF PLA 261 235 EF PLA 284 270 268	172 211 178 230 230 299 299 299 217 183 230 306 268 356 306 YOFF timore E Opp. 170 214 278	S. F. Balt. L. A. Chi. G. B GAME — Detroit 5 1958 W Balt. Chi. L. A. S. F. Det. G. B GAME — I 23, New Young the Chi. Chi. S. F. Salt. S. Salt.	Brs 8 8 6 4 1 1 ESTEI	5 6 7 7 9 31. /ELA RN L 3 4 4 6 6 7 7 10 (Sudd (Sudd RN L 3 4 5 5 5	0 0 0 0 San ND CC T 0 0 0 0 1 1 1 0 0 0 0 0 1	.583 .500 .417 .250 Francis 14 DNFE .750 .667 .500 .364 .091 .091 .091 .750 .667 .750 .667 .500 .667 .500 .667 .500 .500 .500 .500 .500 .500 .500 .50	303 307 203 218 3218 3218 381 298 344 257 261 193 ND 0 0 vertime RENC Pts. 374 252 252 255	264 235 278 211 311 311 311 311 311 311 311 311 311

	W	L	T	Pct.	Pts.	Opp.		W	L	T	Pct.	Pts.	Opp.
Phila.	10	2	0	.833	321	246	G. B.	8	4	0	.667	332	209
CLEVE.	8	3	1	.727	362	217	Det.	7	5	0	.583	239	212
N. Y.	6	4	2	.600	271	261	S. F.	7	5	0	.583	208	205
St. L.	6	5	1	.545	288	230	Balt.	6	6	0	.500	288	234
Pitt.	5	6	1	.495	240	275	Chi.	5	6	1	.455	194	299
Wash.	1	9	2	.100	178	309	L. A.	4	7	1	.364	265	297
							Dal.	0	11	1	.000	177	369

CHAMPIONSHIP GAME - Philadelphia 17, Green Bay 13

EASTERN CONFERENCE 1961 WESTERN CONFERENCE

	W	L	T	Pct.	Pts.	Opp.		W	L	T	Pct.	Pts.	Opp.
N. Y.	10	3	1	.769	368	220	G. B.	11	3	0	.786	391	223
Phila.	10	4	0	.714	361	297	Det.	8	5	1	.615	270	258
CLEVE.	8	5	1	.615	319	270	Balt.	8	6	0	.571	302	307
St. L.	7	7	0	.500	279	267	Chi.	8	6	0	.571	326	302
Pitt.	6	8	0	.429	295	287	S. F.	7	6	1	.538	346	272
Dal.	4	9	1	.308	236	380	L. A.	4	10	0	.286	263	333
Wash.	1	12	1	.077	174	392	Minn.	3	11	0	.214	285	407
			LIAI	MOLON	DUID !	CAME	C D. 77		1	1.1.			

CHAMPIONSHIP GAME - Green Bay 37, New York O

EASTERN CONFERENCE 1962 WESTERN CONFERENCE

	W	L	1	Pct.	Pts.	Opp.		W	L	T	Pct.	Pts.	Opp.
N. Y.	12	2	0	.857	398	283	G. B.	13	1	0	.929	415	148
Pitt.	9	5	0	.643	312	363	Det.	11	3	0	.786	315	177
CLEVE.	7	6	1	.538	291	257	Chi.	9	5	0	.643	321	287
Wash.	5	7	2	.417	305	376	Balt.	7	7	0	.500	293	288
Dai.	5	8	1	.385	398	402	S. F.	6	8	0	.429	282	331
St. L.	4	9	1	.308	287	361	Minn.	2	11	1	.154	254	410
Phila.	3	10	1	.231	282	356	L. A.	1	12	1	.077	220	334
		(HAI	MPIONS	SHIP I	GAME -	Green Bay 1	16, N	ew '	York	7		

EASTERN CONFERENCE 1963 WESTERN CONFERENCE

	W	L	T	Pct.	Pts.	Opp.		W	L	T	Pct.	Pts.	Opp.	
N. Y.	11	3	0	.786	448	280	Chi.	11	1	2	.917	301	144	
CLEVE.	10	4	0	.714	343	262	G. B.	11	2	1	.846	369	206	
S. L.	9	5	0	.643	341	283	Balt.	8	6	0	.571	316	285	
Pitt.	7	4	3	.636	321	295	Det.	5	8	1	.385	326	265	
Dal.	4	10	0	.286	305	378	Minn.	5	8	1	.385	309	390	
Wash.	3	11	0	.214	279	398	L. A.	5	9	0	.357	210	350	
Phila.	2	10	2	.167	242	381	S. F.	2	12	0	.143	198	391	
			CHA	MPION	SHIP	GAME -	- Chicago 14,	Nev	V You	k I	0			

EASTERN CONFERENCE 1964 WESTERN CONFERENCE

	W	L	T	Pct.	Pts.	Opp.		W	L	T	Pct.	Pts.	Opp.
CLEVE.	10	3	1	.769	415	293	Balt.	12	2	0	.857	427	
St. L.	9	3	2	.750	351	331	G. B.	8	5	1	.615		777
Wash.	6	8	0	.429	307	305	Minn.	8	5	1	.615	355	296
Phila.	6	8	0	.429	312	313	Det.	7	5	2	.583	270	260
Dal.	5	8	1	.385	250	289	L. A.	5	7	2	.417	283	339
Pitt.	5	9	0	.357	253	315	Chi.	5	9	0	.357	260	379
N. Y.	2	10	2	.167	241	399	S. F.	4	10	0	.286	236	330
		CI	MAH	PIONS	HIP G	AMF -	CLEVELAND	27	Rall	imn	0 0		

EASTERN CONFERENCE 1965 WESTERN CONFERENCE

						-	 11.			-			
	W	L	T	Pct.	Pts.	Opp.		W	L	T	Pct.	Pts.	Opp.
CLEVE.	11	3	0	.786	363	325	G. B.	10	3	1	.769	316	224
Dal.	7	7	0	.500	325	280	Balt.	10	3	1	.769	389	284
N. Y.	7	7	0	.500	270	338	Chi.	9	5	0	.643	409	275
Wash.	6	8	0	.429	257	301	S. F.	7	6	1	.538	421	402
Phila.	5	9	0	.357	363	359	Minn.	7	7	0	.500	383	403
St. L.	5	9	0	.357	296	309	Det.	6	7	1	.462	257	295
Pitt.	2	12	0	.143	202	397	L. A.	4	10	0	.286	269	328

WESTERN CONFERENCE PLAYOFF GAME — Green Bay 13, Baltimore 10 (Sudden death overtime)

	4 4 4 4	a remainded to the	
EASTERN CONFERENCE	1966	WESTERN	CONFERENCE

		W	L	T	Pct.	Pts.	Opp.		W	L	T	Pct.	Pts.	Opp.
Dal.		10	3	1	.769	445	239	G. B.	12	2	0	.857	335	163
CLE	VE.	9	5	0	.643	403	259	Balt.	9	5	0	.643	314	226
Phil	a.	9	5	0	.643	326	340	L. A.	8	6	0	.571	289	212
St.	L.	8	5	1	.615	264	265	S. F.	6	6	2	.500	320	325
Was		7	7	0	.500	351	355	Chi.	5	7	2	.417	234	272
Pitt		5	8	1	.385	316	347	Det.	4	9	1	.308	206	317
Atl.		3	11	0	.214	204	437	Minn.	4	9	1	.308	292	304
N. Y		1	12	1	.077	263	501							

CHAMPIONSHIP GAME - Green Bay 34, Dallas 27

1967

EASTERN CONFERENCE

	CEN	TU	RY I	DIVISIO	N.			CAI	PITC	L D	IVISIO	N	
	W	L	T	Pct.	Pts.	Opp.		W	L	T	Pct.	Pts.	Opp.
CLEVE.	9	5	0	.643	334	297	Dal.	9	5	0	.643	342	268
N. Y.	7	7	0	.500	369	379	Phila.	6	7	1	.462	351	409
St. L.	6	7	1	.462	333	356	Wash.	5	6	3	.455	347	353
Pitt.	4	9	1	.308	281	320	N. O.	3	11	0	.214	233	379
E	ASTE	RN	CON	FEREN	CE PI	AYOFF	GAME - Da	llas 5	52.	CLE	VELAN	D 14	

WESTERN CONFERENCE

	COA	STA	L	DIVISIO	N			CEN	TRA	IL I	DIVISIO	N	
	W	L	T	Pct.	Pts.	Opp.		W	L	T	Pct.	Pts.	Opp.
L. A.	11	1	2	.917	398	196	G. B.	9	4	1	.692	332	209
Balt.	11	1	2	.917	394	198	Chi.	7	6	1	.538	239	218
S. F.	7	7	0	.500	273	337	Det.	5	7	2	.417	260	259
Atl.	1	12	1	.077	175	422	Minn.	3	8	3	.273	233	294

WESTERN CONFERENCE PLAYOFF GAME — Green Bay 28, Los Angeles 7
CHAMPIONSHIP GAME — Green Bay 21, Dallas 17

1968

EASTERN CONFERENCE

	CE	NTU	RY I	DIVISI	ON			CA	PITO	L D	IVISIO	N	
	W	L	T	Pct.	Pts.	Opp.		W	L	T	Pct.	Pts.	Opp.
CLEVE.	10	4	0	.717	394	271	Dal.	12	2	0	.857	431	186
St. L.	9	4	1	.692	325	289	N. Y.	7	7	0	.500	294	325
N. O.	4	9	1	.308	246	327	Wash.	5	9	0	.357	249	358
Pitt.	2	11	1	.154	244	397	Phila.	2	12	0	.143	202	351
E/	ACTE	DN	CON	CEDEN	CE DI	AVOFE	CAME _ CI	EVEL	AND	31	Dall	1 20	

WESTERN CONFERENCE

	CO	AST	AL I	DIVISIO	N			CEN	TRA	AL I	DIVISIO	DN	
	W	L	T	Pct.	Pts.	Opp.		W	L	T	Pct.	Pts.	Opp.
Balt.	13	1	0	.929	402	144	Minn.	8	6	0	.571	282	242
L. A.	10	3	1	.769	312	200	Chi.	7	7	0	.500	250	333
S. F.	7	6	1	.538	303	310	G. B.	6	7	1	.462	280	227
Atl.	2	12	0	.143	192	341	Det.	4	8	2	.333	207	241
	WESTE	DN	CON	FEREN	CF P	AVOFE	CAME _ B	Itimo	. 2	4 8	Ainnesn	14	

/ESTERN CONFERENCE PLAYOFF GAME — Baltimore 24, Minnesota 14 CHAMPIONSHIP GAME — Baltimore 34, Cleveland O

1969

EASTERN CONFERENCE

	CE	NTU	RY	DIVISIO	N			CA	PITO	L D	IVISIO	N	
	W	L	T	Pct.	Pts.	Opp.		W	L	T	Pct.	Pts.	Opp.
CLEVE.	10	3	1	.769	351	300	Dal.	11	2	1	.846	369	223
N.Y.	6	8	0	.429	264	298	Wash.	7	5	2	.583	307	319
St. L.	4	9	1	.308	314	389	N. O.	5	9	0	.357	311	393
Pitt.	1	13	0	.071	218	404	Phila.	4	9	1	.308	279	377
EA	CTE	DN	COL	CEDEN	CE DI	AVOER	CAME CI	EVEL	AND	TO	Dall.	. 14	

WESTERN CONFERENCE

	COA	STA	L I	IVISIO	N			CE	NTRA	LI	DIVISIO	N	
	W	L	T	Pct.	Pts.	Opp.		W	L	T	Pct.	Pts.	Opp.
L. A.	11	3	0	.785	320	243	Minn.	12	2	0	.857	379	133
Balt.	8	5	1	.615	279	268	Det.	9	4	1	.692	259	188
Atl.	6	8	0	.429	276	268	G. B.	8	6	0	.571	269	221
S. F.	4	8	2	.333	277	319	Chi.	1	13	0	.071	210	339

WESTERN CONFERENCE PLAYOFF GAME — Minnesota 23, Los Angeles 20
CHAMPIONSHIP GAME — Minnesota 27, CLEVELAND 7

1970

AMERICAN CONFERENCE

WEST

Dallas 17, San Francisco 10

CENTRAL

		0.	-17.	****						***			
	W	L	T	Pct.	Pts.	Opp.		W	L	T	Pct.	Pts.	Opp.
Cin.	8	6	0	.571	312	255	Oak.	8	4	2	.667	300	293
CLEVE.	7	7	0	.500	286	265	K. C.	7	5	2	.583	272	244
Pitt.	5	9	0	.357	210	272	S. D.	5	6	3	.455	282	278
Hous.	3	10	1	.231	217	352	Den.	5	8	1	.385	253	264
			EAS	T			DIV	110101	(A)	01.10	VAFF	CAME	
	W	L	T	Pct.	Pts.	Opp.							.5
Balt.	11	2	1	.846	321	234	Е			-			
*Miami	10	4	0	.714	297	228		Oakla	and	21,	Miami	14	
		10	0	.298			COL	CEDE	NCE	DI.	AVOE	CAM	-
	3		-										-
Bost.	2	12	0	.143	149	561		Baltin	ore	27.	Uaklan	d 17	
	CLEVE. Pitt. Hous. Balt. *Miami	Cin. 8 CLEVE. 7 Pitt. 5 Hous. 3 W Balt. 11 *Miami 10 N. Y. Jts. 4 Buff. 3	W L Cin. 8 6 CLEVE. 7 7 Pitt. 5 9 Hous. 3 10 W L Balt. 11 2 *Miami 10 4 N.Y. Jts. 4 10 Buff. 3 10	W L T Cin.	Cin. 8 6 0 .571 CLEVE. 7 7 0 .500 Pitt. 5 9 0 .357 Hous. 3 10 1 .231 EAST W L T Pct. Balt. 11 2 1 .846 *Miami 10 4 0 .714 N.Y. Jts. 4 10 0 .298 Buff. 3 10 1 .231	W L T Pct. Pts.	W L T Pct. Pts. Opp.	W L T Pct. Pts. Opp. Cin. 8 6 0 .571 312 255 Oak. CLEVE. 7 7 0 .500 286 265 K. C. Pitt. 5 9 0 .357 210 272 S. D. Hous. 3 10 1 .231 217 352 Den. EAST	W L T Pct. Pts. Opp. W	W L T Pct. Pts. Opp.			

NATIONAL CONFERENCE

				145	1110	INME	COMPERE	.140	-					
CENTRAL				RAL						WES	T			
	W	L	T	Pct.	Pts.	Opp.		W	L	T	Pct.	Pts.	Opp.	
Minn.	12	2	0	.857	335	143	S. F.	10	3	1	.769	352	267	
*Det.	10	4	0	.714	347	202	L. A.	9	4	1	.714	325	202	
Chi.	6	8	0	.429	256	261	Atl.	4	8	2	.333	206	261	
G. B.	6	8	0	.429	196	293	N. O.	2	11	1	.143	172	347	
			EAS	T			DIV	ISIO	ΙΔΙ	PI A	YOFF	GAME	S	
	W	L	T	Pct.	Pts.	Opp.					1.4			
Dal.	10	4	0	.714	299	221	San				Minne		4	
N. Y. G	ts. 9	5	0	.643	301	270		Da	llas	5, 1	Detroit	0		
St. L.	8	5	1	.615	325	228								
Wash.	6	8	0	.429	297	314	CON	FER	ENCE	PI	AYOFF	GAM	E	

1971

AMERICAN CONFERENCE

				PAIN	LEKI	OW14	COMPEN	.140	in.				
CENTRAL							WEST						
	W	L	T	Pct.	Pts.	Opp.		W	L	T	Pct.	Pts.	Opp.
CLEVE.	9	5	0	.643	285	273	K. C.	10	3	1	.769	302	208
Pitt.	6	8	0	.429	246	292	Oak.	8	4	2	.667	344	278
Hous.	4	9	1	.308	251	330	S. D.	6	8	0	.429	311	341
Cin.	4	10	0	.286	284	265	Den.	4	9	1	.308	203	275
		EA	ST				DIV	ISION	AL	PLA	YOFF	GAME	S
	W	L	T	Pct.	Pts.	Opp.	Ba	Itimor	e 20	, CI	EVEL	AND 3	
Miami	10	3	1	.769	315	174		Aiami	27.	Ka	isas Ci	ty 24	
*Balt	10	4	0	.714	313	140					overtin		
N. Y. Jts	. 6	8	0	.429	212	299							
N. E.	6	8	0	.429	238	325	CON	VEERE	NCI	E PI	AYOF	GAM	E
Buff.	1	13	0	.071	184	394		Mian	ii 2	1, B	altimor	e 0	

NATIONAL CONFERENCE

		CE	ENT	RAL			WEST							
	W	L	T	Pct.	Pts.	Opp.		W	L	T	Pct.	Pts.	Opp.	
Minn.	11	3	0	.786	245	139	S. F.	9	5	0	.643	300	216	
Det.	7	6	1	.538	341	286	L. A.	8	5	1	.615	313	260	
Chi.	6	8	0	.429	185	276	Atl.	7	6	1	.538	274	277	
G. B.	4	8	2	.333	274	298	N. O.	4	8	2	.333	266	347	

EAST									
Dal.	11	3	0	.786	406	222			
*Wash.	9	4	1	.692	276	190			
Phila.	6	7	1	.462	221	302			
St. L.	4	9	1	.308	231	279			
N. Y. Gts	. 4	10	0	.286	228	362			

DIVISIONAL PLAYOFF GAMES Dallas 20, Minnesota 12 San Francisco 24, Washington 20 CONFERENCE PLAYOFF GAME

Dallas 14, San Francisco 3

1972

AMERICAN CONFERENCE

CENTRAL							WEST							
		W	L	T	Pct.	Pts.	Opp.		W	L	T	Pct.	Pts.	Opp.
	Pitt. *CLEVE. Cin. Hous.	8	3 4 6 13	0000	.786 .714 .571	343 268 299 164	175 249 229 380	Oak. K. C. Den.	10 8 5	3690	0 0	.750 .571 .429	365 287 325	248 254 350
	nous.	_	-	EAS	1417	104	300	S. D.	4	9	1	.321	264	344
	Miami N.Y. Jets	W 14 7	L 0 7	T 0 0	Pct. 1.000 .500	Pts. 385 367	Орр. 171 324	М	iami :	20,	CLE	YOFF EVELAN , Oakla	ND 14	
	Balt. Buff. N. E.	5 4 3	9 11	0	.429 .321 .214	235 257 192	252 377 446	-				AYOFF		E

				N	AIIO	NAL	CONFERE	NCI						
		CI	ENT	RAL						WES	ST			
	W	L	T	Pct.	Pts.	Opp.		W	L	T	Pct.	Pts.	Opp.	
G. B. Det. Minn. Chi.	10 8 7 4	4579	0 1 0 1	.714 .607 .500	304 339 301 225	226 290 252 275	S. F. Atl. L. A. N. O.	8762	5 7 7 11	1 0 1	.607 .500 .464 .179	353 269 291 215	249 274 286 361	
	-		EAS							-	1	7.0	24.40	
Wash.	W 11	L 3	T	Pct. .786	Pts. 336	Opp. 218					AYOFF Francis			
*Dallas N.Y. Gts.	10	4	0	.714	319 331	240 247					Green			
St. L. Phila.	2	11	1	.321	193 145	303 352					6, Dall		E	

1973

AMERICAN CONFERENCE

	CE	NTF	AL							WES	T		
	W	L	T	Pct.	Pts.	Opp.		W	L	T	Pct.	Pts.	Opp.
Cin. *Pitt. CLEVE. Hous.	10 7 1	4 5 13	0020	.714 .714 .571 .071	286 347 234 199	231 210 255 447	Oak. Den. K. C. S. D.	9 7 7 2	4 5 5 11	1 2 2 1	.679 .571 .571 .179	292 354 231 188	175 296 192 386
	w	1	EAS	Pct.	Pts.	Opp.	DIV	1510	NAL	PL	YOFF	GAME	S
Miami Buff.	12	2 5	000	.857	343 259	150 230					ncinnat ittsburg		
N. E. N. Y. Jts Balt.	. 4	9 10 10	0 0	.357 .286 .286	258 240 226	300 306 341	CON				AYOFF		E

				N	AH	DNAL	CONFERENCE	
		C	ENT	RAL			WEST	
	W	L	T	Pct.	Pts.	Opp.	W L T Pct. Pts. Opp.	
Minn. Det. G. B. Chi.	12 6 5 3	2 7 7 11	0120	.857 .464 .429 .214	296 271 202 195	168 247 259 334	L. A. 12 2 0 .857 388 178 Atl. 9 5 0 .643 318 224 S. F. 5 9 0 .357 262 319 N. 0. 5 9 0 .357 163 312	
			EAS	T				
	W	L	T	Pct.	Pts.	Opp.	DIVISIONAL PLAYOFF GAMES Minnesota 27, Washington 20	
Dallas *Wash.	10	4	0	.714	382 325	203 198	Dallas 27, Los Angeles 16	
Phila. St. L. N. Y. Gt	5 4 s. 2	8 9 11	1 1	.393 .321 .179	310 286 226	393 365 362	CONFERENCE PLAYOFF GAME Minnesota 27, Dallas 10	

^{*}Fourth qualifier for playoffs.

ALL-AMERICA CONFERENCE

	— 1946 —
CLE. (OPP. CLE. OPP.
44 Miami (60,135)	. 0 20 San Francisco (70,385) .34
20 at Chicago (51,962)	. 6 16 at Los Angeles (24,800) 17
28 at Buffalo (30,302)	
24 New York (57,084)	
26 Brooklyn (43,713)	
7 at New York (34,252)	
31 Los Angeles (71,134) .	
	14 New York (40,469) 9
WON 12 LOST 2	POINTS: 423 OPPONENTS: 137
	<u> </u>
30 Buffalo (63,263)	.14 14 at San Francisco (54,483) . 7
55 at Brooklyn (18,876)	. 7 28 at Buffalo (43,167) 7
28 Baltimore (44,257)	. 0 13 Brooklyn (30,279) 12
41 at Chicago (18,450)	.21 37 San Francisco (76,504) .14
26 New York (80,067)	.17 28 at New York (70,060)28
10 Los Angeles (63,124) . 31 Chicago (35,266)	
	at New York (61,879) 3
WON 12 LOST 1 TIED 1	POINTS: 410 OPPONENTS: 185
	<u> </u>
19 Los Angeles (60,193) .	.14 35 New York (46,912) 7
42 at Buffalo (35,340)	
28 at Chicago (30,874)	. 7 14 San Francisco (82,769) . 7
21 Chicago (37,190)	
14 at Baltimore (22,359)	
30 Brooklyn (31,187)	
31 Buffalo (28,054)	.14 31 at Brooklyn (9,821)21
	49 Buffalo (22,981) 7
WON 14 LOST 0	POINTS: 389 OPPONENTS: 190
	— 1949 —
28 at Buffalo (31,839)	.28 61 at Los Angeles (27,427)14
21 Baltimore (21,621)	
14 New York (26,312)	
28 at Baltimore (36,837)	
42 Los Angeles (30,465) .	그런 선물 그 아내는 이 집에 가게 되었다면 하지 않아 가게 하면 하면 하는데 그리고 하다 그렇다.
28 at San Francisco (59,720)	.56 14 at Chicago (5,031) 6
PLAYOFF: 31	Buffalo (17,270) 21
	San Francisco (22,550) 7
WON 9 LOST 1 TIED 2	POINTS: 340 OPPONENTS: 171

NATIONAL FOOTBALL LEAGUE

— 1950 —

_ 19	50 —
	45 Pittsburgh (40,714)
— 19	51 —
10 at San Francisco (52,219) .24 38 at Los Angeles (67,186)23 45 Washington (33,968) 0 17 Pittsburgh (32,409) 0 14 New York (56,947) 13 34 at Chicago Cards (19,742) .17	20 Philadelphia (36,571)17 10 at New York (52,215) 0 42 Chicago Bears (40,969) .21 49 Chicago Cards (30,550) .28 28 at Pittsburgh (24,229) 0 24 at Philadelphia (16,263) 9
CHAMPIONSHIP: 17 at Los . WON 11 LOST 1	Angeles (57,540) 24 POINTS: 331 OPPONENTS: 152
— 19 37 Los Angeles (57,832) 7 21 at Pittsburgh (27,923) 20 9 New York (51,858) 17 49 at Philadelphia (27,874) 7 19 Washington (32,496) 15 6 at Detroit (56,029) 17	28 Chicago Cards (34,097) 13 29 Pittsburgh (34,973) 28 20 Philadelphia (28,948) 28 48 at Washington (22,679) 24 10 at Chicago Cards (24,541) 37 34 at New York (41,610) 37
	roit (50,934) 17
WON 8 LOST 4	POINTS: 310 OPPONENTS: 213
_ 19	53 —
27 at (Mil.) G. B. (22,604) 0 27 at Chicago Cards (24,374) . 7 37 Phil. (45,802) (N) 13 30 at Washington (33,963) 14 7 at New York (30,773) 0 27 Washington (47,845) 3 CHAMPIONSHIP: 16 at De	34 Pittsburgh (35,592) 16 23 San Francisco (80,698) . 21 20 at Pittsburgh (32,904) 16 27 Chicago Cards (24,499) . 16 62 New York (40,235) 14 27 at Philadelphia (38,564) 42 etroit (54,577) 17

WON 11 LOST 1

— 1954 —

- 1:	954 —
10 at Philadelphia (26,546) 28 31 Chicago Cards (24,101) 7 27 at Pittsburgh (33,262) 55 35 at Chicago Cards (23,823) 3 24 New York (30,448) 14 62 Washington (25,158) 3	39 at Chicago Bears (48,773) 10 6 Philadelphia (41,537) 0 16 at New York (45,936) 7 34 at Washington (21,761) 14 42 Pittsburgh (28,064) 7 10 Detroit (34,168) 14
CHAMPIONSHIP: 56 De	troit (34,168) 10
WON 9 LOST 3	POINTS: 336 OPPONENTS: 162
- 19	955 —
17 Washington (30,041) . 27 38 at San Francisco (46,150) . 3 21 Philadelphia (43,974) . 17 24 at Washington (29,168) . 14 41 Green Bay (51,482) 10 26 at Chicago Cards (29,471) . 20	24 New York (56,524)
CHAMPIONSHIP: 38 at Los	Angeles (87,695) 14
WON 9 LOST 2 TIED 1	POINTS: 349 OPPONENTS: 218
<u> </u>	956 —
7 at Chicago Cards (20,966) 9 14 at Pittsburgh (35,398) 10 9 New York (60,042) 21 9 at Washington (23,332) 20 16 Pittsburgh (50,358) 24 24 at Green Bay (28,590) 7	7 Baltimore (42,404)
WON 5 LOST 7	POINTS: 167 OPPONENTS: 177
<u> </u>	957 —
6 New York (58,095) 3 23 at Pittsburgh (35,570) 12 17 at Chicago Cards (26,341) . 7 24 Philadelphia (53,493) . 7 7 at Philadelphia (22,443) 17 21 Washington (52,936) 17	24 Pittsburgh (53,709) 0 30 at Washington (27,722) 30 45 Los Angeles (65,407) 31 31 Chicago Cards (40,525) 0 7 at Detroit (55,814) 20 34 at New York (54,294) 28
CHAMPIONSHIP: 14 at D	etroit (56,263) 59
WON 9 LOST 2 TIED 1	POINTS: 269 OPPONENTS: 172
19	958 —
	10 Detroit (75,563)
WON 9 LOST 3	POINTS: 302 OPPONENTS: 217

— 1959 —

7 at Pittsburgh (33,844) 17 34 at Chicago Cards (19,935) . 7 6 New York (65,534) 10 17 Chicago Cards (46,422) . 7 34 Washington (42,732) 7 38 at Baltimore (57,557) 31 WON 7 LOST 5	28 Philadelphia (58,275) 7 31 at Washington (32,266) 7 20 Pittsburgh (68,563) 21 20 San Francisco (56,854) 21 7 at New York (68,436)
40	
190	50 —
41 at Philadelphia (56,303) 24 28 Pittsburgh (67,692) 20 48 at Dallas (28,500) 7 29 Philadelphia (64,850) 31 31 at Washington (32,086) 10 13 New York (82,872) 17	28 St. Louis (49,192) 27 10 at Pittsburgh (35,215) 14 17 at St. Louis (26,146) 17 27 Washington (35,211) 16 42 Chicago (38,155) 0 48 at New York (56,517) 34
WON 8 LOST 3 TIED 1	POINTS: 362 OPPONENTS: 217
19	61 —
20 at Philadelphia (60,671) 27 20 St. Louis (50,443) 17 25 Dallas (43,638) 7 31 Washington (46,186) 7 17 Green Bay (75,042) 49 30 at Pittsburgh (29,266) 28 21 at St. Louis (26,696) 10	13 Pittsburgh (62,723) 17 17 at Washington (28,975) 6 45 Philadelphia (68,399) 24 21 New York (80,455) 37 38 at Dallas (23,500) 17 14 at Chicago (38,717) 17 7 at New York (61,084) 7
WON 8 LOST 5 TIED 1	POINTS: 319 OPPONENTS: 270
19	62 —
17 New York (81,115) 7 16 Washington (57,491) 17 7 at Philadelphia (60,671) 35 19 Dallas (44,041) 10 14 Baltimore (80,132) 36 34 at St. Louis (23,256) 7 41 at Pittsburgh (35,417) 14	14 Philadelphia (63,848) . 14 9 at Washington (48,169) . 17 38 St. Louis (41,815) . 14 35 Pittsburgh (53,601) . 14 21 at Dallas (24,226) 45 13 at New York (62,794) 17 13 at San Francisco (35,274) 10
WON 7 LOST 6 TIED 1	POINTS: 291 OPPONENTS: 257
_ 19	63 —
37 Washington (57,618) 14 41 at Dallas (28,710) 24 20 Los Angeles (54,713) 6 35 Pittsburgh (84,684) (N) 23 35 at New York (62,986) 24 37 Philadelphia (75,174) 7 6 New York (84,213) 33 WON 10 LOST 4	23 at Philadelphia (60,671)17 7 at Pittsburgh (54,497)9 14 St. Louis (72,932)20 27 Dallas (55,096)17 24 at St. Louis (32,531)10 10 at Detroit (51,382)38 27 at Washington (40,865)20 POINTS: 343 OPPONENTS: 262
R	0

__ 1964 __

- 13	04 —
?7 at Washington (47,577) 13 33 St. Louis (76,954) 33 28 at Philadelphia (60,671) 20 27 Dallas (72,062) 6 7 Pittsburgh (80,530) (N) 23 20 at Dallas (37,456) 16 42 New York (81,050) 20 CHAMPIONSHIP: 27 Balti WON 10 LOST 3 TIED 1	30 at Pittsburgh (49,568)
— 19	00 —
13 St. Louis (80,161) 49 35 at Philadelphia (60,579) 17 24 Pittsburgh (80,187) (N) 19 23 Dallas (80,432) 17 38 at New York (62,864) 14 17 Minnesota (83,505) 27	38 Philadelphia (72,807) .34 34 New York (82,426) .21 24 at Dallas (76,251) .17 42 at Pittsburgh (42,757) .21 24 Washington (77,765) .16 7 at Los Angeles (49,048) .42 27 at St. Louis (29,348) .24 en Bay (50,852) .23
WON 11 LOST 3	POINTS: 363 OPPONENTS: 325
19	66 —
38 at Washington (48,643) 14 20 Green Bay (83,943) 21 28 St. Louis (74,814) 34 28 at New York (62,916) 7 41 Pittsburgh (82,687) (N) 10 30 Dallas (84,721) 21 49 at Atlanta (57,235) 17	6 at Pittsburgh (39,690) 16 27 Philadelphia (77,968) 7 14 Washington (78,566) 3 14 at Dallas (75,504) 26 49 New York (61,651) 40 21 at Philadelphia (58,074) 33 38 at St. Louis (47,721) 10
WON 9 LOST 5	POINTS: 403 OPPONENTS: 259
19	67 —
14 Dallas (81,039) 21 14 at Detroit (57,383) 31 42 at New Orleans (77,045) 7 21 Pittsburgh (82,949) (N) 10 20 St. Louis (77,813) 16 24 Chicago (83,183) 0 34 at New York (62,903) 38 PLAYOFF: 14 at Dallas	34 at Pittsburgh (47,131) 14 7 at (Mil.) G. B. (50,074) 55 14 Minnesota (68,431) 10 42 Washington (72,798) 37 24 New York (78,594) 14 20 at St. Louis (47,782) 16 24 at Philadelphia (60,658) 28 s (70,786) 52
WON 9 LOST 5	POINTS: 334 OPPONENTS: 297
— 19	68 —
24 at New Orleans (74,215) 10 7 at Dallas (68,733) 28 6 Los Angeles (82,514) 24 31 Pittsburgh (81,865) 24 21 St. Louis (79,349) 27 30 at Baltimore (60,238) 20 30 Atlanta (67,723) 7 PLAYOFF: 31 Dallas	33 at San Francisco (31,359) 21 35 New Orleans (70,125) 17 45 at Pittsburgh (41,572) 24 47 Philadelphia (62,388) 13 45 New York (83,193) 10 24 at Washington (50,661) 21 16 at St. Louis (39,746) 27 (81,497) 20 nore (80,628) 34
WUN 10 LOST 4	POINTS: 394 OPPONENTS: 273

_ 1969 _

	77.
27 at Philadelphia (60,658) 20 27 Washington (82,581) 23 21 Detroit (82,933) 28 27 at New Orleans (71,274) 17 42 Pittsburgh (84,078) (N) 31 31 21 St. Louis (81,186) 21 42 Dallas (84,850) 10	3 at Minnesota (47,900)51 24 at Pittsburgh (47,670)3 28 New York (80,595)17 28 at Chicago (45,050)24 20 Green Bay (82,137)7 27 at St. Louis (44,924)21 14 at New York (62,966)27
	s (69,321) 14 nesota (47,900) 27
WON 10 LOST 3 TIED 1	POINTS: 351 OPPONENTS: 300
— 19	70 —
31 N. Y. Jets (85,703) 21 31 at San Francisco (37,502) 34 15 Pittsburgh (84,349) 7 30 Cincinnati (83,520) 27 24 Detroit (83,577) 41 28 at Miami (75,313) 0 10 San Diego (80,047) 27	20 at Oakland (54,463) 23 10 at Cincinnati (60,007) 14 28 Houston (74,723) 14 9 at Pittsburgh (50,214) 28 21 at Houston (50,582) 10 2 Dallas (75,458) 6 27 at Denver (51,001) 13
WON 7 LOST 7	POINTS: 286 OPPONENTS: 265
— 19	71 —
31 Houston (73,387) 0 14 at Baltimore (56,837) 13 20 Oakland (84,285) 34 27 Pittsburgh (83,391) 17 27 at Cincinnati (60,284) 24 0 Denver (75,674) 27 14 Atlanta (76,825) 31	9 at Pittsburgh (50,202) 26 7 at Kansas City (50,388) 13 27 New England (65,238) 7 37 at Houston (37,921) 24 31 Cincinnati (82,705) 27 21 at New Orleans (72,794) 17 20 at Washington (53,041) 13
PLAYOFF: 3 Baltimore	
WON 9 LOST 5	POINTS: 285 OPPONENTS: 273
— 19	72 —
10 Green Bay (75,771) 26 27 at Philadelphia (65,720) 17 27 Cincinnati (81,564) 6 7 Kansas City (83,819) 31 0 Chicago (72,339) 17 23 at Houston (38,113) 17 27 at Denver (54,656) 20 PLAYOFF: 14 Miami	26 at New York lets (62 614) 10
WON 10 LOST 4	POINTS: 268 OPPONENTS: 249
— 19	73 —
24 Baltimore (74,303) 14	3 at Minnesota (45,590) 26
6 at Pittsburgh (49,396) 33	23 at Houston (37,230) 13
12 N. Y. Giants (76,065) 10	7 at Oakland (47,398) 3
17 Cincinnati (70,805)10 9 Miami (72,070)17	21 Pittsburgh (67,773) 16
42 Houston (61,146)13	20 at Kansas City (70,296) 20
16 San Diego (68,244)16	17 at Cincinnati (58,266)34 17 at Los Angeles (73,948)30
WON 7 LOST 5 TIED 2	POINTS: 234 OPPONENTS 255

BROWNS VS. NFL TEAMS

OPPONENT	WON	LOST	TIED
Atlanta Falcons	. 2	1	0
Baltimore Colts	. 5	2	0
Buffalo Bills	. 1	0	0
Chicago Bears		2	0
Cincinnati Bengals	. 6	2	0
Dallas Cowboys	. 12	5	0
Denver Broncos	. 2	1	0
Detroit Lions	. 1	8	0
Green Bay Packers	. 4	5	0
Houston Oilers	. 8	0	0
Kansas City Chiefs	. 0	2	1
Los Angeles Rams	. 5	3	0
Miami Dolphins	. 1	1	0
Minnesota Vikings	. 1	3	0
New England Patriots	. 1	0	0
New Orleans Saints	. 5	0	0
New York Giants	. 23	15	2
New York Jets	. 2	0	0
Oakland Raiders	. 1	2	0
Philadelphia Eagles	. 27	10	1
Pittsburgh Steelers	. 35	13	0
St. Louis Cardinals	. 29	8	3
San Diego Chargers	. 1	1	1
San Francisco 49ers	. 5	3	0
Washington Redskins	. 31	5	1
	_	-	-
Totals	.213	92	9 Pct698

1974 CENTRAL DIVISION SCHEDULES – AFC

CINCINNATI BENGALS

Sept.	15	CLEVELAND
Sept.	22	SAN DIEGO
Sept.	29	at San Francisco
Oct.	6	WASHINGTON
Oct.	13	at Cleveland
Oct.	20	at Oakland
Oct.	27	HOUSTON
Nov.	3	at Baltimore
Nov.	10	PITTSBURGH
Nov.	17	at Houston
Nov.	24	KANSAS CITY
Dec.	2	at Miami (Mon.)
Dec.	8	DETROIT
Dec.	14	at Pittsburgh (Sat)

HOUSTON OILERS

Se	pt.	15	SAN DIEGO
Se	ept.	22	at Cleveland
Se	ept.	29	KANSAS CITY
00	et.	6	PITTSBURGH
00	ct.	13	at Minnesota
00	ct.	20	ST. LOUIS
00	t.	27	at Cincinnati
No	ov.	3	at New York J
No	ov.	10	at Buffalo
N	ov.	17	CINCINNATI
No	ov.	24	DALLAS
De	ec.	1	at Pittsburgh
De	ec.	8	art Denver
De	ec.	15	CLEVELAND

CLEVELAND BROWNS

Sept.	15	at Cincinnati
Sept.	22	HOUSTON
Sept.	29	at St. Louis
Oct.	6	OAKLAND
Oct.	13	CINCINNATI
Oct.	20	at Pittsburgh
Oct.	27	DENVER
Nov.	3	at San Diego
Nov.	10	at New England
Nov.	17	PITTSBURGH
Nov.	24	BUFFALO
Dec.	1	SAN FRANCISCO
Dec.	7	at Dallas (Sat.)
Dec.	15	at Houston

PITTSBURGH STEELERS

Sept.	15	BALTIMORE
Sept.	22	at Denver
Sept.	29	OAKLAND
Oct.	6	at Houston
Oct.	13	at Kansas City
Oct.	20	CLEVELAND
Oct.	28	ATLANTA (Mon.)
Nov.	3	PHILADELPHIA
Nov.	10	at Cincinnati
Nov.	17	at Cleveland
Nov.	25	at New Orleans (Mor
Dec.	1	HOUSTON
Dec.	8	at New England
Dan	14	CINICININIATI (Cot)

ATTENDANCE DATA

10 LARGEST STADIUM **CROWDS***

85,703	New York Jets	1970
85,532	Doubleheader	1969
84,918	Doubleheader	1968
84.850	Dallas	1969
84.721	Dallas	1966
84,684	Pittsburgh	1963
84,349	Pittsburgh	1970
84,285	Oakland	1971
84.236	Doubleheader	1967
84.213	New York Giants	1963
*There	have been 54 cro 0.000	wds

10 LARGEST ROAD CROWDS

92,180	Chicago All-Star	1951
87,695	Los Angeles (a)	1955
80.010	Miami (Playoff)	1972
77.045	New Orleans	1967
76.251	Dallas	1965
75.504	Dallas	1966
75.313	Miami	1970
75.000	Chicago All-Star	1955
75,000	Chicago All-Star	1956
74,215	New Orleans	1968

NFL CLUB RECORDS IN CLEVELAND

Atlanta	76,825	1971
Baltimore (a)	80.628	1968
Buffalo	70.104	1972
Chicago	83.183	1967
Cincinnati	83,520	1970
Dallas	84,850	1969
Denver	75,674	1971
Detroit	83,577	1970
Green Bay	83,943	1966
Houston	74,723	1970
Kansas City	83,819	1972
Los Angeles	82,514	1968
Miami	72,070	1973

Minnesota	83,505	1965
New England	65,238	1971
New Orleans	70,125	1968
New York Giants	84,213	1963
New York Jets	85.703	1970
Oakland	84.285	1971
Philadelphia	79,289	1964
Pittsburgh	84.684	1963
St. Louis	81.186	1969
San Diego	80.047	1970
San Francisco	80,698	1953
Washington	82,251	1969
Senatura Sizit	L. W. E. S.	

BROWNS' RECORDS IN EACH CITY - NFL

Atlanta Baltimore	57,235 60,238	1966 1968
Chicago	48,773	1954
Cincinnati	60,284	1971
Dallas	76,251	1965
Denver	51,656	1972
Detroit	57,383	1967
Green Bay	50,852 (a)	1965
Green Bay		
(Milwaukee)	50,074	1967
Houston	50,582	1970
Kansas City	70,296	1973
Los Angeles	87,695 (a)	1955
Miami	80,010 (b)	
Minnesota	47,900	1969
New York Giants	68,436	1959
New York Jets	62,614	1972
New Orleans	77,045	1967
Oakland	54,463	1970
Philadelphia	71,237 (c)	1950
Pittsburgh	54,497	1963
San Diego	54,205	1972
St. Louis	47,782	1967
San Francisco	52,219	1951
Washington	53,041	1971

(a) Championship Game(b) Divisional Playoff(c) Municipal Stadium

1973 ATTENDANCE SUMMARY

HOME

2 Pre-Season Games	129,795 490,406
Total Home Attendance	620,201

ROAD

7 League Games	382,124 199,388
Total Road Attendance	581,512
Total Attandance	201 712

ATTENDANCE DATA

		e Home . Attend.	Road Attend.	Pre-Season Attend.	Playoffs & Championship	Total Attendance
1946 1947 1948 1949 1950 1951 1952 1953 1955 1956 1957 1958 1959 1960 1961 1962 1963 1964 1965 1966 1967 1968 1969 1970 1971 1972 1973	777666666666666677777777777777777777777	399,962 392,760 318,619 189,604 200,319 231,414 240,204 274,671 183,476 251,444 221,648 324,165 370,781 338,380 337,972 426,886 422,043 487,430 549,334 557,283 544,250 544,807 527,107 578,360 567,377 578,360 567,377 541,505 528,591 490,406	206,060 270,619 270,728 211,565 232,361 231,854 200,656 183,272 200,101 220,892 161,887 222,185 264,375 257,990 234,767 268,909 289,807 331,642 337,929 369,055 389,783 402,976 366,524 380,442 379,082 381,467 382,182 382,124	35,964 33,106 43,279 63,997 125,642 259,359 116,310 189,571 182,255 247,200 302,221 226,348 224,602 191,477 *197,513 173,603 240,081 *267,807 218,544 254,591 246,708 *295,514 291,232 283,248 347,550 334,051 397,140 329,183	40,469 61,879 22,981 39,820 62,805 57,540 50,934 54,577 43,827 87,695 55,263 61,174 79,544 50,852 70,786 162,125 117,221 74,082 80,010	682,455 758,364 655,607 504,986 621,127 780,167 608,104 702,091 609,659 807,231 685,756 827,961 920,932 787,847 770,252 869,398 951,931 1,086,879 1,185,351 1,231,781 1,314,083 1,346,988 1,359,271 1,294,017 1,331,105 1,387,923 1,201,713
Total	s 1.	1,040,798	8,031,234	6,118,104	1,273,584	26,463,720

^{*}Includes Miami Playoff Bowl games at end of season.

Browns'	Championship Playoff Game Scores — NFL
	1950 Cleveland 30, Los Angeles 28 1951 Los Angeles 24, Cleveland 17 1952 Detroit 17, Cleveland 7 1953 Detroit 17, Cleveland 16 1954 Cleveland 56, Detroit 10 1955 Cleveland 38, Los Angeles 14 1957 Detroit 59, Cleveland 14 1964 Cleveland 27, Baltimore 0 1965 Green Bay 23, Cleveland 12 1968 Baltimore 34, Cleveland 0 1969 Minnesota 27, Cleveland 7
Bro	wns' Conference Playoff Game Scores
	1950 Cleveland 8, New York 3 1957 New York 10, Cleveland 0 1967 Dallas 52, Cleveland 14 1968 Cleveland 31, Dallas 20 1969 Cleveland 38, Dallas 14
Bro	vns' Divisional Playoff Game Scores
	1971 Baltimore 20, Cleveland 3 1972 Miami 20, Cleveland 14
Bro	wns' College All-Star Game Scores
	1951 Cleveland 33, All-Stars 0
	1955 All-Stars 30, Cleveland 27 1956 Cleveland 26, All-Stars 0 1965 Cleveland 24, All-Stars 16

ALL-TIME BROWNS' ROSTER-1946-1973

ADAMLE, TONY (Ohio State) 47-51, 54; ADAMS, CHET (Ohio University) 46-48; AGASE, ALEX (Illinois) 48-51; AKINS, AL (Washington State) 46; ALLEN ERMAL (Kentucky) 47; AMSTUTZ, JOE (Indiana) 57; ANDREWS, BILLY (Southeastern Louisiana) 67-73; ATKINS, DOUG (Tennessee) 53-54.

BABICH, BOB (Miami-Ohio) 73; BAKRER, SAM (Oregon State) 60-61; BARISICH, CARL (Princeton) 73; BARNES, ERICH (Purdue) 65-71; BARNEY, EPPIE (lowa State) 67-68; BASSETT, MAURICE (Langston) 54-56; BATTLE, JIM (Southern University) 66; BEACH, WALTER (Contral Michigan) 63-66; BENZ, LARRY (Northwestern) 63-65; BETTRIDGE, ED (Bowling Green) 64; BEUTLER, TOM (Toledo) 70; BLANDIN, ERNIQ (Michigan State) 58-59; BORTON, JOHN (Ohio State) 57; BRADLEY, HAROLD (lowa), 54-57; BREWER, JOHNNY (Mississippi), 61-67; BREW-STER, DARRELL (Purdue) 52-58; BRIGGS, BOB (Heidelberg) 71-73; BROOWS, CLIFFORD (Tennessee State) 72-73; BROWN, DEAN (Ft. Valley State) 69; BROWN, JIM (Syracuse) 57-65; BROWN, JOHN (Purdue) 71; BUMGARDNER, REX (West Virginia) 50-52; BUNDRA, MIKE (Southern California) 64.

CALEB, JAMIE (Grambling) 60-65; CAMPBELL, MILT (Indiana) 57; CAROLLO, JOE (Notre Dame) 72-73; CARPENTER, KEN (Oregon State) 50-53; CARPENTER, LEW (Arkansas) 57-58; CARPENTER, PRESTON (Arkansas) 56-59; CASSADY HOWARD (Ohio State) 62; CATLIN, TOM (Oklahoma) 53-54,57-58; CAYLOR, LOWELL (Miami-Ohio) 64; CHERGKE, GEORGE (Dhio State) 46; CLARK, MONTE (Southern California) 60-62; CLINE, OLLIE (Ohio State) 48; COCKROFT, DON (Adams State) 68-73; COLE, EMERSON (Toledo) 50-52; COLELLA, TOM (Canisius) 60-62; CLINE, OLLIE (Ohio State) 48; COCKROFT, DON (Adams State) 68-73; COLE, EMERSON (Toledo) 50-52; COLELLA, TOM (Canisius) 60-61; DANIELL, JIM (Ohio State) 46; DARDEN, THOM (Michigan) 72-73; DAVIS, BEN (Defiance) 67-68, 70-73; DAVIS, DICK (Nebraska) 69; CASSADY, HOWARD (Colege) 58; DEVROW, BILLY (CORNELL, BO (Washington) 71-72; COSTELLO, VINCE (Ohio University) 57-66; COTTON, FEST (Dayton) 72; COWAN, BOB (Indiana) 47-48; CORNELL, BO (Washington) 71-73; COPPAGE, ALTON, OKARDAN, RON (Wittenberg)

BOBBY (Mississippi) 60-66; FREEMAN, BOB (Auburn) 57-58; FURMAN, JOHN (Texas Western) 62.

GAIN, BOB (Kentucky) 52, 54-64; GARCIA, JIM (Purdue) 65; GARLINGTON, JOHN (Louisiana State) 68-73; GATSKI, FRANK (Marshall) 46-55; GAUDIO, BOB (Ohio State) 47-49, 51; GAULT, DON (Hofstra) 70; GAUTT, PRENTICE (Oklahoma) 60; GIBRON, ABE (Purdue) 50-56; GILLOM, HORACE (Nevada) 47-56; GLASS, BILL (Baylor) 62-68; GLASS, CHIP (Florida State) 69-73; GOOSBY, TOM (Baldwin-Wallace) 63; GORGAL, KEN (Purdue) 50, 53-54; GOSS, DON (Southern Methodist) 56; GRAHAM, OTTO (Northwestern) 46-55; GRANT, WES (UCLA) 72; GREEN, ERNIE (Louisville) 62-68; GREEN, RON (North Dakota) 67-68; GREEN, VAN (Shaw) 73; GREENWOOD, DON (Illinois) 46-47; GREGORY, ACK (Delta State) 67-71; GRIGG, FORREST (Tulsa) 48-51; GROVES, GEORGE (Marquette) 46; GROZA, LOU (Ohio State) 46-59, 61-67.

HALL, CHARLIE (Houston) 71-73; HANULAK, CHET (Maryland) 54, 57; HARRINGTON, JOHN (Marquette) 46; HARRAWAY, CHARLEY (San Jose State) 66-68; HELLUIN, JERRY (Tulane) 52-53; HERRING, HAL (Auburn) 50-52; HICKERSON, GENE (Mississippi) 58-60, 62-73; HOAGLIN, FRED (Pittsburgh) 66-72; HOLDEN, STEVE (Arizona State) 73; HOOKER, FAIR (Arizona State) 69-73; HORN, DON (San Diego State) 73; HONCKER, FAIR (Arizona State) 49; HOUSTON, JIM (Ohio State) 60-72; HOUSTON, LIN (Ohio State) 49; HOUSTON, JIM (Ohio State) 60-72; HOWDTON, BILL (Rice) 59; HUMBLE, WELDON, (Ficambling) 65-72; HOWTON, BILL (Rice) 59; HUMBLE, WELDON, (Ficambling) 65-72; HOWTON, BILL (Rice) 59; HUMBLE, WELDON, TOM (Kentucky) 63-65; HUTCHISON, CHUCK (Ohio State) 73.

ISBELL, JOE BOB (Houston) 66.

ISBELL, JOE BOB (Houston) 66.

JACKSON, RICHARD (Southern University) 72; JAGADE, HARRY (Indiana) 51-53; JAMES. NATHANIEL (Florida A. & M.) 68; JAMES TOMMY (Ohio State) 48-55; JENKINS, AL (Tulsa) 69-70; JOHNSON, MITCH (UCLA) 71; JOHNSON, RON (Michigan) 69; JOHNSON, WALTER (California State-L.A.) 65-73; JONES, DAVE (Kansas State) 69-71; JONES, DUB (Tulane) 48-55; JONES, EDGAR (Pittsburgh) 46-49; JONES, HOMER (Texas Southern) 70; JONES, JOE (Tennessee State) 70-71, 73; JORDAN, HENRY (Virginia) 57-58.

KANICKI, JIM (Michigan State) 63-69; KAPTER, ALEX (Northwestern) 46-47; KELLERMANN, ERNIE (Miami-Ohio) 66-71; KELLY, LEROY (Morgan State) 64-73; KINARD, BILLY (Mississippi) 56; KING, DON (Kentucky) 54; KINGREA, RICK (Tulane) 71-72; KISSELL, JOHN

(Boston College) 50-52, 54-56; KOLESAR, BOB (Michigan) 46; KONZ, KEN (Louisiana State) 53-59; KOSIKOWSKI, FRANK (Notre Dame) 48; KREITLING, RICH (Illinois) 59-63; KUECHENBERG, RUDY (Purdue) 70. LAHR, WARREN (Western Reserve) 48-59; LANE, GARY (Missouri) 66-67; LAVELLI, DANTE (Ohio State) 46-56; LEFEAR, BILLY (Henderson State) 72-73; LEIGH, CHARLES (No college) 66-69; LEWIS, CLIFF (Duke) 46-51; LINDEN, ERROL (Houston) 61; LINDSEY, DALE (Western Kentucky) 65-72; LLOYD, DAVE (Georgia) 59-61; LONG, MEL (Toledo) 72-73; LUCCI, MIKE (Tennessee) 62-64; LUND, BILL (Case Tech) 46-47.

MACEAU, MEL (Marquette) 46-48; MACERELLI, JOHN (St. Vincent) 56; MAJORS, BOBBY (Tennessee) 72; MARSHALL, JIM (Ohio State) 60; MARTIN, JIM (Notre Dame) 50; MASSEY, CARLTON (Texas) 54-56; MATHESON, BOB (Duke) 67-70; MAYNE, LEWIS (Texas) 47; McCLUNG, WILLIE (Florida A. & M.) 58-59; McCORMACK, MIKE (Kansas) 54-62; McCUSKER, JIM (Pittsburgh) 63; McDONALD, TOMMY (Oklahoma) 68; McKAY, BOB (Texas) 70-73; McKINNIS, HUGH (Arizona State) 73; McNEIL, CLIFTON (Grambling) 64-67; MEMMELAR, DALE (Wyoming) 64-65; MEYLAN, WAYNE (Nebraska) 68-69; MICHAELS, WALTER (Washington & Lee) 52-61; MINNIEAR, RANDY (Purdue) 70; MITCHELL, ALVIN (Morgan State) 68-69; MITCHELL, BOB (Illinois) 58-61; MODZE-LEWSKI, DICK (Maryland) 64-66; MODZELEWSKI, ED (Maryland) 55-9; MORNIS, MCRIS (MICHAELS, CARLE) (MARYLAND) (MORZE, FRANK (Boston Coffege) 62-63; MOSSELLE, DOM (Superior Teachers) 50; MOSTARDO, RICHARD (Kent) 60; MOTLEY, MARION (Nevada) 46-53; MURPHY, FRED (Georgia Tech) 60.

NAGLER, GERN (Santa Clara) 60-61; NELSEN, BILL (Southern California) 68-72; NINOWSKI, JIM (Michigan State) 58-59, 62-66; NOLL, CHARLES (Dayton) 53-59; NUTTING, ED (Georgia Tech) 61.

O'BRIEN, FRANCIS (Michigan State) 59; O'CONNELL, TOM (Illinois) 56-57; O'CONNOR, BILL (Notre Dame) 49; OLIVER, BOB (Abilene Christian) 69; ORISTAGLIO, BOB (Pennsylvania) 51.

PALMER, DARRELL (Texas Christian) 49-53; PALUMBO, SAM (Notre Dame) 55-56; PAELLE, NON (Michigan) 51; PAIPPS, MIKE (Purdue) 70-73; PIETROSANTE, NICK

JIM (Idaho) 60; PRÜITT, GREĞ (Oklahoma) 73; PTAČĒK, BOB (Michigan) 59; PUCCI, BEN (No college) 48; PUTNAM, DUANE (College of Pacific) 61.

QUINLAN, BILL (Michigan State) 57-58; QUINLAN, VOLNEY (San Diego State) 56.

RAIMEY, DAVE (Michigan) 64; RATTERMAN, GEORGE (Notre Dame) 52-56; RECHICHAR, BERT (Tennessee) 52; RENFRO, RAY (North Texas State) 52-63; REYNOLDS, BILLY (Pittsburgh) 53-54, 59; REYNOLDS, CHUCK (Tulsa) 69-70; RHOME, JERRY (Tulsa) 69; RICHARDSON, GLOSTER (Jackson State) 72-73; RIGHETTI, JOE (Waynesburg) 69-70; ROBERTS, WALTER (San Jose State) 64-67; ROBINSON, FRED (Washington) 57; ROKISKY, JDHN (Duquesne) 46; ROMAN, NICK (Ohio State) 72-73; ROMANISZYN, JIM (Edinboro State) 73; RYAN, FRANK (Rice) 62-68; RYMKUS, LOU (Notre Dame) 46-51.

SABAN, LOU (Indiana) 46-49; SABATINO, BILL (Colorado) 68; SANDUSKY, JOHN (Villanova) 50-55; SCALES, GHARLEY (Indiana) 65; SCARRY, MIKE (Waynesburg) 46-47; SCAHERATH, DICK (Ohio State) 59-71; SCHOEN, TOM (Notre Dame) 70; SCHULTZ, RANDY (Jowa State Teachers) 66; SCHWENK, BUD (Washington University) 46; SCOTT, BO (Ohio State) 69-73; SCOTT, CLARENCE (Kansas State) 71-73; SCZUREK, STAN (Purdue) 63-65; SELAWSKI, GENE (Purdue) 60; SENSANBAUGHER, DEAN (Ohio State) 48; SHARKEY, ED (Duke) 52; SHERIFF, STAN (California Poly) 57; SHERK, JERRY (Oklahoma State) 70-73; SHINER, DICK (Maryland) 67; SHOALS, ROGER (Maryland) 63-64; SHOFNER, JIM (Texas Christian) 58-63; SHORTER, JIM (Detroit) 62-63; SHULA, DON (John Carroll) 51-52; SHURNAS, MARSHALL (Missouri) 47; SIKICH, MIKE (Northwestern) 71; SIMONETTI, LEN (Tennessee) 46-48; SKIBINSKI, JOE (Purdue) 52; SMITH, BN (Merska) 55-56; SMITH, GAYLON (Southwestern) 46; SMITH, JIM RAY (Baylor) 56-62; SMITH, KEN (New Mexico) 73; SMITH, RALPH (Mississipp) 65-68; SNIDOW, RON (Oregon) 68-72; SPEEDIE, MAC (Utah) 46-52; SPENCER, JOE (Oklahoma State) 49; STAROBA, PAUL (Michigan) 72; STEINBRUNDER, DON (Washington State) 53; STEPHENS, LARRY (Texas) 60-61; STEUBER, BOB (Missouri) 46; STEVENSON, RICKEY (Arizona) 70; STIENKE, JIM (S. W. Texas State) 73; SUMM

ULINSKI, ED (Marshall) 40-49; OFFIRM, WARDL (Ohio State) versity) 68-69.
WARD. CARL (Michigan) 67-68; WARFIELD. PAUL (Ohio State) 64-69; WATKINS. TOM (Iowa State) 61; WEBBR, KEN (Presbyterian) 63; WEBFR. CHUCK (West Chester State) 55-56; WHITE, BOB (Stanford) 55; WHITLOW, BOB (Arizona) 68; WIGGIN. PAUL (Stanford) 57-67; WILLIAMS. A. D. (College of Pacific) 60; WILLIAMS, SIDNEY (Southern University) 64-66; WILLIS, BILL (Ohio State) 46-53; WILSON, TOM (No college) 62; WOOTEN, JOHN (Colorado) 59-67; WREN, JUNIOR (Missouri) 56-59; WRIGHT, GEORGE (Sam Houston) 72; WYCINSKY, CRAIG (Michigan State) 72.
YANCHAR, BILL (Purdue) 70; YONAKOR, JOHN (Notre Dame) 46-70.

CRAIG (Michigan State) 72.

YANCHAR, BILL (Purdue) 70: YONAKOR, JOHN (Notre Dame) 4649; YOUNG, GEORGE (Georgia) 46-53; YOUNGBLOOD, GEORGE (California State-L.A.) 67; YOUNGELMAN, SID (Alabama) 59.

BROWNS' LEADERS

RUS	SHIN	G	1946-	1973	SC			
Motley	1946 ATT. 73	YDS. 601	AVG. 8.2	Groza	TD 0	1946 PAT 45	FG 13	TOT. 84
moticy	1947	001	0.2	GIOLU	0	1947	10	0,1
Motley	146 1948	889	6.1	Groza	0	39	7	60
Motley	157	964	6.1	Groza	0	1948 51	8	75
Motley	1949 113	570	5.0	Motley	8	1949	0	48
Motley	1950 140	810	5.8	Groza	1	1950 29	13	74
Jones	1951 104	492	4.8	Groza	0	1951 43	10	73
Motley	1952 104	444	4.3			1952		
Wioties	1953	444	4.5	Groza	0	32 1953	19	89
Jagade	86 1954	344	4.0	Groza	0	39	23	108
Bassett	144	588	4.0	Groza	0	1954 37	16	85
Morrison	1955 156	824	5.3	Groza	0	1955	11	77
	1956	756	4.0	GIOZA	·	1956	**	**
P. Carpenter	188 1957	756	4.0	Groza	.0	18 1957	11	51
Brown	200 1958	942	4.7	Groza	0	32	15	77
Brown	257	1527	5.9	Brown	18	1958	0	108
Brown	1959 290	1329	4.6	Brown	14	1959	0	84
Brown	1960 215	1257	5.8	Baker	0	1960 44	12	80
Brown	1961 305	1408	4.6	Groza	0	1961 37	16	85
Brown	1962 230	996	4.3	Brown	18	1962	0	108
Brown	1963 291	1863	6.4	Brown	15	1963	0	90
	1964					1964		
Brown	280 1965	1446	5.2	Groza	0	49 1965	22	115
Brown	289	1544	5.3	Brown	21	1966	0	126
Kelly	1966 209	1141	5.5	Kelly	16	0	0	96
Kelly	1967 235	1205	5.1	Kelly	13	1967	0	78
Kelly	1968 248	1239	5.0	Kelly	20	1968	0	120
10740	1969			Cockroft	0	1969 45	12	81
Kelly Johnson	196 137	817 471	4.2 3.4	Collins	11	1970	0	66
Kelly	1970	656	3.2	Cockroft	0	34 0	12	70 66
Scott	151	625	4.1			1971		
Kelly Scott	234 179	865 606	3.7 3.4	Cockroft Kelly	12	34	15	79 72
Kelly	1972 224 123	811 571	3.6	Cockroft Pitts	0 8	1972 22 0	28	94 48
K. Brown	1973 161	537	3.3	Cockroft Phipps	5	1973 24 0	22	90 30
Kelly	132	389	2.9	Pruitt	5	0	0	30

BROWNS' LEADERS

PASSING 1946-1973 RECEIVING

			1946						330		
		Att		. Yds.	Int	TO		1946		123	
	Graham	174		1834			Langue.	NO.	YDS.	TD	
	Granain	1/4	7.53	1034	5	17	Lavelli	40	843	8	
	2		1947	2200				1947			
	Graham	269	163	2753	11	25	Speedie	67	1146	6	
			1948					1948			
	Graham	333	173	2713	15	25	Speedie	58	816	4	
			1949					1949			
	Graham	285		2785	10	19	Speedie	62	1028	7	
			1950								
	Graham	253		1943	20	14	Speedie	1950	E40		
	Granani	233		1943	20	14	Speedie	42	548	1	
			1951			Na	Lavelli	1951	FOC		
	Graham	265	147	2205	16	17	Laveill	43	586	6	
			1952				Speedie	1952	011	-	
	Graham	364	181	2816	24	20	Speedie	62	911	5	
			1953				Lavelli	1953	702		
	Graham	258		2722	9	11	Laveill	45	783	6	
			1954	-3			Lavelli	1954	000	-	
	Graham	240		2141	18	11	Laveill	47	802	7	
	dianam	240		2141	10	11		1955			
	×2007		1955	1211		7	Brewster	34	622	6	
	Graham	185	98	1721	8	15		1956			
			1956				Brewster	28	417	1	
	O'Connell	96	42	551	8	4			411		
			1957				4000020	1957	71.6		
	O'Connell	96	42	551	0	4	Brewster	30	614	2	
	=(==iliteti	-	1958					1958			
	Plum	189	217.2	1610	11	11	P. Carpenter	29	474	1	
	rium	109		1619	11	11		1959			
			1959				Howton	39	610	1	
	Plum	266	156	1992	8	14	Howton		510	1	
			1960				449224 249	1960	100		
	Plum	250	151	2297	5	21	Mitchell	45	612	6	
			1961			-		1961			
	Plum	302	177	2416	10	18	Renfro	48	834	6	
	· rain	-		2410	10	10		1962			
			1962		-		Brown	47	519	5	
	Ryan	194	112	1541	7	10		1963	122		
			1963				Collins	43	674	12	
	Ryan	256	135	2026	13	25			0/4	13	
			1964					1964	1000		
	Ryan	334	174	2404	19	25	Warfield	52	920	9	
			1965	2020		2.		1965			
	Ryan	243	119	1751	13	18	Collins	50	884	10	
	Ryali	400		1/31	13	10					
	Section 1		1966					1966			
	Ryan	382	200	2974	14	29	Collins	56	946	12	
		-	1967					1967			
	Ryan	280	136	2026	16	20	Green	39	269	6	
			1968					1968			
	Nelsen	293	152	2366	10	19	Warfield	50	1067	12	
	reiseir			2300	10	10		1969			
			1969	0740			Collins	54	786	11	
	Nelsen	352	190	2743	19	23	Warfield	42	886	10	
			1970				1	970			
	Nelsen	313	159	2156	16	16	Scott	40	351	4	
	Phipps	60	29	529	5	1	Morin	37	611	1	
			1971					1971			
	Nelsen	325	174	2319	23	13	Hooker	45	649	1	
	Phipps	47	13	179	4	1	Morin	40	581	2	
			1972					1972			
	Phipps	305	144	1994	16	13	Pitts	36	620	8	
1	Nelsen	31	14	141	3	0	Hooker	32	441	2	
	at land	147	1973	22.3		12		1973			
	Phipps Horn	299	148	1719	20	9	Pitts	31 26	317	4	
	Horn	8	4	22	U	1	Morin	26	417	1	
						-	•				

PRE-SEASON GAMES

1950 (5-0)	1961 (3-2)
1950 (5-0) G. B. at Toledo (10,000)38-7	Det. at Det. (25,602) 7-35 S. F. at S. F. (38,759) 27-24 L. A. at L. A. (40,086) 34-17 Pitt, at Akron (27,758) 38-6 Det. at Cleve. (41,374) 17-35
Balt. at Cin. (21,000)34-7	L. A. at L. A. (40,086)34-17
Det. at Akron (23,670)35-14 Chi. Brs at Cleve. (51,076) 27-23 Pitt. at Buff. (15,259)41-31	Pitt. at Akron (27,758)38-6
	Det. at Cleve. (41,3/4)1/-35
1951 (4-1)	1962 (5-0) Det at Det (34 241)
N. Y. Yks at Akr. (25,820) 52-0	Pitt. at Cleve. (77,683)33-10
Det. at Det. (35,165)20-21	S. F. at Portland (27,161) .34-27
College All-Stars (92,180) .33-0 N. Y. Yks at Akr. (25,820) 52-0 Det. at Det. (35,165) 20-21 Chi. Brs at Chi. (67,342) .32-21 L. A. at Cleve. (38,851) 7-6	Det. at Det. (34,241) 17-14 Pitt, at Cleve. (77,683) 33-10 S. F. at Portland (27,161) .34-27 L. A. at L. A. (43,118) 26-24 Chi. at Chi. (57,878) 28-24
1952 (2-2)	1002 (2.3)
G. B. at G. B. (22,215) 21-14 Chi. Brs at Cleve. (37,976) 14-7 Det. at Syracuse (26,000) .21-28 S. F. at Akron (30,119) 31-35	Det. at Det. (37,248)10-24 Balt. at Cleve. (83,218)7-21 S. F. at S. F. (28,335) 24-7 L. A. at L. A. (45,623)23-14 Pitt. at Canton (18,462) 7-16 Jan. 5, 1964 Playoff Bowl G. B. at Miami (54,921) .23-40
Det. at Syracuse (26.000) .21-28	S. F. at S. F. (28,335)24-7
	Pitt. at Canton (18,462) 7-16
1953 (4-1-1) 5 5 25 5 (36.273) 20-7	Jan. 5, 1964 Playoff Bowl G. B. at Miami (54,921) .23-40
S. F. at S. F. (36,273) 20-7 L. A. at L. A. (21,440) 9-27 Det. at Det. (39,985) 24-24 Balt. at Akron (20,000) 23-21 Chi. Brs at Chi. (36,796) 20-14 G. B. at Cleve. (22,336) 21-13	1964 (4-1)
Det. at Det. (39,985)24-24 Rait at Akron (20,000)23-21	S. F. at S. F. (27,404) 7-26
Chi. Brs at Chi. (36.796)20-14	S. F. at S. F. (27,404)
G. B. at Cleve. (22,336)21-13	Det. at Det. (36,946)35-14
1954 (2-3) G B at G B (15.747) 14-13	G. B. at Cleve. (83,736)20-17
G. B. at G. B. (15,747)14-13 L. A. at L. A. (58,567)10-38 S. F. at S. F. (46,877)21-38 Det. at Dallas (42,000)31-56	1965 (5-1) College All-Stars (68.000) .24-16
S. F. at S. F. (46.877)21-38 Det. at Dallas (42.000)31-56	S. F. at S. F. (22,000)37-21
Chi. Brs at Cleve. (17,631) 35-7	L. A. at L. A. (29,508)21-19
1955 (1-5)	S. F. at S. F. (22,000) 37-21 L. A. at L. A. (29,508) 21-19 Det. at Det. (28,803) 28-14 G. B. at Cleve. (83,118) 14-30 Pitt. at Akron (23,162) 28-16
College All-Stars (75.000) .27-30 G. B. at Akron (22.000) .13-7 S. F. at S. F. (41.604) .14-17 L. A. at L. A. (35.948) .21-38 Det. at Cleve. (29.581) .3-19 Chi. Brs at Chi. (43.067) .21-24	Pitt, at Akron (23,162)28-16
S. F. at S. F. (41.604)14-17	1966 (3-2)
Det. at Cleve. (29,581) 3-19	S. F. at S. F. (27.867)28-17
Chi. Brs at Chi. (43,067) .21-24	Atl. at Atl. (48,548)42-3
1956 (2-5)	L. A. at L. A. (63,285) 6-16 S. F. at S. F. (27,867) 28-17 Atl. at Atl. (48,548) 42-3 Balt. at Cleve. (83,418) 17-24 Pitt. at Birming. (23,590) .13-10
College All-Stars (75,000) .26-0 S. F. at S. F. (38,741) . 17-28 L. A. at L. A. (40,175) . 6-17 G. B. at Cleve. (15.456) . 20-21 Det. at Det. (48,105) . 0-17 Det. at Akron (28,201) . 14-31 Chi. Brs at Chi. (56,543) .24-14	1967 (1-5)
L. A. at L. A. (40.175) 6-17	Phil. at Canton (17.500)13-28
Det. at Det. (48.105) 0-17	L. A. at L. A. (36.942)17-24
Det. at Akron (28.201)14-31	Atl. at Atl. (52,240)31-34
1957 (2-4)	Minn. at Minn. (40,012)42-14
Det. at Det. (40.150)10-20	Phil. at Canton (17.500)13-28 S. F. at S. F. (27,482)14-42 L. A. at L. A. (36.942)17-24 Atl. at Atl. (52,240)31-34 G. B. at Cleve. (84.236)21-30 Minn. at Minn. (40,012)42-14 Jan. 7, 1968 Playoff Bowl L. A. at Miami (37,102)6-30
Det. at Det. (40.150) 10-20 Pitt. at Akron (26.669) .28-13 S. F. at S. F. (32.840) 17-21 L. A. at L. A. (45.011) 14-20 Det. at Cleve. (34.369) 23-7	1968 (2-3)
L. A. at L. A. (45.011)14-20	L. A. at L. A. (64,020)21-23 S. F. at S. F. (26.801)31-17 N. O. at N. O. (70,045)27-40 Buff. at Buff. (45,448)22-12 G. B. at Cleve. (84,918)9-31
Det. at Cleve. (34.369)23-/ Chi. Brs at Chi. (47,354) . 3-29	N. O. at N. O. (70,045)27-40
1050 (2.2)	Buff. at Buff. (45,448)22-12
Pitt, at Akron (27,202)10-0 Det. at Det. (36,662)	1969 (3-2-1)
Det. at Det. (36.662) 7-17	S. F. at Seattle (32.219) .21-16
S. F. at S. F. (31,339)16-21	L. A. at L. A. (54,937)10-7
Det. at Cleve. (35.343)41-7	G. B. at Cleve. (85.532)17-27
1959 (2-4)	S. F. at Seattle (32.219) .21-16 L. A. at L. A. (54,937) 10-7 S. D. at S. D. (36,005) 19-19 G. B. at Cleve. (85,532) 17-27 Wash. at Wash. (45,994) .20-10 Minn. at Akron (28,561) .16-23
Pitt. at Pitt. (27.432) 20-34 Det. at Akron (22,654) 3-9 S. F. at S. F. (24.737) 14-17 L. A. at L. A. (55.883) 27-24 Det. at Det. (33,435) 28-31 Chi. Brs at Cleve. (25,316) 33-31	19/0 (2-4)
S. F. at S. F. (24.737)14-17	L. A. at L. A. (71,559)17-30 S. F. at Tampa (41,851)17-10 K. C. at Memphis (31,532) 13-16 Cip at Cip (57,112) 24-31
L, A, at L. A. (55.883)27-24	K. C. at Memphis (31,532) 13-16
Chi. Brs at Cleve. (25,316) 33-31	Cin. at Cin. (57,112)24-31
1960 (5-1)	Cin. at Cin. (57,112) 24-31 Minn. at Cleve. (83,043) 21-24 N. Y. Giantsat N. Y. (62,461) 30-29
Det, at Det. (24,620) 28-14 Pitt. at Pitt. (16.360) 27-24	1971 (1-5)
L. A. at L. A. (48,175)17-22	S. F. at S. F. (40,000)24-38
S. F. at Portland (25.898) .26-24 Chi. at Akron (21.568) .16-10	Dal. at Dal. (69,099)15-16
Det. at Cleve. (25,911)14-10	Chi. at S. Bend (43,568)19-20
Det. at Det. (24,620) 28-14 Pitt. at Pitt. (16,360) 27-24 L. A. at L. A. (48,175) 17-22 S. F. at Portland (25,898) .26-24 Chi. at Akron (21,568) 16-10 Det. at Cleve. (25,911) 14-10 Jan. 7. 1961 Plavoff Bowl Det. at Miami (34,981) .16-17	1971 (1-5) S. F. at S. F. (40.000) 24-38 L. A. at L. A. (52,503) 5-17 Dal. at Dal. (69,099) 15-16 Chi. at S. Bend (43,568) 19-20 N. Y. G. at Cleve. (82,710) .30-7 St. L. at St. L. (46,171) 13-27
1972 (0-6)	1072 (2 2 1)
L. A. at L. A. (64,803) 3-13	S. F. at Cleve. (65,707)16-27 L. A. at L. A. (54,385)21-21 Cin. at Columbus (73,421). 24-6 Atl. at Knoxville (40,831)20-17 Det. at Cleve. (64,088)13-16 N. Y. G. at Akron (30,751). 10-21
S. F. at S. F. (58,364)13-20 Det at App Arbor (58,422) 7-34	L. A. at L. A. (54,385)21-21 Cin. at Columbus (73,421).24-6
Minn. at Cleve. (70,583)17-20	Atl. at Knoxville (40.831)20-17
L. A. at L. A. (64,803) 3-13 S. F. at S. F. (58,364) 13-20 Det. at Ann Arbor (58,422) 7-34 Minn. at Cleve. (70,583) 17-20 Cin. at Columbus (84,816).21-27 N. Y. G. at N. Y. (60,152).21-28	N. Y. G. at Akron (30,751).10-21
	- and the second

ALL-TIME BROWNS' SCORING (NFL)

	TD	PAT	FG	TOT.		TD	PAT	FG	TOT.
Groza	1	641	234	1,349	O'Connell	3			18
J. Brown	126			756	Paul	3			18
Celly	90 70			540 420	Ratterman W. Johnson	3			*14
Cockroft	70	211	101	514	Noll	2			*14
									5.5
Renfro Warfield	55 45			330 270	Barney K. Brown	2			12
Mitchell	38			228	Costello	2			12
. Green	35			210	Crespino	2			12
Graham	34			204	B. Glass	2			12
				144	Grigg		9	1	12
Lavelli	33			198 192	Hutchinson	2			12
W. Jones J. Scott	32			144	H. Jones	2			12
Brewster	19			114	Michaels	2			12
(. Carpenter	17			102	C. Scott	2			12
2.0				20	Taseff	2			12
Pitts	16			96 90	Wiggin	2			12
Creitling Baker	15	44	12	80	Gain	1		1	9
Morin	13	44	12	78	Ford	1			*8
Bassett	11			66	Wren	1			*8
					Young	1			*8
. Modz'l'ki	11			66	Andrews	1			6
hipps	10			60 54	Beach	1			6
Speedie Plum	8	2		50	Bolden Briggs	1			6
Motley	8			48	Driggs				
					Caleb	1			6
rewer	7			42	Campbell Cole	1			6
lanulak	7			42	B. Davis	1			6
looker	7			42	Ferguson	1			6
lagade	7			42	200				
R. Johnson	7			42	Gault	1			6
					Gorgal	1			6
44	7			42	V. Green	1			6
. Morrison	6			36	Harraway Helluin	1			6
Carpenter	6			36	nelluin				0
L. Clarke	6			36	20 mm Carl				- 3
B. Reynolds	6			36	Howton	1			6
					James Kellermann	1			6
V	-	2		22	Kinard	i			6
Konz Baumgardner	5	3		33	Leigh	1			6
C. Glass	5			30					
ahr	5			30	Lindsey	1			6
McNeil	5			30	McDonald	1			6
					Minniear	1			6
	_				Nelsen	1			6
Pruitt Roberts	5			30	Oristaglio	1			6
Scales	5			30					
R. Smith	5			30	Richardson	1			6
Houston	4	1		25	Roman	1			6 6
					Shoals B. Smith	1			6
					Staroba	1			6
R. Morrison	4			24	Jidioba				
Nagler	4			24					,
Parrish	4			24	Stephens Sumner	1			6
Phelps Ryan	4			24	Ward	í			6
.,					Watkins S. Williams	1			6
Barnes	3			18	J. Williams				
ichtner	3			18	Wilson	1			6
Franklin	3			18	Kissell				*2
Gillom	3			18	Dieken				*2
Howard	3			18	C. Reynolds Snidow				*2
Includes sa	fatu				5,,,,,,,	944	911	349	7,640
incivaes sa	ery			12		744	711	347	7,040
				9:	1				

BROWNS' ALL-LEAGUE SELECTIONS

Marion Motley (UP, AP), Mac Speedie (UP), Bill Willis (UP) 1951

Frank Gatski (UP, AP), Otto Graham (UP, AP), Lou Groza (UP), Dub Jones (UP, AP), Dante Lavelli (UP)

1952 Len Ford (UP, AP), Frank Gatski (AP), Otto Graham (UP), Lou Groza (UP, AP), Mac Speedie (UP), Bill Willis (UP, AP)

1953 Len Ford (UP, AP), Frank Gatski (UP, AP), Ken Gorgal (UP), Otto Graham (UP, AP), Lou Groza (UP, AP), Dante Lavelli (UP), Tommy Thompson (UP), Bill Willis (AP)

1954

Len Ford (UP, AP), Otto Graham (UP, AP), Lou Groza (UP, AP) 1955

Don Colo (UP), Len Ford (UP), Frank Gatski (UP, AP), Abe Gibron (UP), Otto Graham (UP, AP), Lou Groza (UP, AP), Don Paul (UP)

1956 None

1957 Jim Brown (UP, AP), Lou Groza (UP)

Jim Brown (UPI, AP) 1959

Jim Brown (UPI, AP), Jim Ray Smith (UPI, AP)

1960 Jim Brown (UPI, AP), Jim Rav Smith (UPI, AP)

1961 Jim Brown (UPI, AP, NEA), Jim Ray Smith (UPI, AP, NEA) 1962

Jim Ray Smith (NEA)

1963

Jim Brown (UPI, AP, NEA), Dick Schafrath (AP).

1964

Jim Brown (UPI, AP, NEA), Jim Houston (NEA), Dick Schafrath (AP, UPI), Paul Warfield (NEA)

1965 Jim Brown (UPI, AP, NEA), Gary Collins (UPI), Jim Houston (UPI), Dick Schafrath (UPI, AP)

1966

Gene Hickerson (NEA), Leroy Kelly (UPI, AP, NEA) 1967

Gene Hickerson (AP, NEA, UPI), Leroy Kelly (AP, NEA, UPI) 1968

Gene Hickerson (AP, NEA, UPI), Leroy Kelly (AP, NEA, UPI), Paul Warfield (NEA, UPI)

1969

Gary Collins (AP, UPI), Gene Hickerson (AP, UPI), Leroy Kelly (NEA), Paul Warfield (NEA) 1970

Gene Hickerson (UPI-PFWA)

1971 1972

Leroy Kelly (NEA)

Don Cockroft (NEA) 1973

Clarence Scott (UPI)

PRO BOWL BROWNS

1951

Tony Adamle, Otto Graham, Lou Groza, Weldon Humble, Marion Motley, Mac Speedie, Bill Willis.

1952

Tony Adamle, Ken Carpenter, Len Ford, Otto Graham, Lou Groza, Dub Jones, Dante Lavelli, Bill Willis.

1953

Len Ford, Abe Gibron, Horace Gillom, Otto Graham, Lou Groza, Bill Willis.

1954

Len Ford, Abe Gibron, Otto Graham, Lou Groza, Harry Jagade, Tommy James, Dante Lavelli, Ray Renfro.

1955

Don Colo, Len Ford, Frank Gatski, Abe Gibron, Otto Graham, Lou Groza, Dante Lavelli.

1956

Darrell Brewster, Don Colo, Abe Gibron, Lou Groza, Ken Konz, Fred Morrison.

1957

Darrell Brewster, Mike McCormack, Walter Michaels, Don Paul.

1958

Jim Brown, Bob Gain, Lou Groza, Mike McCormack, Walter Michaels, Don Paul, Ray Renfro.

1959

Jim Brown, Don Colo, Bob Gain, Lou Groza, Walter Michaels, Don Paul, Jim Ray Smith.

1960

Jim Brown, Bob Gain, Lou Groza, Art Hunter, Walter Michaels, Jim Ray Smith.

1961

Jim Brown, Mike McCormack, Bobby Mitchell, Bernie Parrish, Milt Plum, Ray Renfro, Jim Ray Smith.

1962

Jim Brown, Bob Gain, Mike McCormack, John Morrow, Milt Plum, Jim Ray Smith.

1963

Jim Brown, Galen Fiss, Bob Gain, Bill Glass, Mike McCormack, Jim Ray Smith.

1964

Jim Brown, Galen Fiss, Bill Glass, John Morrow, Bernie Parrish, Dick Schafrath.

1965

Jim Brown, Bill Glass, Jim Houston, Dick Modzelewski, Frank Ryan, Dick Schafrath, Paul Warfield.

1966

Jim Brown, Gary Collins, Gene Hickerson, Jim Houston, Frank Ryan, Dick Schafrath, Paul Wiggin, John Wooten.

1967

Johnny Brewer, Gary Collins, Ernie Green, Leroy Kelly, Gene Hickerson, Frank Rvan, Dick Schafrath, John Wooten.

1968

Bill Glass, Ernie Green, Gene Hickerson, Walter Johnson, Leroy Kelly, Dick Schafrath, Paul Wiggin.

1969

Erich Barnes, Gene Hickerson, Walter Johnson, Ernie Kellermann, Leroy Kelly, Milt Morin, Dick Schafrath, Paul Warfield.

1970

Jack Gregory, Gene Hickerson, Fred Hoaglin, Jim Houston. Walter Johnson, Leroy Kelly. Bill Nelsen, Paul Warfield.

1971

Gene Hickerson, Jim Houston, Leroy Kelly.

1972

Leroy Kelly, Milt Morin. 1973

None.

1974

Greg Pruitt, Clarence Scott, Jerry Sherk.

BROWNS' BIGGEST DAYS

RUSHING

237—Jim Brown vs. Los Angeles, Nov. 24, 1957 (31 carries). 237—Jim Brown vs. Philadelphia, Nov. 19, 1961 (34 carries). 232—Bobby Mitchell vs. Washington, Nov. 15, 1959 (14 carries). 232—Jim Brown vs. Dallas, Sept. 23, 1963 (20 carries). 223—Jim Brown vs. Philadelphia, Nov. 3, 1963 (28 carries). 188—Marion Motley vs. Pittsburgh, Oct. 29, 1950 (11 carries). 188—Jim Brown vs. Dallas, Oct. 18, 1964 (26 carries).

PASSING

401—Otto Graham vs. Pittsburgh, Oct. 4, 1952 (21 of 49). 369—Otto Graham vs. Chi. Cards, Oct. 15, 1950 (22 of 35). 367—Frank Ryan vs. St. Louis, Dec. 17, 1966 (17 of 30). 346—Otto Graham vs. Philadelphia, Sept. 16, 1950 (21 of 38). 339—Jim Ninowski vs. St. Louis, Oct. 21, 1962 (19 of 29). 334—Frank Ryan vs. Washington, Sept. 15, 1963 (21 of 31).

RECEIVING

182—Pete Brewster vs. New York, Dec. 6, 1953 (7 catches). 166—Ray Renfro vs. New York, Nov. 26, 1961 (7 catches). 161—Dub Jones vs. Washington, Dec. 10, 1950 (10 catches). 161—Mac Speedie vs. New York, Oct. 12, 1952 (8 catches). 161—Ray Renfro vs. Pittsburgh, Nov. 22, 1959 (5 catches). 161—Paul Warfield vs. St. Louis, Dec. 17, 1966 (6 catches).

BROWNS' LONGEST PLAYS

LONG RUNS FROM SCRIMMAGE

90—Bobby Mitchell vs. Washington, Nov. 15, 1959 (TD). 80—Jim Brown vs. Washington, Sept. 15, 1963 (TD). 73—Ernie Green vs. Detroit, Dec. 8, 1963. 71—Jim Brown vs. Dallas, Oct. 18, 1964 (TD). 71—Jim Brown vs. Dallas, Sept. 23, 1963 (TD). 71—Jim Brown vs. Philadelphia, Nov. 23, 1960 (TD).

LONG FORWARD PASSES

87—Bill Nelsen to Milt Morin vs. Philadelphia, Nov. 24, 1969.
86—Milt Plum to Leon Clarke vs. Philadelphia, Oct. 23, 1960 (TD).
83—Frank Ryan to Jim Brown vs. Washington, Sept. 15, 1963 (TD).
82—Bill Nelsen to Paul Warfield vs. St. Louis,

Dec. 14, 1969 (TD).

81—Otto Graham to Dub Jones vs. San Francisco, Sept. 30, 1951 (TD). 80—Frank Ryan to Walter Roberts vs. Washington, Sept. 19, 1965 (TD).

Mike Phipps to Frank Pitts vs. N. Y. Jets, Dec. 17, 1972 (TD).

LONG PUNT RETURNS

78—Bobby Mitchell vs. New York, Dec. 6, 1959 (TD).
74—Leroy Kelly vs. Denver, Oct. 24, 1972.
68—Leroy Kelly vs. New York, Oct. 25, 1964 (TD).
68—Bobby Mitchell vs. Philadelphia, Nov. 23, 1958 (TD).
67—Leroy Kelly vs. Dallas, Nov. 21, 1965 (TD).
65—Ken Konz vs. Washington, Nov. 25, 1956 (TD).

LONG PUNTS

80—Horace Gillom vs. New York, Nov. 25, 1954. 75—Horace Gillom vs. Pittsburgh, Oct. 29, 1950. 73—Gary Collins vs. Pittsburgh, Oct. 5, 1963. 73—Horace Gillom vs. Washington, Oct. 26, 1952. 71—Don Cockroft vs. Kansas City, Dec. 2, 1973. 71—Don Cockroft vs. Houston, Nov. 22, 1970. 71—Gary Collins vs. Philadelphia, Oct. 2, 1965.

BROWNS' LONGEST PLAYS

LONG KICKOFF RETURNS

104—Carl Ward vs. Washington, Nov. 5, 1968 (TD).
102—Leroy Bolden vs. Chi. Cardinals, Oct. 26, 1958 (TD).
98—Bobby Mitchell vs. Philadelphia, Nov. 23, 1958 (TD).
94—Homer Jones vs. New York Jets, Sept. 21, 1970 (TD).
91—Bobby Mitchell vs. Philadelphia, Nov. 19, 1961 (TD).
90—Bobby Mitchell vs. Dallas, Oct. 16, 1960 (TD).

LONG INTERCEPTION RETURNS

92—Bernie Parrish vs. Chicago, Dec. 11, 1960 (TD). 88—Walt Sumner vs. Dallas, Dec. 28, 1969 (TD) (Playoff). 88—Ross Fichtner (lateral from Erich Barnes) vs. Dallas, Oct. 1, 1967. 79—Jim Houston vs. New York, Dec. 3, 1967 (TD). 70—Johnny Brewer vs. Washington, Nov. 26, 1967 (TD). 68—Mike Howell vs. Washington, Dec. 19, 1971.

LONG FUMBLE RETURNS

89—Don Paul vs. Pittsburgh, Nov. 10, 1957 (TD).
54—Lennie Ford vs. Philadelphia, Nov. 13, 1955.
44—Junior Wren vs. Chi. Cardinals, Oct. 4, 1959 (TD).
42—Jerry Helluin vs. Philadelphia, Oct. 10, 1953 (TD).
39—Chuck Noll vs. Green Bay, Nov. 4, 1956 (TD).
37—Tom James vs. Chi. Cardinals, Nov. 29, 1953 (TD).

LONG FIELD GOALS

57—Don Cockroft vs. Denver, Oct. 29, 1972. 52—Lou Groza vs. New York, Oct. 12, 1952. 52—Lou Groza vs. Los Angeles, Dec. 23, 1951. 51—Lou Groza vs. Chi. Cardinals, Dec. 16, 1956. 50—Lou Groza vh. Pittsburgh, Nov. 22, 1953. 50—Don Cockroft vs. St. Louis, Dec. 14, 1968.

THE LAST TIME

PUNT RETURNED FOR TD

By Browns—Ben Davis (52 yds.) vs. Pittsburgh, Nov. 5, 1967. By Opponent—Bert Zagers, Washington (58 yds.), Nov. 3, 1957.

KICKOFF RETURNED FOR TD

By Browns-Homer Jones (94 yds.) vs. New York Jets, Sept. 21, 1970.

By Opponent-Travis Williams, Green Bay (85 yds.) and 87 yds.), Nov. 12, 1967.

INTERCEPTED PASS RETURNED FOR TO

By Browns-Clarence Scott (45 yds.) vs. Baltimore, Sept. 16, 1973.

By Opponent-Don Hansen, Atlanta (40 yds.), Oct. 31, 1971. FUMBLE RETURNED FOR TD

By Browns—Van Green (21 yds.) vs. Cincinnati, Dec. 9, 1973. By Opponent—Chuck Detwiler, San Diego (20 yds.), Nov. 1, 1970.

PUNT BLOCKED

By Browns-Doug Dieken vs. Atlanta, Oct. 31, 1971. By Opponent-Ted Hendricks, Baltimore, Sept. 16, 1973.

SHUTOUT SCORED

By Browns—Cleveland 20, Houston 0, Nov. 5, 1972. By Opponent—Pittsburgh 30, Cleveland 0, Dec. 3, 1972.

PAT UNSUCCESSFUL

By Browns—Don Cockroft vs. New York Jets, Dec. 24, 1972. By Opponent—Bruce Gossett, San Francisco, Sept. 27, 1970.

BROWNS' HONOR ROLL OF COLLEGES

Abilene Christian 1, Adams State 1, Alabama 1, Arizona 2, Arizona State 3, Arkansas 2, Auburn 2, Baldwin-Wallace 1, Baylor 2, Boston College 2, Bowling Green 1, Brown 1, California Poly 1, California State (L.A.) 2, Canisius 1, Case Tech 1, Central Michigan 1, College of Pacific 3, Colorado 4, Dayton 3, Defiance 1, Delta State 1, Detroit 1, Duke 3, Duquesne 1, Edinboro State 1.

Findlay 1, Florida 2, Florida A. & M. 2, Florida State 2, Ft. Valley State 1, Georgia 2, Georgia Tech 2, Grambling 5, Heidelberg 1, Henderson, Ark. 1, Hofstra 1, Houston 3, Idaho 1, Illinois 6, Indiana 8, Iowa 1, Iowa State 2, Iowa State Teachers 1, Jackson State 1, John Carroll 2, Kansas 2, Kansas State 2, Kent 1, Kentucky 7, Langston 1, Louisiana State 3, Louisville 2.

Marquette 3, Marshall 2, Maryland 6, Massachusetts 2, Miami (O.) 4, Michigan 9, Michigan State 6, Mississippi 6, Missouri 4, Morgan State 2, Nebraska 3, Nevada 3, New Mexico 1, Niagara 1, North Dakota 1, North Texas State 1, Northwestern 5, Notre Dame 15, Ohio State 26, Ohio U. 2, Oklahoma 5, Oklahoma State 3, Oregon 1, Oregon State 2.

Pennsylvania 1, Penn State 1, Pittsburgh 4, Presbyterian 1, Princeton 1, Purdue 15, Rice 3, St. Vincent 1, Sam Houston State 1, San Diego State 2, San Francisco State 1, San Jose State 2, Santa Clara 1, Shaw University 1, Southeastern Louisiana 1, Southern California 3, Southern Methodist 2, Southern Mississippi 2, Southern University 4, Southwest Texas State 2, Southwestern 1, Stanford 2, Superior Teachers 1, Syracuse 2.

Tennessee 5, Tennessee (Martin) 1, Tennessee State 3, Texas 4, Texas Christian 2, Texas (El Paso) 1, Texas Southern 1, Toledo 3, Trinity University 1, Tulane 4, Tulsa 4, U.C.L.A. 2, Utah 1, Villanova 1, Virginia 3, Wake Forest 1, Washington 2, Washington U. 1, Washington & Lee 1, Washington State 3, Waynesburg 2, West Virginia 1, West Chester State 1, Western Kentucky 1, Western Reserve 1, William & Mary 1, Wittenberg 1, No College 6.

BROWNS' FUTURE OPPONENTS

1975

AFC: Cincinnati 2, Houston 2, Pittsburgh 2, Baltimore, Denver, Kansas City, Oakland. NFC: Detroit, Minnesota, New Orleans, Washington.

1976

AFC: Cincinnati 2, Houston 2, Pittsburgh 2, Miami, New York Jets, Denver, Kansas City, San Diego. NFC: Atlanta, Green Bay, Philadelphia.

1977

AFC: Cincinnati 2, Houston 2, Pittsburgh 2, Buffalo, Kansas City, New England, Oakland, San Diego. NFC: Chicago, Los Angeles, New York Giants.

1978

AFC: Cincinnati 2, Houston 2, Pittsburgh 2, Baltimore, New York Jets, Denver, Oakland, San Diego. NFC: Dallas, Minnesota, St. Louis.

CLEVELAND BROWNS' ALL-TIME INDIVIDUAL & TEAM RECORDS

NOTE: The following individual records relate to service with the Cleveland Browns only. They include National Football League statistics only.

INDIVIDUAL RECORDS SERVICE

MOST SEASONS

Lou Groza 1950-59, 61-67 Gene Hickerson 1958-60, 62-73 15

MOST CONSECUTIVE SEASONS Dick Schafrath 1958 Ray Renfro 1952-63

Gene Hickerson 1962-73

MOST GAMES

216 Lou Groza 1950-59, 61-67 202 Gene Hickerson 1958-60, 62-73

MOST CONSECUTIVE GAMES Gene Hickerson 1962-73 Paul Wiggin 1957-67 165 146

SCORING

MOST SEASONS LEADING NFL

Lou Groza 1957 Jim Brown 1958 Leroy Kelly 1968

MOST POINTS, LIFETIME 1,349 Lou Groza 1950-59, 61-67 756 Jim Brown 1957-65

MOST POINTS, SEASON 126 Jim Brown 1965 120 Leroy Kelly 1968

MOST POINTS GAME

36 Dub Jones vs Chi. Bears, Nov. 25 30 Jim Brown vs Balt., Nov. 1, 1959

MOST CONSECUTIVE GAMES SCORING Lou Groza 1950(9)-1959(2) Lou Groza 1963(7)-1966(7)

TOUCHDOWNS

MOST SEASONS LEADING NFL

Jim Brown 1958-59, 63 Leroy Kelly 1966, 68

MOST TOUCHDOWNS, LIFETIME 126 Jim Brown 1957-65 90 Leroy Kelly 1964-73

MOST TOUCHDOWNS, SEASON
21 Jim Brown 1965
20 Leroy Kelly 1968

MOST TOUCHDOWNS, GAME
6 Dub Jones vs Chi. Bears, Nov. 25
5 Jim Brown vs. Balt., Nov. 1, 1959

MOST CONSECUTIVE GAMES SCORING TOUCHDOWNS Jim Brown 1965

Leroy Kelly 1968

POINTS AFTER TOUCHDOWN

MOST SEASONS LEADING NFL, ATTEMPTS 1 Lou Groza 1955

Don Cockroft 1969* MOST PATS ATTEMPTED, LIFETIME 658 Lou Groza 1950-59, 61-67 215 Don Cockroft 1968-73*

MOST PATS ATTEMPTED. SEASON Lou Groza 1966 Lou Groza 1964

MOST PATS ATTEMPTED, GAME

8 Lou Groza vs N.Y., Dec. 6, 1953
7 Lou Groza vs Chi. Cards, Dec. 2, vs Phil., Oct. 19, 1952 1951 vs Wash., Nov. 30, 1952 vs N.Y., Dec. 12, 1964; Dec. 4, 1966 vs Atl., Oct. 30, 1966 Sam Baker vs Dall., Oct. 16, 1960 vs N.Y., Dec. 18, 1960

MOST SEASONS LEADING NFL, MADE

Lou Groza 1951, Sam Baker 1960 Don Cockroft 1969*

MOST PATS MADE, LIFETIME 641 Lou Groza 1950-59, 61 211 Don Cockroft 1968-73*

MOST PATS MADE, SEASON Lou Groza 1966 Lou Groza 1964

49

MOST PATS MADE, GAME

MADE, GAME Lou Groza vs N.Y., Dec. 6, 1953 Lou Groza vs Chi. Cards, Dec. 2, 1951 vs Phil., Oct. 19, 1952 vs N.Y., Dec. 12, 1964; Dec. 4, 1966 vs Atl., Oct. 30, 1966 8

MOST CONSECUTIVE PATS MADE 138 Lou Groza 1963-66 109 Lou Groza 1950-53

FIELD GOALS

MOST SEASONS LEADING NFL, ATTEMPTS 4 Lou Groza 1950-53

MOST FIELD GOALS ATTEMPTED, I 405 Lou Groza 1950-59, 61-67 155 Don Cockroft 1968-73* LIFETIME

MOST FIELD GOALS ATTEMPTED, SEASON 33 Lou Groza 1952, 64 31 Lou Groza 1962 Don Cockroft 1973

MOST FIELD GOALS ATTEMPTED, GAME
6 Lou Groza vs N.Y., Oct. 12, 1952
vs Wash., Sept. 23, 1962
5 Lou Groza vs Wash., Oct. 26, 1952; Sept. 15, 1963
vs Chi. Bears, Nov. 14, 1954 5 Lou Groza vs Wash., Oct. 26, 1992 vs Chi. Bears, Nov. 14 vs N.Y., Nov. 28, 1954 vs Phil., Nov. 3, 1963

vs Phil., Nov. 3, 1963 vs St. L., Dec. 6, 1964 vs Dall., Oct. 17, 1965 Don Cockroft vs S. F., Nov. 3, 1968 vs Pitt., Nov. 19, 1972 vs N.Y.G., Sept. 30, 1973 vs Mia., Oct. 15, 1973 vs Hou., Nov. 11, 1973

MOST SEASONS LEADING NFL, MADE 5 Lou Groza 1950, 52-54, 57 1 Sam Baker 1960

MOST FIELD GOALS MADE, LIFETIME 234 Lou Groza 1950-59, 61-67 101 Don Cockroft 1968-73*

MOST FIELD GOALS MADE, SEASON 23 Lou Groza 1953 22 Lou Groza 1964 Don Cockroft 1972, 73

Don Cockroft 1972, 75

MOST FIELD GOALS MADE, GAME

4 Lou Groza vs Wash., Oct. 26, 1952
 vs St. L., Sept. 20, 1964; Dec. 6, 1964

Don Cockroft vs S. F., Nov.3, 1968
 vs Pitt., Nov. 19, 1972
 vs N.Y.G., Sept. 30, 1973

MOST CONSECUTIVE GAMES, FIELD GOALS MADE 14 Lou Groza 1950(10)-1951(4)

LONGEST FIELD GOAL (YARDS)
57 Don Cockroft vs Den., Oct. 29, 1972
52 Lou Groza vs N.Y., Oct. 12, 1952

MISCELLANEOUS SCORING

SAFETIES, LIFETIME

LIFETIME
John Kissell vs Pitt., Oct. 7, 1950
George Young vs Pitt., Nov. 16, 1952
Len Ford vs Chi. Bears, Nov. 14, 1954
Charles Noll vs Chi. Cards, Oct. 30, 1955 Charles Noll vs Chi. Gards, Oct. 30, 1955 Junior Wren vs N.Y., Oct. 14, 1956 Ron Snidow vs Pitt., Oct. 3, 1970 Walter Johnson vs Cin., Oct. 11, 1970 Chuck Reynolds vs Dal., Dec. 12, 197 Doug Dieken vs Cin., Oct. 17, 1971 1970

BLOCKED PUNT RECOVERY (TD)
Horace Gillom vs Pitt., Oct. 21, 1951 (38 yards)
Ray Renfro vs Pitt., Nov. 8, 1953 (79 yards)
Sid Williams vs Phil., Nov. 29, 1964 (end zone recovery)

BLOCKED FIELD GOAL RECOVERY (TD)
Clarence Scott vs G.B., Sept. 17, 1972 (55 yards)

RUSHING

MOST SEASONS LEADING NFL, ATTEMPTS
6 Jim Brown 1958-59, 61, 63-65
2 Leroy Kelly 1067-69

Leroy Kelly 1967-68

MOST ATTEMPTS, LIFETIME 2,359 Jim Brown 1957-65

1,727 Leroy Kelly 1964-73

MOST ATTEMPTS, SEASON 305 Jim Brown 1961 305 291 Jim Brown 1963

MOST ATTEMPTS, GAME
37 Jim Brown vs Chi. Cards, Oct. 4, 1959
34 Jim Brown vs Chi. Cards, Oct. 12, 1958
vs Phil., Nov. 19, 1961

MOST SEASONS LEADING NFL, YARDAGE 8 Jim Brown 1957-61, 63-65 Leroy Kelly 1967-68

MOST YARDS GAINED, LIFETIME 12,312 Jim Brown 1957-65 7,274 Leroy Kelly 1964-73

MOST YARDS GAINED, SEASON 1,863 Jim Brown 1963 1,544 Jim Brown 1965

MOST YARDS GAINED, GAME
237 Jim Brown vs L.A., Nov. 24, 1957
vs Phil., Nov. 19, 1961
232 Bob Mitchell vs Wash., Nov. 15, 1959
Jim Brown vs Dall., Sept. 22, 1963

LONGEST (YARDS)
90 Bob Mitchell vs Wash., Nov. 15, 1959 (td)
80 Jim Brown vs Wash., Sept. 15, 1963 (td)

AVERAGE GAIN

MOST SEASONS LEADING NFL Bob Mitchell 1959, 61 Jim Brown 1963, 64 Leroy Kelly 1966, 67 Marion Motley 1950

HIGHEST AVG. GAIN, LIFETIME (450 ATTS) 5.22 Jim Brown 1957-65 (2,359-12,312) 4.21 Leroy Kelly 1964-73 (1.727-7,274)

HIGHEST AVG. GAIN, SEASON (100 ATTS) 6.40 Jim Brown 1963 (291-1,863) 5.94 Jim Brown 1958 (257-1,527)

HIGHEST AVG. GAIN, GAME (10 ATTS) 17.09 Marion Motley vs Pitt., Oct. 29, 1950 (11-188) 16.57 Bob Mitchell vs Wash., Nov. 15, 1959 (14-232)

TOUCHDOWNS RUSHING

MOST SEASONS LEADING NFL 5 Jim Brown 1957-59, 63, 65 Leroy Kelly 1966-68

MOST TOUCHDOWNS RUSHING, LIFETIME 106 Jim Brown 1957-65 74 Leroy Kelly 1964-73

MOST TOUCHDOWNS RUSHING, SEASON 17 Jim Brown 1958, 65 16 Leroy Kelly 1968

MOST TOUCHDOWNS RUSHING, GAME
5 Jim Brown vs Balt., Nov. 1, 1959
4 Dub Jones vs Chi. Bears, Nov. 25, 1951
Jim Brown vs L.A., Nov. 24, 1957
vs Chi. Cards, Oct. 26, 1958
vs Phil., Nov. 19, 1961
vs St. L., Nov. 18, 1962
Leroy Kelly vs N.Y., Dec. 1, 1968

MOST CONSECUTIVE GAMES, TOUCHDOWNS RUSHING 9 Leroy Kelly 1968 7 Jim Brown 1957(1)-1958(6); 1962(2)-1963(5)

PASSING

MOST SEASONS LEADING NFL
2 Otto Graham 1953, 55
Milt Plum 1960-61
1 Tommy O'Connell 1957

PASSING ATTEMPTS

MOST SEASONS LEADING NFL 1 Otto Graham 1952

MOST ATTEMPTS, LIFETIME 1,755 Frank Ryan 1962-68 1,565 Otto Graham 1950-55

MOST ATTEMPTS, SEASON 382 Frank Ryan 1966 364 Otto Graham 1952

MOST ATTEMPTS, GAME

49 Otto Graham vs Pitt., Oct. 4, 1952
41 Frank Ryan vs St. L., Sept. 25, 1966

COMPLETIONS

MOST SEASONS LEADING NFL 1 Otto Graham 1952

MOST COMPLETIONS, LIFETIME 907 Frank Ryan 1962-68 872 Otto Graham 1950-55

MOST COMPLETIONS, SEASON 200 Frank Ryan 1966 190 Bill Nelsen 1969

MOST COMPLETIONS, GAME

23 Otto Graham vs Wash., Dec. 10, 1950
Milt Plum vs Pitt., Nov. 20, 1960
Bill Nelsen vs Dall., Dec. 12, 1970
22 Otto Graham vs Chi. Cards., Oct. 15, 1950
vs Pitt., Oct. 17, 1954

MOST CONSECUTIVE COMPLETIONS
11 George Ratterman vs Pitt., Oct. 6, 1956
Milt Plum vs Wash., Oct. 30, 1960

PASSING EFFICIENCY (Pct.)

MOST SEASONS LEADING NFL 3 Otto Graham 1953-55 Milt Plum 1959-61

PASSING EFFICIENCY, LIFETIME 57.9 Milt Plum 1957-61 (1,083-627) 55.7 Otto Graham 1950-55 (1,565-872)

PASSING EFFICIENCY, SEASON 64.7 Otto Graham 1953 (258-167) 60.4 Milt Plum 1960 (250-151)

PASSING EFFICIENCY, GAME (20 ATTS)
78.6 Otto Graham vs Pitt., Oct. 17, 1954 (28-22)
78.2 Otto Graham vs Phil., Oct. 9, 1955 (21-16)
Milt Plum vs Phil., Nov. 19, 1961 (21-16)

PASSING YARDAGE

MOST SEASONS LEADING NFL 2 Otto Graham 1952-53

MOST YARDS, LIFETIME 13,499 Otto Graham 1950-55 13,361 Frank Ryan 1962-68

MOST YARDS, SEASON 2,974 Frank Ryan 1966 2,816 Otto Graham 1952

MOST YARDS, GAME
401 Otto Graham vs Pitt., Oct. 4, 1952
369 Otto Graham vs Chi. Cards, Oct. 15, 1950

LONGEST (YARDS) 87 Bill Nelsen vs Phil., Nov. 24, 1968 (to M. Morin) 86 Milt Plum vs Phil., Oct. 23, 1960 (to L. Clarke-TD)

TOUCHDOWN PASSES

MOST SEASONS LEADING NFL 2 Frank Ryan 1964, 66 1 Otto Graham 1952

MOST TOUCHDOWNS, LIFETIME 134 Frank Ryan 1962-68 88 Otto Graham 1950-55

MOST TOUCHDOWNS, SEASON 29 Frank Ryan 1966 25 Frank Ryan 1963, 64 MOST TOUCHDOWNS, GAME

MOST TOUCHDOWNS, GAME

5 Frank Ryan vs N.Y., Dec. 12, 1964

Bill Nelsen vs Dall., Nov. 2, 1969

4 Otto Graham vs Wash., Dec. 10, 1950

vs Chi. Cards, Dec. 2, 1'

vs Phi., Oct. 19, 1952

Milt Plum vs Wash., Oct. 25, 1959

vs N.Y., Dec. 15, 1960

Frank Ryan vs Phil., Oct. 20, 1963

vs Atl., Oct. 30, 1966

vs St. L., Dec. 17, 1966

Bill Nelsen vs N. O., Nov. 10, 1968

vs Phil., Nov. 24, 1968

MOST CONSECUTIVE GAMES, TD PASSES

23 Frank Ryan 1965(1)-67(8)

18 Milt Plum 1959(1)-61(5)

PASSES HAD INTERCEPTED

MOST SEASONS LEADING NFL, 1 Tommy O'Connell 1957 FEWEST MOST SEASONS LEADING NFL, MOST Otto Graham 1952

FEWEST HAD INTERCEPTED, LIFETIME 39 Milt Plum 1957-61 MOST HAD INTERCEPTED, LIFE 94 Otto Graham 1950-55 LIFETIME

FEWEST HAD INTERCEPTED, SEAS 5 Milt Plum 1960 (250 atts) SEASON

5 Milt Plum 1960 (250 accs) 7 Frank Ryan 1962 (194 atts) MOST HAD INTERCEPTED, SEASON 24 Otto Graham 1952 (364 atts) 23 Bill Nelsen 1971 (325 atts)

FEWEST HAD INTERCEPTED, GAME (MOST ATTS) 0 Frank Ryan vs Pitt., Nov. 25, 1962(33) vs N. Y., Dec. 9, 1962 (33)

MOST HAD INTERCEPTED, GAME
5 Otto Graham vs Pitt., Oct. 17, 1954 (29)
Frank Ryan vs Pitt., Nov. 6, 1966 (37)

MOST CONSECUTIVE ATTEMPTS, NONE INTERCEPTED 208 Milt Plum 1959-60

PASS RECEPTIONS

MOST SEASONS LEADING NFL 1 Mac Speedie 1952

MOST RECEPTIONS, LIFETIME 331 Gary Collins 1962-7 281 Ray Renfro 1952-63 1962-71

MOST RECEPTIONS, SEASON 62 Mac Speedie 1952 56 Gary Collins 1966

RECEPTIONS, GAME
11 Mac Speedie vs Chi. Cards, Nov. 9, 1952
10 Dub Jones vs Wash., Dec. 10, 1950

MOST CONSECUTIVE GAMES, RECEPTIONS 29 Dante Lavelli 1952(6)-53(12)-54(11)

YARDAGE RECEIVING

MOST SEASONS LEADING NFL None

MOST YARDS, LIFETIME 5,508 Ray Renfro 1952-63 5,299 Gary Collins 1962-71

MOST YARDS, SEASON 1,067 Paul Warfield 1968 946 Gary Collins 1966

MOST YARDS, GAME 182 Darrell Brewster vs N. Y., Dec. 6, 1953(7) 166 Ray Renfro vs N. Y., Nov. 26, 1961(7)

LONGEST (YARDS) 87 Milt Morin vs Phil., Nov. 24, 1968 (B. Nelsen) 86 Leon Clarke vs Phil., Oct. 23, 1960 (M. Plum-TD)

AVERAGE GAIN

MOST SEASONS LEADING NFL Ray Renfro 1955, 57

HIGHEST AVG. GAIN, LIFETIME 20.2 Paul Warfield 1964-69 (215) 19.6 Ray Renfro 1952-63 (281)

HIGHEST AVG. GAIN, SEASON (20 MIN.) 29.0 Ray Renfro 1957 (21-589) 23.9 Ray Renfro 1958 (24-573)

HIGHEST AVG. GAIN, GAME (4 MIN.) 39.3 Fair Hooker vs S.F., Sept. 27, 1970 (4-157) 34.3 Dante Lavelli vs Chi. Cards, Oct. 4, 1953 (4-137)

TOUCHDOWNS RECEIVING

MOST SEASONS LEADING NFL 1 Paul Warfield 1968 (12)

MOST TOUCHDOWNS LIFETIME Gary Collins 1962-71 Ray Renfro 1952-63 70 50

TOUCHDOWNS, SEASON MOST

13 Gary Collins 1963 12 Gary Collins 1966 Paul Warfield 1968

MOST TOUCHDOWNS, GAME

3 Mac Speedie vs Chi. Bears, Nov. 25, 1951
Darrell Brewster vs N. Y., Dec. 6, 1953
Ray Renfro vs Pitt., Nov. 22, 1959

Gary Collins vs Phil., Oct. 20, 1963 MOST CONSECUTIVE GAMES. TD RECEPTIONS
7 Gary Collins 1963(2)-64(5)
6 Paul Warfield 1968

INTERCEPTIONS BY

MOST SEASONS LEADING NFL None

MOST INTERCEPTIONS, LIFETIME 40 Warren Lahr 1950-59

30 Ken Konz 1953-59

MOST INTERCEPTIONS,

RCEPTIONS, SEASON Tommy James 1950 Warren Lahr 1950 Bobby Franklin 1960 Jim Shofner 1960 Ross Fichtner 1966 Mike Howell 1966 Ben Davis 1968

MOST INTERCEPTIONS, GAME
3 Tommy James vs Chi. Cards, Nov. 15, 1950
vs Wash., Nov. 1, 1953
Bobby Franklin vs Chi. Bears, Dec. 11, 1960
Bernie Parrish vs Dall., Dec. 3, 1961
Ross Fichtner vs Dall., Oct. 23, 1966

2 By many

MOST CONSECUTIVE GAMES, INTERCEPTIONS
7 Ben Davis 1968

INTERCEPTION YARDAGE

MOST SEASONS LEADING NFL

Ben Davis 1968 1 Bernie Parrish

MOST YARDS, LIFETIME

581 Ross Fichtner 1960-67 Bernie Parrish 1959-66 557

MOST YARDS, SEASON 238 Bernie Parrish 1960

Don Paul 1956 190 MOST YARDS, GAME

115 Bernie Parrish vs Chi. Bears, Dec. 11, 1 98 Ross Fichtner vs Dall., Oct. 23, 1966 (3) 115 1960 (2)

LONGEST (YARDS)

92 Bernie Parrish vs Chi. Bears, Dec. 11, 1960 (TD)

88 Ross Fichtner vs N. O., Oct. 1, 1967

(lateral from Erich Barnes)

AVERAGE GAIN ON INTERCEPTIONS

MOST SEASONS LEADING NFL 1 Bernie Parrish 1960 Erich Barnes 1966

HIGHEST AVG. GAIN, LIFETIME 21.5 Ross Fichtner 1960-67 (27) 19.2 Bernie Parrish 1959-66 (29)

HIGHEST AVG. GAIN, SEASON (4 MIN.) 39.7 Bernie Parrish 1960 (6) 32.0 Erich Barnes 1966 (4)

HIGHEST AVG. GAIN, GAME (2 MIN.) 57.5 Bernie Parrish vs Chi. Bears, Dec. 41.5 Ken Konz vs N. Y., Nov. 2, 1958 (2) Dec. 11, 1960 (2)

TOUCHDOWNS ON INTERCEPTIONS

MOST SEASONS LEADING NFL

2 Warren Lahr 1950-51 1 Walt Michaels 1953 Ken Konz 1954 Bernie Parrish 1959 Bobby Franklin 1960

MOST TOUCHDOWNS, LIFETIME
5 Warren Lahr 1950(2), 51(2), 54
4 Ken Konz 1954(2), 55, 58

MOST TOUCHDOWNS, SEASON 2 Warren Lahr 1950, 51 Ken Konz 1954 Bobby Franklin 1960

Bobby Franklin 1960 Jim Houston 1967 MOST TOUCHDOWNS, GAME

2 Bobby Franklin vs Chi. Bears, Dec. 11, 1960 1 By 31 players

PUNTING

MOST SEASONS LEADING NFL 2 Horace Gillom 1951-52 1 Gary Collins 1965

PUNTS (Number)

MOST SEASONS LEADING NFL None

MOST PUNTS, LIFETIME
414 Don Cockroft 1968-73*
385 Horace Gillom 1950-1956

MOST PUNTS, SEASON 82 Don Cockroft 1973 81 Don Cockroft 1972

MOST PUNTS, GAME
12 Horace Gillom vs Phil., Dec. 3, 1950
11 Horace Gillom vs Chi. Cards, Oct. 4, 1953
Gary Collins vs L. A., Dec. 12, 1965

YARDAGE PUNTING

MOST SEASONS LEADING NFL 1 Horace Gillom 1951

MOST YARDS, LIFETIME 16,872 Horace Gillom 1950-1956 16,785 Don Cockroft 1968-73*

MOST YARDS, SEASON
3,498 Don Cockroft 1972
3,321 Horace Gillom 1951
Don Cockroft 1973

MOST YARDS, GAME
510 Horace Gillom vs Phil., Dec. 3, 1950
497 Gary Collins vs L. A., Dec. 12, 1965

LONGEST (YARDS)

80 Horace Gillom vs N. Y., Nov. 28, 1954
75 Horace Gillom vs Pitt., Oct. 29, 1950

AVERAGE YARDAGE PUNTING

MOST SEASONS LEADING NFL 2 Horace Gillom 1951-52 1 Gary Collins 1965

HIGHEST AVG., LIFETIME (100 MIN.) 43.8 Horace Gillom 1950-56 (385) 42.6 Sam Baker 1960-61 (108)

HIGHEST AVG., SEASON 46.7 Gary Collins 1965 (65) 45.7 Horace Gillom 1952 (61)

HIGHEST AVG., GAME (4 MIN.)
54.8 Horace Gillom vs N. Y., Nov. 28, 1954 (4)
54.3 Gary Collins vs Dall., Oct. 17, 1965 (6)

PUNT RETURNS

MOST SEASONS LEADING NFL 1 Chet Hanulak 1954

MOST PUNT RETURNS, LIFETIME
94 Leroy Kelly 1964-73
68 Ken Konz 1953-59

MOST PUNT RETURNS, SEASON 30 Leroy Kelly 1971 27 Chet Hanulak 1954

MOST PUNT RETURNS, GAME
7 Chet Hanulak vs Wash., Nov. 7, 1954
6 Bert Rechichar vs Phil., Oct. 19, 1952
vs Wash., Oct. 26, 1952
Ray Renfro vs N. Y., Oct. 25, 1953
Billy Reynolds vs N. Y., Nov. 28, 1954

YARDAGE RETURNING PUNTS

MOST SEASONS LEADING NFL None

MOST YARDS, LIFETIME 990 Leroy Kelly 1964-73 607 Bob Mitchell 1958-61

MOST YARDS, SEASON 292 Leroy Kelly 197 265 Leroy Kelly 1965 1971

DS, GAME Leroy Kelly vs Pitt., Nov. 28, 1965 (4) Ken Carpenter vs Wash., Nov. 30, 1952 (4) MOST YARDS, 109 Le 109

LONGEST (YARDS) Bob Mitchell vs N. Y., Dec. 6, 1959 (TD) Leroy Kelly vs Den., Oct. 24, 1971 74

AVERAGE YARDAGE RETURNING PUNTS

MOST SEASONS LEADING NFL 1 Ken Konz 1956 Leroy Kelly 1965 Ben Davis 1967

ST AVG. GAIN, LIFETIME (25 MIN.) 11.2 Bob Mitchell 1958-61 (54) 10.5 Leroy Kelly 1964-73 (94) HIGHEST AVG.

HIGHEST AVG. GAIN, SEASON (15 MIN.) 15.6 Leroy Kelly 1965 (17) 12.7 Ben Davis 1967 (18)

HIGHEST AVG. GAIN, GAME (3 MIN.)
27.7 Bob Mitchell vs Wash., Oct. 8, 1961 (
27.3 Leroy Kelly vs Pitt., Nov. 28, 1965 (4) 1961 (3)

TOUCHDOWNS RETURNING PUNTS

MOST SEASONS LEADING NFL Ken Konz 1956 Bob Mitchell 1958 Leroy Kelly 1965

MOST TOUCHDOWNS, LIFETIME
3 Bob Mitchell 1958-61
Leroy Kelly 1964-73
1 By 5 players 1958-61

MOST TOUCHDOWNS, SEASON
2 Leroy Kelly 1965
1 By 7 players

MOST TOUCHDOWNS, GAME UCHDOWNS, GAME

I Don Phelps vs Wash., Dec. 10, 1950
Ken Carpenter vs Wash., Nov. 30, 1952
Don Paul vs Chi. Cards, Oct. 30, 1955
Ken Konz vs Wash., Nov. 25, 1956
Bob Mitchell vs Phil., Nov. 23, 1958
vs Wash., Oct. 8, 1961
Leroy Kelly vs N. Y., Oct. 25, 1964
vs Dall., Nov. 21, 1965
vs Pitt., Nov. 28, 1965
Ben Davis vs Pitt., Nov. 5, 1967

KICKOFF RETURNS

MOST SEASONS LEADING NFL None

MOST KICKOFF RETURNS, LIFETIME Leroy Kelly 1964-73 Bob Mitchell 1958-61 Walter Roberts 1964-66

MOST KICKOFF RETURNS, SE 29 Homer Jones 1970 27 Ben Davis 1967 SEASON

MOST KICKOFF RETURNS, GAME

6 Ernie Green vs Pitt., Oct. 5, 1963

5 Walter Roberts vs N. Y., Dec. 4, 1966
Leroy Kelly vs Phil., Dec. 11, 1966
Homer Jones vs S.D., Nov. 1, 1970

YARDAGE RETURNING KICKOFFS

MOST SEASONS LEADING NFL 1 Bo Scott 1969

MOST YARDS, LIFETIME 1,781 Leroy Kelly 1964-73 1,608 Walter Roberts 1964-66

MOST YARDS, SEASON
739 Homer Jones 1970
722 Bo Scott 1969

MOST YARDS, GAME
142 Ernie Green vs Pitt., Oct. 5, 1963
136 Leroy Kelly vs Phil., Nov. 7, 1965

LONGEST (YARDS) 104 Carl Ward vs Wash., Nov. 26, 1967 (TD) 102 Leroy Bolden vs Chi. Cards, Oct. 26, 1958 (TD)

AVERAGE YARDAGE RETURNING KICKOFFS

MOST SEASONS LEADING NFL 1 Billy Reynolds 1954

HIGHEST AVG. GAIN, LIFETIME (25 MIN.) 28.9 Bo Scott 1969-73 (25) 25.9 Walter Roberts 1964-66 (62)

HIGHEST AVG. GAIN, SEASON (15 MIN.) 28.9 Bo Scott (1969-73 (25) 28.3 Greg Pruitt 1973 (16)

HIGHEST AVG. GAIN, GAME (3 MIN.) 37.0 Leroy Kelly vs St. L., Sept. 26, 1965 (3) 34.0 Leroy Kelly vs Phil., Nov. 7, 1965 (4) vs. N. Y., Dec. 4, 1966 (3)

TOUCHDOWNS RETURNING KICKOFFS

MOST SEASONS LEADING NFL 2 Bob Mitchell 1960, 61

MOST TOUCHDOWNS, LIFETIME
3 Bob Mitchell 1958-61
1 Leroy Bolden 1958-59
Carl Ward 1967-68
Homer Jones 1970

MOST TOUCHDOWNS, SEASON
1 4 players

MOST TOUCHDOWNS, GAME

1 Leroy Bolden vs Chi. Cards, Oct. 26, 1958
Bob Mitchell vs Phil., Nov. 23, 1958; Nov. 19, 1961
vs Dall., Oct. 16, 1960
Carl Ward vs Wash., Nov. 26, 1967
Homer Jones vs N. Y. Jets, Sept. 21, 1970

FUMBLES

MOST FUMBLES, LIFETIME 57 Jim Brown 1957-65 35 Otto Graham 1950-55

MOST FUMBLES, SEASON

10 Bill Nelsen 1971
9 Jim Brown 1960, 62
Milt Plum 1961

MOST FUMBLES, GAME

4 Otto Graham vs N. Y., Oct. 25, 195
Ken Brown vs K. C., Oct. 8, 1972

3 Vito Parilli vs Wash., Oct. 21, 1956
Milt Plum vs Dall., Dec. 3, 1961
Jim Brown vs Balt., Oct. 14, 1962

OWN RECOVERIES

MOST RECOVERED, LIFETIME 12 Otto Graham 1950-55 10 Ernie Green 1962-68

MOST RECOVERED, SEASON
5 Otto Graham 1953
Ernie Green 1965
Bill Nelsen 1971
3 Ken Carpenter 1950
Otto Graham 1955
Milt Plum 1961

MOST RECOVERED, GAME

4 Otto Graham vs N. Y., Oct. 25, 1953
2 Vito Parilli vs Wash., Oct. 21, 1956
Darrell Brewster vs N. Y., Nov. 2, 1958
Leroy Kelly vs N. Y., Oct. 29, 1967

Frank Ryan 1963

OPPONENTS' RECOVERIES

MOST RECOVERED, LIFETIME 19 Len Ford 1950-57

Paul Wiggin 1958-67 18

MOST RECOVERED, SEASON
5 Len Ford 1954
4 Tony Adamie 1950
Len Ford 1951
Tommy Thompson 1951
Bob Gain 1957
Galen Fiss 1958, 62
Walt Michaels 1959 Walt Michaels 1959 Vince Costello 1964

Paul Wiggin 1966, 67 Bob Matheson 1968

MOST RECOVERED, GAME

NERED, GAME
Cliff Lewis vs S. F., Sept. 30, 1951
Len Ford vs Chi. Cards, Dec. 2, 1951
vs Phil., Oct. 19, 1952; Sept. 26, 1954
Bob Gain vs Pitt., Oct. 5, 1957
vs Chi. Cards, Oct. 18, 1959
Walt Michaels vs Chi. Cards, Oct. 4, 1959
Bernie Parrish vs Pitt., Oct. 9, 1965
Johnny Brewer vs St. L., Sept. 25, 1966
Paul Wiggin vs Phil., Dec. 17, 1967
Bob Matheson vs Phil., Nov. 24, 1968
Chuck Reynolds vs Chi., Nov. 30, 1969
Rick Kingrea vs N. Y. J., Dec. 17, 1972
Ben Davis vs Cin., Oct. 7, 1973

YARDAGE RETURNING FUMBLES

MOST YARDS, LIFETIME 108 Junior Wren 1956-59 (5-opp.) 106 Don Paul 1954-58 (6-opp.)

YARDS, SEASON MOST

Don Paul 1957 (1-opp.) 29 64 Junior Wren 1958 (3-opp.)

MOST YARDS, GAME 89 Don Paul vs Pitt., Nov. 10, 1957 (1-opp.) 54 Len Ford vs Phil., Nov. 13, 1955 (1-opp.)

LONGEST (YARDS) 89 Don Pa

Don Paul vs Pitt., Nov. 10, 1957 (TD) Len Ford vs Phil., Nov. 13, 1955 54

TOUCHDOWNS ON FUMBLES

OWN FUMBLES RECOVERED

Otto Graham vs Chi. Cards, Dec. 2, 1951 Paul Warfield vs Pitt., Oct. 8, 1966 Ralph Smith vs N. O., Oct. 1, 1967

OPPONENTS' FUMBLES RECOVERED

COMBINED NET YARDS GAINED

(Includes Rushes, Pass Receptions, Runback of Interceptions, Punts, Kickoffs and Fumbles)

ATTEMPTS

MOST ATTEMPTS, LIFETIME 2,658 Jim Brown 1957-65 1,987 Leroy Kelly 1964-73

MOST ATTEMPTS, SEASON 354 Jim Brown 1961 323 Jim Brown 1965

MOST ATTEMPTS, GAME

Jim Brown vs Chi. Cards, Oct. 4, 1959 Jim Brown vs Phil., Nov. 19, 1961 38

COMBINED YARDAGE

MOST YARDS, LIFETIME 15,459 Jim Brown 1957-65 12,329 Leroy Kelly 1964-73 MOST YARDS, SEASON 2,131 2,014 Jim Brown 1963 Leroy Kelly 1966

MOST YARDS, GAME 313 Jim Brown vs Phil., Nov. 19, 1961 299 Leroy Kelly vs N. Y., Dec. 4, 1966

AVERAGE GAIN

HIGHEST AVG. GAIN, LIFETIME (500 ATTS.) 8.84 Bob Mitchell 1958-61 (669-5,916) 6.64 Ernie Green 1962-68 (860-5,714)

HIGHEST ST AVG. GAIN, SEASON (150 ATTS.) 9.25 Bob Mitchell 1961 (163-1,508) 9.02 Bob Mitchell 1960 (183-1,651)

HIGHEST AVG. GAIN, GAME (15 ATTS.) 14.95 Leroy Kelly vs N. Y., Dec. 4, 1966 (20-299) 14.82 Bob Mitchell vs Wash., Nov. 15, 1959 (17-252)

TEAM RECORDS, OFFENSE CHAMPIONSHIPS

SEASONS, LEAGUE CHAMPIONS 4 1950, 54-55, 64 1950, 54-55, 64

SEASONS, CONSECUTIVE, LEAGUE CHAMPION 2 1954-55

SEASONS, CONFERENCE LEADER 11 1950-55, 57, 64-65, 68-69

SEASONS, CONSECUTIVE, CONFERENCE LEADER 6 1950-55 1964-65, 68-69 2

SCORING

MOST POINTS, SEASON 415 1964

FEWEST POINTS, SEASON 1956 167

MOST POINTS, GAME 62 New York, Dec. 6, 1953

Washington, Nov. 7, 1954 FEWEST POINTS, GAME

O New York, Oct. 1, 1950
Denver, Oct. 24, 1971
Chicago, Oct. 15, 1972

MOST TOUCHDOWNS, SEASON 54 1966

FEWEST TOUCHDOWNS, SEASON 19 1956

MOST TOUCHDOWNS, GAME 8 New York, Dec. 6, 1953 Washington, Nov. 7, 1954

MOST POINTS AFTER TOUCHDOWN, SEASON 1966

FEWEST POINTS AFTER TOUCHDOWN, SEASON 18 1956

MOST POINTS AFTER TOUCHDOWN, GAME 8 New York, Dec. 6, 1953 Washington, Nov. 7, 1954

MOST FIELD GOALS ATTEMPTED, SEASON 33 1952, 64

FEWEST FIELD GOALS ATTEMPTED, SEASON 16 1959

MOST FIELD GOALS ATTEMPTED, GAME 6 New York, Oct. 12, 1952 Washington, Sept. 23, 1962

MOST FIELD GOALS MADE, SEASON 23 1953

FEWEST FIELD GOALS MADE, SEASON 5 1959

MOST FIELD GOALS MADE, GAME

4 Washington, Oct. 26, 1952
St. Louis, Sept. 20, 1964; Dec. 6, 1964
San Francisco, Nov. 3, 1968
Pittsburgh, Oct. 19, 1972
New York Giants, Sept. 30, 1973

MOST CONSECUTIVE GAMES, SCORING 274 Oct. 7, 1950 thru Oct. 17, 1971

MOST POINTS, EACH QUARTER

1st: 21 Dallas, Dec. 3, 1961
2nd: 24 Pittsburgh, Nov. 8, 1953
3rd: 24 New York, Dec. 6, 1953
4th: 28 New York, Oct. 25, 1964

FIRST DOWNS

MOST FIRST DOWNS, SEASON 278 1966

FEWEST FIRST DOWNS, SEASON 173 1956

MOST FIRST DOWNS, GAME 33 Washington, Nov. 7, 1954

MOST FIRST DOWNS, RUSHING, SEASON 135 1963

FEWEST FIRST DOWNS, RUSHING, SEASON 79 1953

MOST FIRST DOWNS, RUSHING, GAME 21 Philadelphia, Dec. 13, 1959

MOST FIRST DOWNS, PASSING, SEASON 142 1966

FEWEST FIRST DOWNS, PASSING, SEASON 63 1956

MOST FIRST DOWNS, PASSING, GAME 18 Philadelphia, Sept. 16, 1956

MOST FIRST DOWNS, PENALTY, SEASON 27 1965

FEWEST FIRST DOWNS, PENALTY, SEASON 4 1952

MOST FIRST DOWNS, PENALTY, GAME 5 Dallas, Nov. 21, 1965 Washington, Dec. 5, 1965

NET YARDS GAINED

(Rushing & Passing)

MOST NET YARDS GAINED, SEASON 5,071 1966

FEWEST NET YARDS GAINED, SEASON 3,020 1956

MOST NET YARDS GAINED, GAME 550 Chi. Bears, Nov. 25, 1951

RUSHING

MOST ATTEMPTS, SEASON 536 1955

FEWEST ATTEMPTS, SEASON 379 1953

MOST ATTEMPTS, GAME 60 San Francisco, Oct. 2, 1955

MOST YARDS GAINED, SEASON 2,639 1963

FEWEST YARDS GAINED, SEASON 1,558 1971

1,558 1971 MOST YARDS GAINED, GAME 338 Pittsburgh, Oct. 29, 1950

MOST TOUCHDOWNS, SEASON 24 1958

FEWEST TOUCHDOWNS, SEASON 8 1956

MOST TOUCHDOWNS, GAME 6 Los Angeles, Nov. 24, 1957

PASSING

MOST ATTEMPTS, SEASON 402 1966

FEWEST ATTEMPTS, SEASON

MOST ATTEMPTS, GAME
49 Pittsburgh, Oct. 4, 1952
MOST COMPLETIONS, SEASON

212 1966 FEWEST COMPLETIONS, SEASON 105 1956

MOST COMPLETIONS, GAME
23 Washington, Dec. 10, 1950
Chi. Cards, Oct. 24, 1954
Pittsburgh, Nov. 20, 1960
Dallas, Dec. 12, 1970

MOST NET YARDS GAINED, SEASON 2,905 1966

FEWEST NET YARDS GAINED, SEASON 1.175 1956 MOST NET YARDS GAINED, GAME 401 Pittsburgh, Oct. 4, 1952 GAME MOST TOUCHDOWNS, SEASON 33 1966

FEWEST TOUCHDOWNS, SEASON 1956

MOST TOUCHDOWNS, GAME
6 New York, Dec. 12, 19
Atlanta, Oct. 30, 1966 1965

MOST HAD INTERCEPTED, SEASON 1971

FEWEST HAD INTERCEPTED, SEASON 1960

MOST HAD INTERCEPTED, GAME
6 Pittsburgh, Oct. 17, 1954
St. Louis, Sept. 26, 1965

INTERCEPTIONS BY

MOST INTERCEPTIONS BY, SEASON 32 1968

FEWEST INTERCEPTIONS BY, SEASON 1973

MOST INTERCEPTIONS BY, GAME 7 Chi. Bears, Dec. 11, 1960

MOST YARDS GAINED, SEASON 624 1960

FEWEST YARDS GAINED, SEASON 1972

MOST YARDS GAINED, GAME 213 Chi. Bears, Dec. 11, 1960 MOST TOUCHDOWNS, SEASON

6 1960 FEWEST TOUCHDOWNS, SEAS 0 1952, 57, 61-62, 71 SEASON MOST TOUCHDOWNS, GAME
3 Chi. Bears, Dec. 11, 1960

PUNTING

MOST PUNTS, S 82 1973 SEASON

FEWEST PUNTS, SEASON 45 1962

MOST PUNTS, GAME 12 Philadelphia, Dec. 3, 1950

MOST YARDS, SEASON 3,498 1972

FEWEST YARDS, SEASON 1,856 1959

MOST YARDS, GAME 510 Philadelphia, Dec. 3, 1950

HIGHEST AVG., SEASON 45.7 1965 (Note: 1965 = 45.695 1952 = 45.689)

37.1 1959, 67 SEASON

HIGHEST AVG., GAME (4 MIN.) 54.8 New York, Nov. 28, 1954

PUNT RETURNS

MOST RETURNS, SEASON 61 1954

FEWEST RETURNS, SEASON 20 1962, 64

MOST RETURNS, GAME

8 Washington, Nov. 7, 1954
New York, Nov. 28, 1954
Philadelphia, Nov. 18, 1956

MOST YARDS, S 469 1950 SEASON

FEWEST YARDS, SEASON 96 1968

MOST YARDS, GAME 116 Washington, Nov. 30, 1952

HIGHEST AVG., SEASON 15.6 1950

LOWEST AVG., SEASON
4.0 1968

MOST TOUCHDOWNS, SEASON
2 1965

FEWEST TOUCHDOWNS, SEASON
0 1951, 53-54, 57, 60, 62-63, 66, 68-73

MOST TOUCHDOWNS, GAME
1 11 times

KICKOFF RETURNS

MOST RETURNS, SEASON
57 1964

FEWEST RETURNS, SEASON
27 1951

MOST RETURNS, GAME
9 Pittsburgh, Oct. 17, 1954

MOST YARDS, SEASON
1,396 1967

FEWEST YARDS, SEASON
496 1951

MOST YARDS, GAME
256 Philadelphia, Nov. 7, 1965

HIGHEST AVG., SEASON
25.4 1967

LOWEST AVG., SEASON
17.7 1952

MOST TOUCHDOWNS, SEASON
2 1958

FEWEST TOUCHDOWNS, SEASON
0 1950-57, 59, 62-66, 68-69, 71-73

MOST TOUCHDOWNS, GAME
1 See individuals' records

PENALTIES

MOST PENALTIES, SEASON
117 1951
FEWEST PENALTIES, SEASON
36 1959
MOST PENALTIES, GAME
21 Chi. Bears, Nov. 25, 1951
MOST YARDS, SEASON
1,017 1951
FEWEST YARDS, SEASON
329 1959
MOST YARDS, GAME
209 Chi. Bears, Nov. 25, 1951

MOST FUMBLES, SEASON

FUMBLES

34 1973

FEWEST FUMBLES, SEASON
8 1959

MOST FUMBLES, GAME
7 New York, Oct. 25, 1953
New Orleans, Dec. 12, 1971

MOST OWN RECOVERED, SEASON
17 1973

FEWEST OWN RECOVERED, SEASON
3 1959

MOST OWN RECOVERED, GAME
6 Chi. Cards, Oct. 15, 1950
New York, Oct. 25, 1953

MOST OPPONENTS' RECOVERED, SEASON
28 1951

FEWEST OPPONENTS' RECOVERED, SEASON
8 1956, 65

MOST OPPONENTS' RECOVERED, GAME
6 San Francisco, Nov. 12, 1950

MOST TOTAL RECOVERED, SEASON
38 1950 (14-24)

FEWEST TOTAL RECOVERED, SEASON
14 1956 (6-8)

MOST TOTAL RECOVERED, GAME
8 San Francisco, Nov. 12, 1950 (2-6)

TOUCHDOWNS—see individuals' records

TEAM RECORDS, DEFENSE SCORING

FEWEST POINTS ALLOWED, SEASON 144 1950

MOST POINTS ALLOWED, SEASON 325 1965

325 1965

FEWEST POINTS ALLOWED, GAME—(Browns' score in parenthesis)

0 Balt., Sept. 24, 1950 (31)

N. Y., Nov. 18, 1951 (10); Oct. 25, 1953 (57)

Pitt., Oct. 21 (17), Dec. 9 (28), 1951; Nov. 10, 1957 (24)

Wash., Oct. 14, 1951 (45)

Chi. Cards, Dec. 7, 1952 (10); Dec. 1, 1957 (31)

G. B., Sept. 27, 1953 (27)

Phil., Nov. 21, 1954 (6); Nov. 18, 1956 (16)

Chi. Bears, Dec. 11, 1960 (42)

Chi. Bears, Oct. 22, 1967 (24)

Miami, Oct. 25, 1970 (28)

Houston, Sept. 19, 1971 (31)

Houston, Nov. 5, 1972 (20)

MOST POINTS ALLOWED, GAME
55 Pittsburgh, Oct. 17, 1954
Green Bay, Nov. 12, 1967

FIRST DOWNS

FEWEST TOTAL FIRST DOWNS ALLOWED, SEASON 147 1954

MOST TOTAL FIRST DOWNS ALLOWED, SEASON 281 1967

FEWEST TOTAL FIRST DOWNS ALLOWED, GAME 4 Washington, Nov. 7, 1954

MOST TOTAL FIRST DOWNS ALLOWED, GAME 31 Philadelphia, Dec. 13, 1953

FEWEST FIRST DOWNS RUSHING ALLOWED, SEASON 56 1954

MOST FIRST DOWNS RUSHING ALLOWED, SEASON 130 1972

FEWEST FIRST DOWNS RUSHING ALLOWED, GAME 0 Chi. Cards, Dec. 7, 1952

MOST FIRST DOWNS RUSHING ALLOWED, GAME 20 Pittsburgh, Oct. 10, 1964 FEWEST FIRST DOWNS PASSING ALLOWED, SEASON

62 1956
MOST FIRST DOWNS PASSING ALLOWED, SEASON

MOST FIRST DOWNS PASSING ALLOWED, SEASON 153 1967

FEWEST FIRST DOWNS PASSING ALLOWED, GAME 1 New York, Oct. 1, 1950 Washington, Nov. 17, 1954 Chi. Cards, Dec. 16, 1956; Dec. 11, 1957

MOST FIRST DOWNS PASSING ALLOWED, GAME 20 Baltimore, Nov. 1, 1959

FEWEST FIRST DOWNS PENALTY ALLOWED, SEASON 10 1961

MOST FIRST DOWNS PENALTY ALLOWED, SEASON 32 1951

MOST FIRST DOWNS PENALTY ALLOWED, GAME 9 Chi. Bears, Nov. 25, 1951

NET YARDS GAINED

(Rushing & Passing)

FEWEST NET YARDS ALLOWED, SEASON 2.658 1954

MOST NET YARDS ALLOWED, SEASON 4,722 1964

FEWEST NET YARDS ALLOWED, GAM 64 Washington, Nov. 7, 1954

MOST NET YARDS ALLOWED, GAME 582 Philadelphia, Nov. 7, 1965

RUSHING

FEWEST ATTEMPTS ALLOWED, SEASON 351 1955

MOST ATTEMPTS ALLOWED, SEASON 513 1973

FEWEST ATTEMPTS ALLOWED, GAME 15 Houston, Sept. 19, 1971

MOST ATTEMPTS ALLOWED, GAME 64 Pittsburgh, Oct. 10, 1964

FEWEST NET YARDS ALLOWED, SEASON 1,050 1954

MOST NET YARDS ALLOWED, SEASON 2,227 1971

FEWEST NET YARDS ALLOWED, GAME 4 New York, Nov. 28, 1954

MOST NET YARDS ALLOWED, GAME 354 Pittsburgh, Oct. 10, 1964

FEWEST TOUCHDOWNS ALLOWED, SEASON

MOST TOUCHDOWNS ALLOWED, SEASON 18 1964, 67, 69

MOST TOUCHDOWNS ALLOWED, GAME 6 Green Bay, Oct. 15, 1961

PASSING

FEWEST ATTEMPTS ALLOWED, SEASON 226 1956

MOST ATTEMPTS ALLOWED, SEASON 454 1967

FEWEST ATTEMPTS ALLOWED, GAME 8 Chi. Cards, Dec. 16, 1956

MOST ATTEMPTS ALLOWED, GAME 50 Washington, Nov. 26, 1967

FEWEST COMPLETIONS ALLOWED, SEASON 105 1957

MOST COMPLETIONS ALLOWED, SEASON 250 1967

FEWEST COMPLETIONS ALLOWED, GAME
2 New York, Oct. 22, 1950
Chi. Cards, Dec. 16, 1956
Chi. Bears, Oct. 15, 1972

MOST COMPLETIONS ALLOWED, GAME 32 Washington, Nov. 26, 1967

FEWEST NET YARDS ALLOWED, SEASON 1,103 1956

MOST NET YARDS ALLOWED, SEASON 2,899 1967

FEWEST NET YARDS ALLOWED, GAME 3 Philadelphia, Nov. 18, 1956

MOST NET YARDS ALLOWED, GAME 401 New York, Dec. 16, 1959

FEWEST TOUCHDOWNS ALLOWED, SEASON 7 1956

MOST TOUCHDOWNS ALLOWED, SEASON

MOST TOUCHDOWNS ALLOWED, GAME 6 St. Louis, Sept. 26, 1965

NFL SEASON SCHEDULE

(Continued from Outside Back Cover)
(All Times Local)

MONDAY, NOV. 4		THURSDAY, NOV. 28 (12th W	leek)
Los Angeles at San Francisco	6:00	Denver at Detroit Washington at Dallas	12:30
SUNDAY, NOV. 10 (9th We	eek)		
	ek/	SUNDAY, DEC. 1	
Atlanta at Los Angeles	1:00		
Chicago vs. Green Bay	2.24	Baltimore at Buffalo	1:00
at Milwaukee	1:00	Green Bay at Philadelphia Houston at Pittsburgh	1:00
NEW ENGLAND		Houston at Pittsburgh	1:00
enver at Baltimore	1:00	Kansas City at St. Louis Los Angeles at Atlanta	1:00
Detroit at Oakland	1:00	New England at Oakland	1:00
Houston at Buffalo	1:00	New Orleans at Minnesota	1:00
Miami at New Orleans	1:00	New England at Oakland New Orleans at Minnesota New York Giants at Chicago	1:00
New York Jets at	5055	San Diego at New York Jets SAN FRANCISCO	1:00
New York Giants	1:00	SAN FRANCISCO	
Pittsburgh at Cincinnati San Diego at Kansas City	4:00	AT CLEVELAND	1.00
San Francisco at Dallas	1:00		
Washington at Philadelphia	1:00	MONDAY, DEC. 2	
		Cincinnati at Miami	9:00
MONDAY, NOV. 11		SATURDAY, DEC. 7 (13th W	eek)
Minnesota at St. Louis	8:00		/
	0.00		12:00
The Albert Control		CLEVELAND AT DALLAS	3:00
SUNDAY, NOV. 17 (10th W	eek)		
Baltimore at Atlanta	1:00	SUNDAY, DEC. 8	
	1:00	5 CC 1 . N. W. I. I.	
Cincinnati at Houston	1:00	Buffalo at New York Jets	1:00
Dallas at Washington	4:00	Chicago at San Diego Detroit at Cincinnati	1:00
Cincinnati at Houston Dallas at Washington Green Bay at Minnesota	1:00	Green Bay at San Francisco	1:00
	1:00	Houston at Denver	2:00
New York Giants at Detroit	1:00	Miami at Baltimore	2:00
New England	1:00	Oakland at Kansas City	3:00
Oakland at San Diego	1:00	Philadelphia at New York Giants	
PILISBURGH AT CIEVELAND	1:00	New York Giants	1:00
St. Louis at Philadelphia	1:00	Pittsburgh at New England St. Louis at New Orleans	1:00
San Francisco at Chicago	1:00	St. Louis at New Orleans	1:00
MONDAY, NOV. 18		MONDAY, DEC. 9	
The second secon		Washington at Los Angeles	4.00
Kansas City at Denver	7:00	Washington ut tos Angeles	0:00
SUNDAY, NOV. 24 (11th W	eek)	SATURDAY, DEC. 14 (14th V	Veek)
		Cincinnati at Pittsburgh	1:00
Atlanta at San Francisco BUFFALO AT CLEVELAND	1:00	Cincinnati at Pittsburgh Minnesota at Kansas City	2:45
	1:00	Dallas at Oakland	6:00
Dallas at Houston Denver at Oakland Kansas City at Cincinnati Miami at New York Jets Minnesta at Les Angeles	1:00		
Denver at Oakland	1:00	SUNDAY, DEC. 15	
Kansas City at Cincinnati	1:00	30HDA1, DEC. 13	
Miami at New York Jets	7 00	Buffalo at Los Angeles	1:00
Now England Los Angeles	1:00	Chicago at Washington	1:00
Philadelphia at Washington	2:00	CLEVELAND AT HOUSTON	1:00
Minnesota at Los Angeles New England at Baltimore Philadelphia at Washington St. Louis at New York Giants San Diago at Groon Bar	1:00	CLEVELAND AT HOUSTON Denver at San Diego Detroit at Philadelphia Green Bay at Atlanta	1:00
San Diego at Green Bay	1:00	Green Bay at Atlanta	1:00
		New England at Mismi	1:00
		New England at Miami New Orleans at	1.00
MONDAY, NOV. 25		San Francisco	1:00
		New York Giants at St. Louis	
Pittsburgh at New Orleans	0.00	New York Jets at Baltimore	2:00

Browns' Retired Uniform Numbers

14 Otto Graham

32 Jim Brown

45 Ernie Davis

46 Don Fleming

76 Lou Groza

NFL SEASON SCHEDULE

(All Times Local)

SUNDAY, SEPT. 15 (1st We	ek)	SUNDAY, OCT. 13 (5th We	ek)
Relaimans at Distahus-L	1.00	Buffalo at Baltimore	2:00
Baltimore at Pittsburgh	1:00	Chicago at Atlanta	1:00
Dallas at Atlanta	4:00	CINCINNATI AT CLEVELAND	1:00
CLEVELAND AT CINCINNATI	1:00	Dallas at St. Louis	1:00
Detroit at Chicago	1:00		1:00
Los Angeles at Denver	1:00	Los Angeles vs. Green Bay	.,
Miami at New England Minnesota at Green Bay New York Jets at Kansas City Philadelphia at St. Louis San Diago at Houston	1:00	at Milwaukee	3:00
Minnesora at Green Bay	1:00	at Milwaukee Miami at Washington	1:00
New York Jets at Kansas City	3:00	New England at	1:00
Philadelphia at St. Louis	1:00	New England at New York Jets	1.00
Juli Diego ul Housiuli	1.00	New Colones at Danues	1:00
San Francisco at New Orleans	1:00	New Orleans at Denver New York Giants at	2:00
Washington at New York Giants		new tork Glants at	
New York Giants	1:00	Philadelphia	1:00
		Pittsburgh at Kansas City	1:00
MONDAY, SEPT. 16		San Diego at Oakland	1:00
Oakland at Buffalo	9:00	MONDAY, OCT. 14	
Canada di Bollalo	7.00		
and the same of the same		San Francisco at Detroit	9:00
SUNDAY, SEPT. 22 (2nd We	eek)		
Green Bay at Baltimore HOUSTON AT CLEVELAND	2:00	SUNDAY, OCT. 20 (6th W	eek)
HOUSTON AT CLEVELAND	1:00		
Kansas City at Oakland	1:00	Baltimore at New York Jets	1:00
Miami at Buffalo	1:00	Cincinnati at Oakland	1:00
Minnesota at Detroit	1:00	CLEVELAND AT PITTSBURGH	1:00
Minnesota at Detroit New England at	350	Detroit at Minnesota	1:00
New York Giants	1:00	Kansas City at Miami	4:00
New Orleans at Los Angeles New York Jets at Chicago Pittsburgh at Denver St. Louis at Washington	1:00	New England at Buffalo	1:00
New York Jets at Chicago	1:00	New England at Buffalo New Orleans at Atlanta	1:00
Pittsburgh at Denver	2:00	New York Giants at Washington	
St. Louis at Washington	1:00	at Washington	1:00
oan Diego at Cincinnati	1:00	Philadelphia at Dallas	1:00
San Francisco at Atlanta	1:00	Philadelphia at Dallas St. Louis at Houston	1:00
		San Diego at Denver	
		San Francisco at Los Angeles	2:00
MONDAY, SEPT. 23		van Huncisco di Los Angeles	1:00
Dallas at Philadelphia	9:00	MONDAY, OCT. 21	
SUNDAY, SEPT. 29 (3rd We	ak)	Green Bay at Chicago	8:00
			ಾತತ
Atlanta at New Orleans	1:00	According to the folder	
Baltimore at Philadelphia	1:00	SUNDAY, OCT. 27 (7th W	eek)
Chicago at Minnesota	1:00		15 1
Cincinnati at San Francisco CLEVELAND AT ST. LOUIS	1:00	Baltimore at Miami	1:00
CLEVELAND AT ST. LOUIS	1:00	Chicago at Buffalo	1:00
Detroit vs. Green Bay at Milwaukee		Dallas at New York Giants DENVER AT CLEVELAND	1:00
at Milwaukee	1:00	DENVER AT CLEVELAND	1:00
Kansas City at Houston Los Angeles at New England Miami at San Diego New York Giants at Dallas New York Jets at Buffalo	1:00	Green Bay at Detroit	1:00
Los Angeles at New England	1:00	Green Bay at Detroit Houston at Cincinnati	1:00
Miami at San Diego	1:00	Kansas City at San Diego	1:00
New York Gignts at Dallas	1:00	Los Angeles at	1.00
New York Jets at Buffalo	1:00	New York Jets	1.00
Oakland at Pittsburgh	4:00	New England at Minnesota	1:00
and at thisburgh	1.00	Onkland of Minnesota	1:00
		Oakland at San Francisco	1:00
MONEAU CERT CO		Philadelphia at New Orleans	1:00
MONDAY, SEPT. 30		Washington at St. Louis	1:00
Denver at Washington	9:00		1.8
		MONDAY, OCT. 28	
SUNDAY, OCT. 6 (4th We	ek)	Atlanta at Pittsburgh	9:00
Atlanta at New York Giants	1:00	and the second second	100
Baltimore at New England	1:00		
Buffalo at Green Bay	1:00	SUNDAY, NOV. 3 (8th We	ok)
Denver at Kansas City	3:00	Pourse, Morr o form the	/
Denver at Kansas City		Atlanta at Miami	4:00
Detroit at Los Angeles	1:00		
Minnesota at Dallas	3:00	Cincinnati at Baltimore	2:00
New Orleans at Chicago	1:00	CLEVELAND AT SAN DIEGO	2:00
OAKLAND AT CLEVELAND	1:00	Houston at New York Jets	1:00
Philadelphia at San Diego	1:00	Misson of New York Jets	1:00
Pittsburgh at Houston	1:00	Minnesota at Chicago	1:00
St. Louis at San Francisco	1:00	New Orleans at Detroit	1:00
Washington at Cincinnati	1:00	New York Giants at	0.00
		Kansas City	3:00
L/20/7/20 LIDE		Oakland of Denver	2:00
MONDAY, OCT. 7		Philadelphia at Pittsburgh	1:00
		St. Louis at Dallas	1:00
New York Jets at Miami	9:00	Washington at Green Bay	1:00
and a constraint and character			